# cisco



CISCO SYSTEMS 170 WEST TASMAN DR SAN JOSE, CA, 95134 WWW.CISCO.COM PUBLICATION HISTORY

REV A.9 MAY 27, 2021

## CONTENTS

OVERVIEW	3
DETAILED VIEWS	5
Detailed Chassis Front View	.5
Detailed Chassis Rear Views	
BASE SERVER STANDARD CAPABILITIES and FEATURES 1	11
CONFIGURING the SERVER 1	15
STEP 1 VERIFY SERVER SKU	16
STEP 2 SELECT RISERS	17
STEP 3 SELECT CPU(s)	18
STEP 4 SELECT MEMORY	
Memory Configurations, Features, and Modes	
STEP 5 SELECT DRIVE CONTROLLERS	
AHCI with SATA Interposer	
Cisco 12G SAS RAID Controller	
Cisco 12G SAS HBA	
RAID Volumes and Groups	
STEP 6 SELECT DRIVES	
STEP       7 SELECT OPTION CARD(s)         STEP       8 ORDER OPTIONAL PCIe OPTION CARD ACCESSORIES	
STEP 8 ORDER OPTIONAL PCIE OPTION CARD ACCESSORIES	
STEP 9 ORDER GPO CARDS (OPTIONAL)	
STEP 11 SELECT INPUT POWER CORD(s)	
STEP 12 ORDER TOOL-LESS RAIL KIT AND OPTIONAL REVERSIBLE CABLE MANAGEMENT ARM	
STEP 13 SELECT MANAGEMENT CONFIGURATION (OPTIONAL)	
STEP 14 SELECT SERVER BOOT MODE (OPTIONAL)	
STEP 15 ORDER SECURITY DEVICES (OPTIONAL)	
STEP 16 SELECT LOCKING SECURITY BEZEL (OPTIONAL)	
STEP 17 ORDER M.2 SATA SSDs (OPTIONAL)	
STEP 18 SELECT OPERATING SYSTEM AND VALUE-ADDED SOFTWARE	
STEP 19 SELECT OPERATING SYSTEM MEDIA KIT	61
SUPPLEMENTAL MATERIAL	52
Chassis	62
Risers	65
Serial Port Details	68
KVM Cable	
Memory Support for 3rd Generation Intel® Xeon® Scalable Processors (Ice Lake)	
SPARE PARTS	
UPGRADING or REPLACING CPUs	34
UPGRADING or REPLACING MEMORY	35
TECHNICAL SPECIFICATIONS	
Dimensions and Weight	
Power Specifications	
Environmental Specifications	
Extended Operating Temperature Hardware Configuration Limits	
Compliance Requirements	

## **OVERVIEW**

The UCS C220 M6 SFF server extends the capabilities of Cisco's Unified Computing System portfolio in a 1U form factor with the addition of the 3rd Gen Intel® Xeon® Scalable Processors (Ice Lake), 16 DIMM slots per CPU for 3200-MHz DDR4 DIMMs with DIMM capacity points up to 256 GB. The maximum memory capacity for 2 CPUs is listed here:

- 8 TB (32 x 256 GB DDR4 DIMMs), or
- 12 TB (16 x 256 GB DDR4 DIMMs<sup>1</sup> and 16 x 512 GB Intel® Optane<sup>™</sup> Persistent Memory Modules (PMEMs)).

There are several front drive and rear riser configurations:

Front Drives

- Up to 10 SAS/SATA/NVMe drives (up to 4 of the drives can be NVMe), or
- Up to 10 NVME drives (all drives are NVMe)

#### Rear PCIe Risers

■ One to three half-height PCIe risers, or

NOTE:

• One to two full-height PCIe risers

The server provides an internal slot for one of the following:

- SATA Interposer to control SATA drives from the PCH (AHCI), or
- Cisco 12G RAID controller with cache backup to control SAS/SATA drives, or
- Cisco 12G SAS pass-through HBA to control SAS/SATA drives



PCIe drives are controlled directly from the CPUs

The UCS C220 M6 server has two LOM ports (10Gbase-T LOM) and a single 1 GbE management port. A modular LAN on motherboard (mLOM) module provides up to two 100 GbE ports. A connector on the front of the chassis provides KVM functionality.

The Cisco UCS C220 M6 server can be used standalone, or as part of the Cisco Unified Computing System, which unifies computing, networking, management, virtualization, and storage access into a single integrated architecture, enabling end-to-end server visibility, management, and control in both bare metal and virtualized environments.

See Figure 1 on page 4 for front and rear views of the UCS C220 M6 server.

Notes . . .

<sup>1.256</sup> GB DIMMs will be available in Q4 of 2021

Figure 1 Cisco UCS C220 M6 SFF Rack Server

Front View

	( ( ( ( ( ( ( ( ( ( ( ( ( ( ( ( ( ( (	

Rear View (one half-height riser version)

		-	
			)

Rear View (three half-height riser version)



Rear View (two full-height riser version)

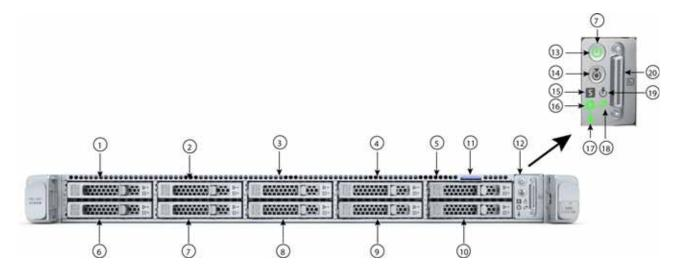


## **DETAILED VIEWS**

## **Detailed Chassis Front View**

*Figure 2* shows the detailed front view of the Cisco UCS C220 M6 SFF Rack Server.

#### Figure 2 Detailed Chassis Front View



1 - 4	<ul> <li>Option 1</li> <li>Drive bays 1 - 4 support SAS/SATA hard drives and solid state drives (SSDs) or NVME PCIe drives.<sup>1, 2, 3</sup></li> <li>Option 2</li> <li>Drive bays 1 - 4 support only NVME PCIe drives</li> </ul>	15	System status LED
5 - 10	<ul> <li>Option 1</li> <li>Drive bays 5 - 10 support SAS/SATA hard drives and solid state drives (SSDs) only</li> <li>Option 2</li> <li>Drive bays 5 - 10 support NVME PCIe drives only.</li> </ul>	16	Fan status LED
11	Asset tag location	17	Temperature status LED
12	Control panel	18	Network link activity LED
13	Power button/power status LED	19	Power supply status LED
14	Unit Identification button/LED	20	KVM connector (used with KVM cable that provides two USB 2.0, one VGA, and one serial connector)

Notes:

- 1. You can mix and match in drive bays 1 4. For example, slots 1 and 2 can hold NVMe drives and slots 3 and 4 can hold SAS/SATA HDDs or SSDs.
- 2. If NVMe drives are selected, you must also select 2 CPUs.
- 3. If using a SATA Interposer board, up to a maximum of 8 SATA-only drives can be configured (slots 1-4 and 6-9 only)

## **Detailed Chassis Rear Views**

*Figure 3* shows the details of the rear panel for the UCS C220 M6 with one rear half-height PCIe riser. *Figure 4* shows the details of the rear panel for the UCS C220 M6 with three rear half-height PCIe risers. *Figure 5* shows the details of the rear panel for the UCS C220 M6 with two rear full-height PCIe risers.

## **One Half-Height Riser**

NOTE: By default, 1-CPU servers come with only one half-height riser 1 installed. 2-CPU servers support all three half-height risers.

Figure 3 Chassis Rear View (one half-height, 3/4 length PCle riser)

1	Riser 1 (CPU1 control)	7	VGA display port (DB15 connector)
	Supports one PCIe slot		
	Slot 1 is half-height, 3/4 length, x16		
2	Riser 2 blanking panel	8	COM port (RJ45 connector)
3	Riser 3 blanking panel	9	1 GbE dedicated Ethernet management port
4	Power supplies (two, redundant as 1+1)	10 - 11	Dual 1/10 GbE Ethernet ports (LAN1, LAN2)
			LAN1 is left connector,
			LAN2 is right connector
5	Modular LAN on motherboard (mLOM)	12	USB 3.0 ports (two)
6	System ID pushbutton/LED	-	

### **Three Half-Height Risers**

NOTE: Only 2-CPU servers support all three half-height risers.

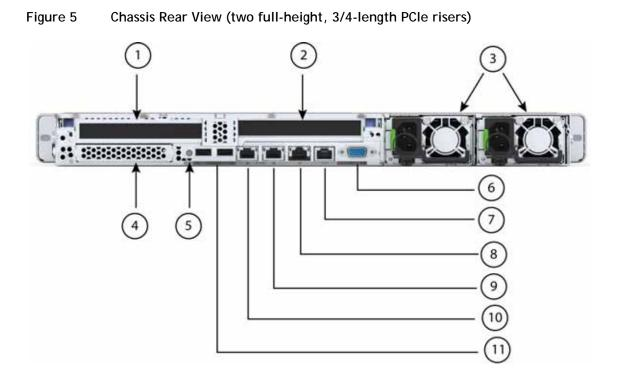
Figure 4 Chassis Rear View (three half-height, 3/4 length PCle risers) Ū, 

1	Riser 1 (CPU1 control) <ul> <li>Supports one PCIe slot (slot 1)</li> <li>Slot 1 is half-height, 3/4 length, x16</li> </ul>	7	VGA display port (DB15 connector)
2	Riser 2 (CPU1 control) <ul> <li>Supports one PCIe slot (slot 2)</li> <li>Slot 2 is half-height, 3/4 length, x16</li> </ul>	8	COM port (RJ45 connector)
3	Riser 3 (CPU2 control) <ul> <li>Supports one PCIe slot (slot 3)</li> <li>Slot 3 is half-height, 3/4 length, x16</li> </ul>	9	1 GbE dedicated Ethernet management port
4	Power supplies (two, redundant as 1+1)	10 - 11	Dual 1/10 GbE Ethernet ports (LAN1, LAN2) LAN1 is left connector, LAN2 is right connector
5	Modular LAN on motherboard (mLOM)	12	USB 3.0 ports (two)
6	System ID pushbutton/LED	-	

## **Two Full-Height Risers**



NOTE: 1-CPU servers support only full-height riser 1 while 2-CPU servers support both full-height risers.



1	Riser 1 (CPU1 control) <ul> <li>Plugs into riser 1 motherboard connector</li> <li>Full-height, 3/4 length, x16</li> </ul>	6	VGA display port (DB15 connector)
2	Riser 2 (CPU2 control) <ul> <li>Plugs into riser 3 motherboard connector</li> <li>Full-height, 3/4 length, x16</li> </ul>	7	COM port (RJ45 connector)
3	Power supplies (two, redundant as 1+1)	8	1 GbE dedicated Ethernet management port
4	Modular LAN on motherboard (mLOM)	9 -10	Dual 1/10 GbE Ethernet ports (LAN1, LAN2) LAN1 is left connector, LAN2 is right connector
5	System ID pushbutton/LED	11	USB 3.0 ports (two)

## **BASE SERVER STANDARD CAPABILITIES and FEATURES**

*Table 1* lists the capabilities and features of the base server. Details about how to configure the server for a particular feature or capability (for example, number of processors, disk drives, or amount of memory) are provided in CONFIGURING the SERVER, page 15.

Capability/Feature	Description
Chassis	One rack unit (1RU) chassis
CPU	One or two 3rd Gen Intel® Xeon® Scalable Processors (Ice Lake) <sup>1</sup>
Chipset	Intel <sup>®</sup> C621 series chipset
Memory	32 slots for registered DIMMs (RDIMMs) or load-reduced DIMMs (LR DIMMs) and support for Intel® Optane™ Persistent Memory Modules (PMEMs)
Multi-bit Error Protection	This server supports multi-bit error protection.
Video	The Cisco Integrated Management Controller (CIMC) provides video using the Matrox G200e video/graphics controller:
	Integrated 2D graphics core with hardware acceleration
	<ul> <li>Embedded DDR memory interface supports up to 512 MB of addressable memory (8 MB is allocated by default to video memory)</li> </ul>
	Supports display resolutions up to 1920 x 1200 16bpp @ 60Hz
	High-speed integrated 24-bit RAMDAC
	Single lane PCI-Express host interface running at Gen 1 speed
Power subsystem	Up to two of the following hot-swappable power supplies:
	■ 1050 W (AC)
	■ 1050 W (DC)
	■ 1600 W (AC)
	■ 2300 W (AC)
	One power supply is mandatory; one more can be added for 1 + 1 redundancy.
Front Panel	A front panel controller provides status indications and control buttons
ACPI	This server supports the advanced configuration and power interface (ACPI) 4.0 standard.
Fans	Eight hot-swappable fans for front-to-rear cooling
Infiniband	The InfiniBand architecture is supported by the PCI slots.

#### Table 1 Capabilities and Features

#### Table 1 Capabilities and Features (continued)

Capability/Feature	Description
Expansion slots	Three half-height riser slots
	Riser 1 (controlled by CPU 1):
	• One x16 PCIe Gen4 Slot, (Cisco VIC), half-height, 3/4 length
	Riser 2 (controlled by CPU 1):
	<ul> <li>One x16 PCIe Gen4 Slot, half-height, 3/4 length</li> </ul>
	Riser 3 (controlled by CPU 2):
	• One x16 PCIe Gen4 Slot, (Cisco VIC), half-height, 3/4 length
	Two full-height riser slots
	Riser 1 (controlled by CPU 1):
	• One x16 PCIe Gen4 Slot, (Cisco VIC), full-height, 3/4 length
	Riser 2 <sup>2</sup> (controlled by CPU 2):
	One x16 PCIe Gen4 Slot, (Cisco VIC), full-height, 3/4 length
Interfaces	Rear panel
	<ul> <li>One 1Gbase-T RJ-45 management port</li> </ul>
	Two 10Gbase-T LOM ports
	One RS-232 serial port (RJ45 connector)
	One DB15 VGA connector
	Two USB 3.0 port connectors
	<ul> <li>One flexible modular LAN on motherboard (mLOM) slot that can accommodate various interface cards</li> </ul>
	■ Front panel
	<ul> <li>One KVM console connector (supplies two USB 2.0 connectors, one VGA DB15 video connector, and one serial port (RS232) RJ45 connector)</li> </ul>

Capability/Feature	Description
Internal storage devices	Drive storage:
	Drives are installed into front-panel drive bays, which provide hot-swappable access for SAS/SATA or NVMe drives. The server is orderable in two different versions:
	■ UCSC-C220-M6S (option 1):
	<ul> <li>Up to 10 SFF SAS/SATA hard drives (HDDs) or SAS/SATA solid state drives (SSDs).</li> </ul>
	<ul> <li>Optionally, up to four SFF NVMe PCIe SSDs. These drives must be placed in front drive bays 1, 2, 3, and 4 only, can be mixed with SAS/SATA drives, and are controlled from CPU 2. The rest of the bays (5 - 10) can be populated with SAS/SATA SSDs or HDDs. Two CPUs are required when choosing NVMe SSDs.</li> </ul>
	<ul> <li>If using a SATA Interposer, up to 8 SATA-only drives can be installed (slots 1-4 and 6-9 only).</li> </ul>
	■ UCSC-C220-M6N (option 2):
	• Up to 10 SFF NVMe PCIe SSDs only. The drives in slots 1, 2, 3, 4, 6, and 7 are connected to CPU 2 and the drives in slots 5, 8, 9, and 10 are connected to CPU1. Two CPUs are required when choosing NVMe SSDs.
	Other storage:
	A mini-storage module connector on the motherboard supports a boot-optimized RAID controller carrier that holds two SATA M.2 SSDs. Mixing different capacity SATA M.2 SSDs is not supported.
Integrated management processor	Baseboard Management Controller (BMC) running Cisco Integrated Management Controller (CIMC) firmware.
	Depending on your CIMC settings, the CIMC can be accessed through the 1GE dedicated management port, the 1GE/10GE LOM ports, or a Cisco virtual interface card (VIC).
	CIMC manages certain components within the server, such as the Cisco 12G SAS HBA.

 Table 1
 Capabilities and Features (continued)

#### Table 1 Capabilities and Features (continued)

Capability/Feature	Description
Storage controllers	The SATA Interposer board, 12G RAID HBA, or 12G SAS HBA. Only one of these at a time can be used.
	SATA Interposer board
	<ul> <li>AHCI support of up to eight SATA-only drives (slots 1-4 and 6-9 only)</li> </ul>
	■ Cisco 12G RAID controller
	RAID support (RAID 0, 1, 5, 6, 10) and RAID0
	<ul> <li>Supports up to 10 internal SAS/SATA drives</li> </ul>
	■ Cisco 12G SAS HBA
	No RAID support
	<ul> <li>JBOD/Pass-through Mode support</li> </ul>
	<ul> <li>Supports up to 10 SAS/SATA internal drives</li> </ul>
	•
Modular LAN on Motherboard (mLOM) slot	The dedicated mLOM slot on the motherboard can flexibly accommodate the following cards:
SIOL	Cisco Virtual Interface Cards
UCSM	UCS Manager (UCSM) 4.2(1) or later runs in the Fabric Interconnect and automatically discovers and provisions some of the server components.
CIMC	Cisco Integrated Management Controller 4.2(1) or later

Notes:

1. If NVMe drives are selected, you must also select 2 CPUs.

2. There are three PCIe riser connectors on the motherboard: they are labeled Riser 1, Riser 2, and Riser 3. If the server is configured with three half-height risers, Riser 1 plugs into Riser 1 connector, Riser 2 plugs into Riser 2 connector, and Riser 3 plugs into Riser 3 connector. If the server is configured with two full-height connectors, Riser 1 plugs into Riser 1 connector and Riser 2 plugs into Riser 3 connector. See Risers, page 65 for more details.

## **CONFIGURING the SERVER**

Follow these steps to configure the Cisco UCS C220 M6 SFF Rack Server:

- STEP 1 VERIFY SERVER SKU, page 16
- STEP 2 SELECT RISERS, page 17
- STEP 3 SELECT CPU(s), page 18
- STEP 4 SELECT MEMORY, page 21
- STEP 5 SELECT DRIVE CONTROLLERS, page 29
- STEP 6 SELECT DRIVES, page 33
- STEP 7 SELECT OPTION CARD(s), page 36
- STEP 8 ORDER OPTIONAL PCIe OPTION CARD ACCESSORIES, page 39
- STEP 9 ORDER GPU CARDS (OPTIONAL), page 43
- STEP 10 ORDER POWER SUPPLY, page 44
- STEP 11 SELECT INPUT POWER CORD(s), page 45
- STEP 12 ORDER TOOL-LESS RAIL KIT AND OPTIONAL REVERSIBLE CABLE MANAGEMENT ARM, page 49
- STEP 13 SELECT MANAGEMENT CONFIGURATION (OPTIONAL), page 50
- STEP 14 SELECT SERVER BOOT MODE (OPTIONAL), page 51
- STEP 15 ORDER SECURITY DEVICES (OPTIONAL), page 52
- STEP 16 SELECT LOCKING SECURITY BEZEL (OPTIONAL), page 53
- STEP 17 ORDER M.2 SATA SSDs (OPTIONAL), page 54
- STEP 18 SELECT OPERATING SYSTEM AND VALUE-ADDED SOFTWARE, page 56
- STEP 19 SELECT OPERATING SYSTEM MEDIA KIT, page 61
- SUPPLEMENTAL MATERIAL, page 62

## STEP 1 VERIFY SERVER SKU

Verify the product ID (PID) of the server as shown in Table 2.

Table 2 PID of the C220 M6 SFF Rack Base Server

Product ID (PID)	Description
UCS-M6-MLB	UCS M6 Rack, Blade, Chassis MLB
	This major line bundle (MLB) consists of the Server Node (UCSC-C245-M6SX6) with software PIDs. Use this PID to begin a new configuration.
UCSC-C220-M6S <sup>1</sup>	Up to 10 SFF front drives with no CPU, memory, HDD, PCIe cards, or power supply. All drives can be SAS/SATA HDDS or SSDs or optionally any of bays 1, 2, 3 and 4 can be NVMe PCIe SSDs and the rest can be SAS/SATA HDDs or SSDs.
UCSC-C220-M6N <sup>1</sup>	Up to 10 SFF front drives (NVMe PCIe SSDs only) with no CPU, memory, HDD, PCIe cards, or power supply

Notes:

1. This product may not be purchased outside of the approved bundles (must be ordered under the MLB)

The Cisco UCS C220 M6 SFF servers do not include power supplies, CPUs, DIMM memory, Intel® Optane<sup>™</sup> Persistent Memory (PMEM), hard disk drives (HDDs), solid-state drives (SSDs), NVMe drives, riser 1, riser 2, riser 3, tool-less rail kit, or option cards.



NOTE: Use the steps on the following pages to configure the server with the components that you want to include.

## **STEP 2** SELECT RISERS

The riser PIDs are listed in *Table 2*. Full-height risers cannot be mixed with half-height risers.

Table 3 PIDs of the Risers and Riser Blanks

Product ID (PID)	Description
Included by default (no PID)	Half-height riser 1 (controlled by CPU1)
	<ul> <li>One x16 PCIe Gen4 riser, standard PCIe, supports Cisco VIC, half-height, 3/4 length</li> </ul>
UCSC-R2R3-C220M6	Kit containing two half-height risers (risers 2 and 3)
	<ul> <li>One x16 PCIe Gen4 riser, standard PCIe, supports Cisco VIC, half-height, 3/4 length</li> </ul>
	One x16 PCIe Gen4 riser, standard PCIe, half-height, 3/4 length
UCSC-GPURKIT-C220	Kit containing a GPU mounting bracket and the following risers (risers 1 and 2):
	<ul> <li>One x16 PCIe Gen4 riser, standard PCIe, supports Cisco VIC, full-height, 3/4 length</li> </ul>
	One x16 PCIe Gen4 riser, standard PCIe, full-height, 3/4 length
UCSC-FBRS-C220M6	Riser 2 and Riser 3 blank panels

- If you do not order any risers, the system defaults to automatically include the one half-height riser shown in the table.
- If you order PID UCSC-R2R3-C220M6, the system includes three half-height risers (riser 1, riser 2, and riser 3).
- If you order PID UCSC-GPURKIT-C220, the system includes two full-height risers (riser 1 and riser 2)

**Approved Configurations** 

- (1) Half-height riser 1 only (controlled from CPU1). This is the default and is automatically included.
- (2) Half-height risers 1, 2, and 3 only. Risers 1 and 2 are controlled from CPU1 and Riser 3 is controlled from CPU2
- (3) Full-height risers 1 and 2 only. Riser 1 is controlled from CPU1 and riser 2 is controlled from CPU2.

## **STEP 3** SELECT CPU(s)

The standard CPU features are:

- 3rd Gen Intel® Xeon® Scalable Processors (Ice Lake)
- Intel<sup>®</sup> C621 series chipset
- Cache size of up to 60 MB
- Up to 40 cores

#### Select CPUs

#### The available CPUs are listed in Table 4

#### Table 4 Available CPUs

Product ID (PID)	Clock Freq (GHz)	Power (W)	Cache Size (MB)	Cores	UPI <sup>1</sup> Links (GT/s)	Highest DDR4 DIMM Clock Support (MHz) <sup>2</sup>
8000 Series Processors						
UCS-CPU-18380	2.3	270	60	40	3 at 11.2	3200
UCS-CPU-18368	2.4	270	57	38	3 at 11.2	3200
UCS-CPU-I8360Y	2.4	250	54	36	3 at 11.2	3200
UCS-CPU-I8358P	2.6	240	48	32	3 at 11.2	3200
UCS-CPU-18358	2.6	250	48	32	3 at 11.2	3200
UCS-CPU-I8352Y	2.2	205	48	32	3 at 11.2	3200
UCS-CPU-I8352V	2.1	195	54	36	3 at 11.2	2933
UCS-CPU-I8352S	2.2	205	48	32	3 at 11.2	3200
UCS-CPU-I8351N <sup>3</sup>	2.4	225	54	36	0	2933
6000 Series Processors		I	11			
UCS-CPU-I6354	3.0	205	39	18	3 at 11.2	3200
UCS-CPU-I6348	2.6	235	42	28	3 at 11.2	3200
UCS-CPU-I6346	3.1	205	36	16	3 at 11.2	3200
UCS-CPU-I6338N	2.2	185	48	32	3 at 11.2	2666
UCS-CPU-I6338	2.0	205	48	32	3 at 11.2	3200
UCS-CPU-I6330N	2.2	165	42	28	3 at 11.2	2666
UCS-CPU-16330	2.0	205	42	28	3 at 11.2	2933
UCS-CPU-I6314U <sup>4</sup>	2.3	205	48	32	0	3200

Notes:

1. UPI = Ultra Path Interconnect.

2. If higher or lower speed DIMMs are selected than what is shown in Table 6 on page 22 for a given CPU speed, the DIMMs will be clocked at the lowest common denominator of CPU clock and DIMM clock.

3. The maximum number of UCS-CPU-I8351N CPUs is one

4. The maximum number of UCS-CPU-I6314U and UCS-CPU-I6312U CPUs is one

Table 5	CPU	Suffixes
---------	-----	----------

CPU Suffix	Description	Features
N	Networking Optimized	Optimized for use in networking applications like L3 forwarding, 5G UPF, OVS DPDK, VPP FIB router, VPP IPsec, web server/NGINX, vEPC, vBNG, and vCMTS. SKUs have higher base frequency with lower TDPs to enable best performance/Watt
Ρ	Cloud Optimized	SKU specifically designed for cloud IaaS environments to deliver higher frequencies at constrained TDPs
V	Cloud Optimized	SKUs specifically designed for cloud environments to deliver high rack density and maximize VM/cores per TCO\$
Т	High T case	SKUs designed for Network Environment-Building System (NEBS) environments
U	1-socket Optimized	Optimized for targeted platforms adequately served by the cores, memory bandwidth and IO capacity available from a single processor
S	Max SGX enclave size	Supports Max SGX enclave size (512GB) to enhance and protect the most sensitive portions of a workload or service
M	Media and Al optimized	Media, AI and HPC Segment Optimized for lower TDP & higher frequencies delivering better perf/w
Y	Speed Select - Performance Profile	Intel® Speed Select Technology provides the ability to set a guaranteed base frequency for a specific number of cores, and assign this performance profile to a specific application/workload to guarantee performance requirements. It also provides the ability to configure settings during runtime and provide additional frequency profile configuration opportunities.



CAUTION: For systems configured with 3rd Gen Intel® Xeon® Scalable Processors (Ice Lake) processors operating above 28° C [82.4° F], a fan fault or executing workloads with extensive use of heavy instructions sets such as Intel<sup>®</sup> Advanced Vector Extensions 512 (Intel<sup>®</sup> AVX-512), may assert thermal and/or performance faults with an associated event recorded in the System Event Log (SEL).

#### **Approved Configurations**

- (1) DIMM only configurations:
  - Select one or two identical CPUs listed in Table 4 on page 18
- (2) DIMM/PMEM Mixed Configurations:
  - You must select two identical CPUs listed in Table 4 on page 18
- (3) For the UCSC-C220-M6S:
  - For 1-CPU systems, the server is shipped by default with riser 1 only
  - For 2-CPU systems, the server is shipped:
    - With half-height risers 1, 2, and 3 by default, or
    - With full-height risers 1 and 2 if you order a non-T4 GPU with more than 75 W power dissipation
- (4) For the UCSC-C220-M6N:
  - You must select two identical CPUs listed in Table 4 on page 18



NOTE: You cannot have two I8351N or two I6314U or two I6312U CPUs in a two-CPU configuration.



NOTE: If you configure a server with one I8351N CPU or one I6314U CPU or one I6312U CPU, you cannot later upgrade to a 2-CPU system with two of these CPUs.

#### Caveats

- The selection of 1 or 2 CPUs depends on the desired server functionality. See the following sections:
  - STEP 4 SELECT MEMORY, page 21
  - STEP 5 SELECT DRIVE CONTROLLERS, page 29
  - STEP 6 SELECT DRIVES, page 33
  - STEP 7 SELECT OPTION CARD(s), page 36

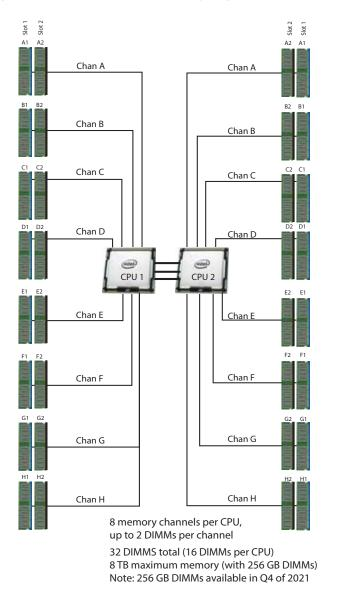
### STEP 4 SELECT MEMORY

The available memory for the C220 M6 SFF is as follows:

- Clock speed: 3200, 2933, or 2666 MHz depending on CPU speed
- Ranks per DIMM: 1, 2, 4, or 8
- Operational voltage: 1.2 V
- Registered ECC DDR4 DIMMS (RDIMMs), Load-reduced DIMMs (LR DIMMs), or Intel® Optane<sup>™</sup> Persistent Memory Modules (PMEMs).

Memory is organized with six memory channels per CPU, with up to two DIMMs per channel, as shown in *Figure 6*.

Figure 6 C220 M6 SFF Memory Organization



#### **DIMMs and Memory Mirroring**

Select the memory configuration and whether or not you want the memory mirroring option. The supported memory DIMMs, DCPMMs, DCPMM Memory Mode, and the mirroring option are listed in *Table 6*.

NOTE: When memory mirroring is enabled, the memory subsystem simultaneously writes identical data to two channels. If a memory read from one of the channels returns incorrect data due to an uncorrectable memory error, the system automatically retrieves the data from the other channel. A transient or soft error in one channel does not affect the mirrored data, and operation continues unless there is a simultaneous error in exactly the same location on a DIMM and its mirrored DIMM. Memory mirroring reduces the amount of memory available to the operating system by 50% because only one of the two populated channels provides data.

#### Table 6 Available DDR4 DIMMs and PMEMs

Product ID (PID)	PID Description	Voltage	Ranks /DIMM			
3200-MHz DIMMs						
UCS-MR-X16G1RW	16 GB RDIMM SRx4 3200 (8Gb)	1.2 V	1			
UCS-MR-X32G2RW	32 GB RDIMM DRx4 3200 (8Gb)	1.2 V	2			
UCS-MR-X64G2RW	64 GB RDIMM DRx4 3200 (16Gb)	1.2 V	2			
UCS-ML-128G4RW	128 GB LRDIMM QRx4 3200 (16Gb) (non-3DS)	1.2 V	4			
UCS-ML-256G8RW <sup>1</sup>	256 GB LRDIMM 8Rx4 3200 (16Gb) (3DS)	1.2 V	8			
Intel <sup>®</sup> Optane <sup>™</sup> Persist	ent Memory (PMEM)					
UCS-MP-128GS-B0	Intel® Optane™ Persistent Memory, 128GB, 3200 MHz					
UCS-MP-256GS-B0	Intel® Optane™ Persistent Memory, 256 GB, 3200 MHz					
UCS-MP-512GS-B0	Intel® Optane™ Persistent Memory, 512 GB, 3200 MHz					
DIMM Blank <sup>2</sup>						
UCS-DIMM-BLK	UCS DIMM Blank					
Intel <sup>®</sup> Optane <sup>™</sup> Persist	Intel® Optane <sup>™</sup> Persistent Memory (PMEM) Operational Modes					
UCS-DCPMM-AD	App Direct Mode					
UCS-DCPMM-MM	Memory Mode					
Memory Mirroring Option						
N01-MMIRROR <sup>3</sup>	Memory mirroring option					

Notes:

- 1. 256 GB LRDIMMs are three-dimensional stacking (3DS) technology and are available in Q4 of CY 2021
- 2. Any empty DIM M slot must be populated with a DIMM blank to maintain proper cooling airflow.
- 3. For more memory configuration details, please refer to and UPGRADING or REPLACING CPUs, page 84.

### Memory Configurations, Features, and Modes

System speed is dependent on the CPU DIMM speed support. Refer to Available CPUs, page 18 for DIMM speeds.

- The server supports the following memory reliability, availability, and serviceability (RAS) BIOS options (only one option can be chosen):
  - Adaptive Double Device Data Correction (ADDDC) (default)
  - Maximum performance
  - Full mirroring
  - Partial mirroring
- For best performance, observe the following:
  - When one DIMM is used, it must be populated in DIMM slot 1 (farthest away from the CPU) of a given channel.
  - When single- or dual-rank DIMMs are populated in two DIMMs per channel (2DPC) configurations, always populate the higher number rank DIMM first (starting from the farthest slot). For a 2DPC example, first populate with dual-rank DIMMs in DIMM slot 1. Then populate single-rank DIMMs in DIMM 2 slot.
- DIMMs for CPU 1 and CPU 2 (when populated) must always be configured identically.
- Cisco memory from previous generation servers (DDR3 and DDR4) is not compatible with the server.
- Memory can be configured in any number of DIMMs as pairs, although for optimal performance, see the following document

Cisco UCS C220/C240/B200 M6 Memory Guide

- For additional information, refer to KVM Cable, page 69.
- For detailed Intel® Optane<sup>™</sup> Persistent Memory (PMEM) configurations, refer to the following document

https://www.cisco.com/content/en/us/td/docs/unified\_computing/ucs/c/hw/c220m6/install/ c220m6.html

#### Approved Configurations

- (1) 1-CPU configuration without memory mirroring:
  - Select from 1 to 16 DIMMs.
    - 1, 2, 4, 6, 8, 12, or 16 DIMMs allowed
    - 3, 5, 7, 9, 10, 11, 13, 14, 15 DIMMs not allowed
    - DIMMs for both CPUs must be configured identically.

The DIMMs will be placed by the factory as shown in the following tables.

#DIMMs	CPU 1 DIMM Placement in Channels (for identically ranked DIMMs)
1	(A1)
2	(A1, E1)
4	(A1, C1); (E1, G1)
6	(A1, C1); (D1, E1); (G1, H1)
8	(A1, C1); (D1, E1); (G1, H1); (B1, F1)
12	(A1, C1); (D1, E1); (G1, H1); (A2, C2); (D2, E2); (G2, H2)
16	(A1, B1); (C1, D1); (E1, F1); (G1, H1); (A2, B2); (C2, D2); (E2, F2); (G2, H2)

- (2) 1-CPU configuration with memory mirroring:
  - Select 2, 4, 8, 12, or 16 DIMMs per CPU (DIMMs for all CPUs must be configured identically). In addition, the memory mirroring option (N01-MMIRROR) as shown in Table 6 on page 22 must be selected.

The DIMMs will be placed by the factory as shown in the following tables.

# DIMMs Per CPU	CPU 1 DIMM Placement in Channels (for identical ranked DIMMs)
2	(A1, E1)
4	(A1, C1); (E1, G1)
8	(A1, C1); (D1, E1); (G1, H1); (B1, F1)
12	(A1, C1); (D1, E1); (G1, H1); (A2, C2); (D2, E2); (G2, H2)
16	(A1, B1); (C1, D1); (E1, F1); (G1, H1); (A2, B2); (C2, D2); (E2, F2); (G2, H2)

■ Select the memory mirroring option (N01-MMIRROR) as shown in Table 6 on page 22.

- (3) 2-CPU configuration without memory mirroring:
  - Select from 1 to 16 DIMMs per CPU.
    - 1, 2, 4, 6, 8, 12, or 16 DIMMs allowed
    - 3, 5, 7, 9, 10, 11, 13, 14, 15 DIMMs not allowed
    - DIMMs for both CPUs must be configured identically.

The DIMMs will be placed by the factory as shown in the following tables.

#DIMMs	CPU 1 DIMM Placement in Channels (for identically ranked DIMMs)	CPU 2 DIMM Placement in Channels (for identically ranked DIMMs)
1	(A1)	(A1)
2	(A1, E1)	(A1, E1)
4	(A1, C1); (E1, G1)	(A1, C1); (E1, G1)
6	(A1, C1); (D1, E1); (G1, H1)	(A1, C1); (D1, E1); (G1, H1)
8	(A1, C1); (D1, E1); (G1, H1); (B1, F1)	(A1, C1); (D1, E1); (G1, H1); (B1, F1)
12	(A1, C1); (D1, E1); (G1, H1); (A2, C2); (D2, E2); (G2, H2)	(A1, C1); (D1, E1); (G1, H1); (A2, C2); (D2, E2); (G2, H2)
16	(A1, B1); (C1, D1); (E1, F1); (G1, H1); (A2, B2); (C2, D2); (E2, F2); (G2, H2)	(A1, B1); (C1, D1); (E1, F1); (G1, H1); (A2, B2); (C2, D2); (E2, F2); (G2, H2)

(4) 2-CPU configuration with memory mirroring:

Select 2, 4, 8, 12, or 16 DIMMs per CPU (DIMMs for all CPUs must be configured identically). In addition, the memory mirroring option (N01-MMIRROR) as shown in Table 6 on page 22 must be selected.

The DIMMs will be placed by the factory as shown in the following tables.

# DIMMs Per CPU	CPU 1 DIMM Placement in Channels (for identical ranked DIMMs)	CPU 2 DIMM Placement in Channels (for identically ranked DIMMs)
2	(A1, E1)	(A1, E1)
4	(A1, C1); (E1, G1)	(A1, C1); (E1, G1)
8	(A1, C1); (D1, E1); (G1, H1); (B1, F1)	(A1, C1); (D1, E1); (G1, H1); (B1, F1)
12	(A1, C1); (D1, E1); (G1, H1); (A2, C2); (D2, E2); (G2, H2)	(A1, C1); (D1, E1); (G1, H1); (A2, C2); (D2, E2); (G2, H2)
16	(A1, B1); (C1, D1); (E1, F1); (G1, H1); (A2, B2); (C2, D2); (E2, F2); (G2, H2)	(A1, B1); (C1, D1); (E1, F1); (G1, H1); (A2, B2); (C2, D2); (E2, F2); (G2, H2)

■ Select the memory mirroring option (N01-MMIRROR) as shown in Table 6 on page 22.



NOTE: System performance is optimized when the DIMM type and quantity are equal for both CPUs, and when all channels are filled equally across the CPUs in the server.

Table 7 3200-MHz DIMM Memory Speeds with Different Intel® Xeon® Ice Lake® Processors

DIMM and CPU Frequencies (MHz)	DPC	LRDIMM (8Rx4)- 256 GB (MHz)	LRDIMM (4Rx4)- 128 GB (MHz)	LRDIMM (4Rx4) - 64 GB (MHz)	RDIMM (2Rx4) - 64 GB (MHz)	RDIMM (2Rx4) - 32 GB (MHz)	RDIMM (1Rx4) - 16 GB (MHz)
		1.2 V	1.2 V	1.2 V	1.2 V	1.2 V	1.2 V
DIMM = 3200	1DPC	3200	3200	3200	3200	3200	3200
CPU = 3200	2DPC	3200	3200	3200	3200	3200	3200
DIMM = 3200	1DPC	2933	2933	2933	2933	2933	2933
CPU = 2933	2DPC	2933	2933	2933	2933	2933	2933
DIMM = 3200	1DPC	2666	2666	2666	2666	2666	2666
CPU = 2666	2DPC	2666	2666	2666	2666	2666	2666

**DIMM Rules** 

- Allowed DIMM count for 1 CPU:
  - Minimum DIMM count = 1; Maximum DIMM count = 16
  - 1, 2, 4, 6, 8, 12, or 16 DIMMs allowed
  - 3, 5, 7. 9, 10, 11, 13, 14, or 15 DIMMs not allowed.
- Allowed DIMM count for 2 CPUs
  - Minimum DIMM count = 2; Maximum DIMM count = 32
  - 2, 4, 8, 12, 16, 24, or 32 DIMMs allowed
  - 6, 10, 14, 18, 20, 22, 26, 28, or 30 DIMMs not allowed.
- DIMM Mixing:
  - LRDIMMs cannot be mixed with RDIMMs.
  - RDIMMs can be mixed with RDIMMs, and LRDIMMs can be mixed with LRDIMMs, but mixing of non-3DS and 3DS LRDIMMs is not allowed in the same channel, across different channels, or across different sockets.



NOTE: The 128 GB LRDIMM is non-3DS and the 256GB LRDIMM is 3DS so these two LRDIMMs cannot be mixed.

Allowed mixing has be in pairs of similar quantities (for example, 8x32GB and 8x64GB, 8x16GB and 8x64GB, 8x32GB and 8x64GB, or 8x16GB and 8x32GB). Mixing of 10x32GB and 6x64GB, for example, is not allowed.



NOTE: DIMM mixing is not allowed when PMEMs are installed; in these cases, all DIMMs must be the same type and size.

See *Table 8* for Intel® Optane<sup>™</sup> Persistent Memory modes. See *Table 8* for allowed DIMM/PMEM mixed

Table 8	Intel <sup>®</sup> Optane <sup>™</sup>	Persistent Memory Modes
---------	--	-------------------------

Intel <sup>®</sup> Optane <sup>®</sup> DC Persistent Memory Modes			
App Direct Mode:	PMEM operates as a solid-state disk storage device. Data is saved and is non-volatile. Both PMEM and DIMM capacities count towards the CPU capacity limit		
Memory Mode:	PMEM operates as a 100% memory module. Data is volatile and DRAM acts as a cache for PMEMs. Only the PMEM capacity counts towards the CPU capacity limit). This is the factory default mode.		

configurations.

#### Table 9 Intel<sup>®</sup> Whitley<sup>®</sup> Xeon<sup>®</sup> Processor Allowable Mixed DIMM/PMEM<sup>1</sup> Physical Configuration

DIMM + PMEM Count	CPU 1 or CPU 2															
	ICX: IMC2			ICX: IMC3				ICX: IMC1				ICX: IMCO				
	Chan 0 (F)		(F) Chan 1 (E)		Chan 0 (H Chan 1 (C		1 (G)	Chan 0 (C) Chan 1 (D)		Chan 0 (A)		Chan 1 (B)				
	Slot 1	Slot 2	Slot 1	Slot 2	Slot 1	Slot 2	Slot 1	Slot 2	Slot 2	Slot 1	Slot 2	Slot 1	Slot 2	Slot 1	Slot 2	Slot 1
4 + 4 <sup>2</sup>	PMEM		DIMM		PMEM		DIMM			DIMM		PMEM		DIMM		PMEM
8 + 1 <sup>3</sup>	DIMM		DIMM		DIMM		DIMM			DIMM		DIMM	PMEM	DIMM		DIMM
8 + 4 <sup>4</sup>	DIMM		DIMM	PMEM	DIMM		DIMM	PMEM	PMEM	DIMM		DIMM	PMEM	DIMM		DIMM
8 + 8 <sup>5</sup>	DIMM	PMEM	DIMM	PMEM	DIMM	PMEM	DIMM	PMEM	PMEM	DIMM	PMEM	DIMM	PMEM	DIMM	PMEM	DIMM
NOTE: AD = App Direct Mode, MM = Memory Mode																

Notes:

1. All systems must be fully populated with two CPUs when using PMEMs at this time.

2. AD, MM

3. AD

4. AD, MM

5. AD, MM

For detailed Intel PMEM configurations, refer to the following documents:

https://www.cisco.com/content/en/us/td/docs/unified\_computing/ucs/c/hw/c220m6/install/ c220m6.html

Cisco UCS C220/C240/B200 M6 Memory Guide

## STEP 5 SELECT DRIVE CONTROLLERS

The following list summarizes how drives are controlled on the server:

- Servers with SATA drives (only) are controlled by an Intel C621 PCH through the SATA Interposer (AHCI), or
- SAS/SATA drives are controlled through a Cisco 12G RAID Controller, or
- SAS/SATA drives are controlled through a Cisco 12G SAS pass-through HBA
- PCIe drives are controlled directly from the CPUs

## **AHCI with SATA Interposer**

The default configuration is Advanced Host Control Interface (AHCI), which supports SATA-only drives. A maximum of 8 SATA drives are supported with AHCI and this configuration requires a SATA interposer board, which plugs directly into the drive backplane. The SATA Interposer supports drives in slots 1-4 and 6-9.



NOTE: AHCI is limited to Windows and Linux operating systems only. There is no VMware support for AHCI.

## Cisco 12G SAS RAID Controller

This RAID controller supports up to 10 SAS or SATA drives operating at 3 Gbs, 6 Gbs, and 12 Gbs. It includes a SuperCap and a 4 GB flash-back write cache (FBWC) and supports RAID 0, 1, 5, 6, 10, 50, 60, JBOD mode, and SRAID0. The RAID controller plugs directly into a dedicated slot.



NOTE: 64 RAID groups (virtual drives) are supported with this RAID controller.i

## Cisco 12G SAS HBA

This HBA supports up to 10 SAS or SATA drives operating at 3 Gbs, 6 Gbs, and 12 Gbs. It supports JBOD or pass-through mode (not RAID) and plugs directly into a dedicated slot.

## **RAID Volumes and Groups**

When creating each RAID volume, follow these guidelines:

- Use the same capacity for each drive in each RAID volume
- For the Cisco 12G SAS RAID controller, use either all SAS HDDs, or all SAS SSDs, or all SATA SSDs in each RAID volume

#### Select RAID Controller Options

If you do not want the default AHCI 8 SATA-only drive setup (8 internal drives in drive bays 1-4 and 6-9 and 2 SATA M.2 drives), select one of the following:

- One Cisco 12G RAID controller (see *Table 10*), or
- One Cisco 12G SAS HBA (see *Table 10*)



**NOTE:** The default solution is AHCI, which **supports a limited number of drives**, **operating systems**, and **virtualized environments**. For a more comprehensive solution, choose a controller from *Table 10*.

Table 10 Hardware Controller Options

Product ID (PID)	PID Description					
Controllers for Internal	Drives					
Note that if the followir factory-installed in a de	ng Cisco 12G SAS RAID controller or Cisco 12G SAS HBA is selected, it is edicated slot.					
UCSC-RAID-220M6	Cisco 12G SAS RAID controller with SuperCap and 4 GB FBWC					
	Supports up to 10 internal SAS HDDs and SAS/SATA SSDs.					
	Supports RAID 0, 1, 5, 6, 10, 50, 60, and JBOD mode. Supports mixed RAID and JBOD mode.					
	For all self-encrypting drives (SED), standalone Management (CIMC/UCSM) is supported for configuring and managing local keys. For now, SED drives are managed with local key management only. Third-party key management will be supported (KMIP compliant).					
UCSC-SAS-220M6	Cisco 12G SAS HBA					
	No RAID support					
	Supports up to 10 internal SAS HDDs and SAS/SATA SSDs					
	<ul> <li>Supports JBOD or pass-through mode</li> </ul>					
SATA Interposer						
UCSC-SATAIN-220M6	SATA Interposer (for control of up to 8 SATA-only drives using AHCI)					
Supercap						
UCS-SCAP-M6	M6 Supercap for write cache backup					
RAID Configuration Opti	ons (not available for Cisco 12G SAS HBA or AHCI)					
R2XX-SRAID0	Enable single disk RAID 0 Setting.					
R2XX-RAID0	Factory preconfigured RAID striping option					
	Enable RAID 0 Setting. Requires two or more hard drive.s					
R2XX-RAID1	Factory preconfigured RAID mirroring option					
	Enable RAID 1 Setting. Requires two or more drives with the same size, speed, capacity.					
R2XX-RAID5	Factory preconfigured RAID option Enable RAID 5 Setting. Requires a minimum of three drives of the same size, speed, capacity.					
R2XX-RAID6	Factory preconfigured RAID option Enable RAID 6 Setting. Requires a minimum of four drives of the same size, speed, capacity.					
R2XX-RAID10	Factory preconfigured RAID option Enable RAID 10 Setting. Requires a even number of drives (minimum of four drives) of the same size, speed, capacity.					

#### Approved Configurations

- AHCI supports up to 8 internal SATA HDDs (slots 1-4 and 5-9 only) with no RAID support.
- The Cisco 12G RAID SAS controller supports up to 10 internal SAS/SATA SSDs or HDDs with up to RAID 0, 1, 10, 5, 6, 50, 60 and JBOD mode support.
- The Cisco 12G SAS HBA supports up to 10 internal drives with JBOD support.

## **STEP 6** SELECT DRIVES

The standard disk drive features are:

- 2.5-inch small form factor
- Hot-pluggable
- Drives come mounted in sleds

#### Select Drives

The available drives are listed in *Table 11*.

Table 11 Available Hot-Pluggable Sled-Mounted DrivesUCSC-C220-M6S (10-drive system) and UCSC-C220-M6N (10-drive NVMe only system)

Product ID (PID)	PID Description	Drive Type	Capacity
HDDs			
HDDs (15K RPM)			
UCS-HD900G15K12N	900 GB 12G SAS 15K RPM SFF HDD	SAS	900 GB
UCS-HD300G15K12N	300 GB 12G SAS 15K RPM SFF HDD	SAS	300 GB
UCS-HD600G15K12N	600 GB 12G SAS 15K RPM SFF HDD	SAS	600 GB
HDDs (10K RPM)			1
UCS-HD300G10K12N	300 GB 12G SAS 10K RPM SFF HDD	SAS	300 GB
UCS-HD600G10K12N	600 GB 12G SAS 10K RPM SFF HDD	SAS	600 GB
UCS-HD12TB10K12N	1.2 TB 12G SAS 10K RPM SFF HDD	SAS	1.2 TB
UCS-HD18TB10K4KN <sup>1</sup>	1.8 TB 12G SAS 10K RPM SFF HDD (4K)	SAS	1.8 TB
UCS-HD24TB10K4KN <sup>1</sup>	2.4 TB 12G SAS 10K RPM SFF HDD (4K)	SAS	2.4 TB
Enterprise Performance	e SAS/SATA SSDs (High endurance, supports up to 10X or 3X DWPD (driv	e writes p	per day)) <sup>2</sup>
UCS-SD19T63X-EP	1.9 TB 2.5in Enterprise performance 6GSATA SSD(3X endurance)	SATA	1.9 TB
UCS-SD960G63X-EP	960 GB 2.5in Enterprise performance 6GSATA SSD(3X endurance)	SATA	960 GB
UCS-SD480G63X-EP	480 GB 2.5in Enterprise Performance 6GSATA SSD(3X endurance)	SATA	480 GB
UCS-SD19TM3X-EP	1.9 B 2.5in Enterprise performance 6GSATA SSD(3X endurance)	SATA	1.9 TB
UCS-SD480GM3X-EP	480 GB 2.5in Enterprise Performance 6GSATA SSD(3X endurance)	SATA	480 GB
UCS-SD960GM3X-EP	960 GB 2.5in Enterprise performance 6GSATA SSD(3X endurance)	SATA	960 GB
UCS-SD800GK3X-EP	800 GB 2.5in Enterprise Performance 12G SAS SSD(3X endurance)	SAS	800 GB
UCS-SD16TK3X-EP	1.6 TB 2.5in Enterprise Performance 12G SAS SSD(3X endurance)	SAS	1.6 TB
UCS-SD32TK3X-EP	3.2 TB 2.5in Enterprise Performance 12G SAS SSD(3X endurance)	SAS	3.2 TB
Enterprise Value SAS/	SATA SSDs (Low endurance, supports up to 1X DWPD (drive writes p	per day))	3
UCS-SD38T6I1X-EV	3.8 TB 2.5 inch Enterprise Value 6G SATA SSD	SATA	3.8 TB
UCS-SD960G6I1X-EV	960 GB 2.5 inch Enterprise Value 6G SATA SSD	SATA	960 GB
UCS-SD480G6I1X-EV	480 GB 2.5 inch Enterprise Value 6G SATA SSD	SATA	480 GB
UCS-SD960G61X-EV	960 GB 2.5 inch Enterprise Value 6G SATA SSD	SATA	960 GB
UCS-SD19T61X-EV	1.9 TB 2.5 inch Enterprise Value 6G SATA SSD	SATA	1.9 TB

Table 11 Available Hot-Pluggable Sled-Mounted Drives (continued)UCSC-C220-M6S (10-drive system) and UCSC-C220-M6N (10-drive NVMe only system)

Product ID (PID)	PID Description	Drive Type	Capacity
UCS-SD38T61X-EV	3.8 TB 2.5 inch Enterprise Value 6G SATA SSD	SATA	3.8 TB
UCS-SD120GM1X-EV	120 GB 2.5 inch Enterprise Value 6G SATA SSD	SATA	120 GB
UCS-SD240GM1X-EV	240 GB 2.5 inch Enterprise Value 6G SATA SSD	SATA	240 GB
UCS-SD480GM1X-EV	480 GB 2.5 inch Enterprise Value 6G SATA SSD	SATA	480 GB
UCS-SD960GM1X-EV	960 GB 2.5 inch Enterprise Value 6G SATA SSD	SATA	960 GB
UCS-SD16TM1X-EV	1.6 TB 2.5 inch Enterprise Value 6G SATA SSD	SATA	1.6 TB
UCS-SD19TM1X-EV	1.9 TB 2.5 inch Enterprise Value 6G SATA SSD	SATA	1.9 TB
UCS-SD38TM1X-EV	3.8 TB 2.5 inch Enterprise Value 6G SATA SSD	SATA	3.8 TB
UCS-SD76TM1X-EV	7.6T B 2.5 inch Enterprise Value 6G SATA SSD	SATA	7.6 TB
UCS-SD960GK1X-EV	960 GB 2.5 inch Enterprise Value 12G SAS SSD	SAS	960 GB
UCS-SD19TK1X-EV	1.9 TB 2.5 inch Enterprise Value 12G SAS SSD	SAS	1.9 TB
UCS-SD38TK1X-EV	3.8 TB 2.5 inch Enterprise Value 12G SAS SSD	SAS	3.8 TB
UCS-SD76TK1X-EV	7.6 TB 2.5 inch Enterprise Value 12G SAS SSD	SAS	7.6 TB
UCS-SD15TK1X-EV	15.3 TB 2.5 inch Enterprise Value 12G SAS SSD	SAS	15.3 TB
UCS-SD76T61X-EV	7.6 TB 2.5 inch Enterprise Value 6G SATA SSD	SATA	7.6 TB
Self-Encrypted Drives	(SED)		
UCS-HD18T10NK9	1.8TB 12G SAS 10K RPM SFF HDD (4K format, SED)	SED	1.8 TB
UCS-HD12T10NK9	1.2 TB 12G SAS 10K RPM SFF HDD (SED)	SED	1.2 TB
UCS-HD600G15NK9	600GB 12G SAS 15K RPM SFF HDD (SED)	SED	600 GB
UCS-SD960GBM2NK9	960GB Enterprise value SATA SSD (1X, SED)	SED	960 GB
UCS-SD38TBEM2NK9	3.8TB Enterprise value SATA SSD (1X, SED)	SED	3.8 TB
UCS-SD76TBEM2NK9	7.6TB Enterprise value SATA SSD (1X, SED)	SED	7.6 TB
PCIe/NVMe SFF (2.5-ir			
UCSC-NVMEXPB-1375	375GB 2.5in Intel® Optane™ NVMe Extreme Performance SSD	NVMe	375 GB
UCSC-NVMEXP-1750	750GB 2.5in Intel® Optane™ NVMe Extreme Perf.	NVMe	750 GB
UCS-NVMEI4-I1920	1.9TB 2.5in U.2 Intel P5500 NVMe High Perf Medium Endurance	NVMe	1.9 TB
UCS-NVMEI4-I3840	3.8TB 2.5in U.2 Intel P5500 NVMe High Perf Medium Endurance	NVMe	3.8 TB
UCS-NVMEI4-I7680	7.6TB 2.5in U.2 Intel P5500 NVMe High Perf Medium Endurance	NVMe	7.6 TB
UCS-NVMEI4-I1600	1.6TB 2.5in U.2 Intel P5600 NVMe High Perf Medium Endurance	NVMe	1.6 TB
UCS-NVMEI4-I3200	3.2TB 2.5in U.2 Intel P5600 NVMe High Perf Medium Endurance	NVMe	3.2 TB
UCS-NVMEI4-I6400	6.4TB 2.5in U.2 Intel P5600 NVMe High Perf Medium Endurance	NVMe	6.4 TB
UCSC-NVME2H-I1000	Cisco 2.5" U.2 1.0 TB Intel P4510 NVMe High Perf. Value Endurance	NVMe	1 TB
UCSC-NVME2H-I4000	Cisco 2.5" U.2 4.0TB Intel P4510 NVMe High Perf. Value Endurance	NVMe	4.0 TB
UCSC-NVMEHW-18000	8TB 2.5" U.2 Intel P4510 NVMe High Perf. Value Endurance	NVMe	8.0 TB
have varying maximum u	tate drives from a number of vendors. All solid state drives are subject to phys isage limitation specifications set by the manufacturer. Cisco will not replace a maximum usage specifications set by Cisco or the manufacturer, as determine	ny solid s	tate drives

Notes:

- 1. Operating Systems that support 4k sector size drives are as follows:
- CentOS 7.9/8.2/8.3 (and later)
- Windows Server 2016/2019 (and later)
- Red Hat Enterprise Linux 7.9/8.2 (and later)
- SUSE Linux Enterprise Server 15.2 (and later)
- ESXi 6.7 U3/7.0 U2 (and later)
- See this link for operating system guidance: https://ucshcltool.cloudapps.cisco.com/public/
- UEFI Mode must be used when booting from 4K sector size drives (legacy mode is not supported).
- Ensure that 4K sector size and 512 byte sector size drives are not mixed in the same RAID volume.
- 2. Targeted for write centric IO applications. Supports endurance of 10 or 3 DWPD (drive writes per day). Target applications are caching, online transaction processing (OLTP), data warehousing, and virtual desktop infrastructure (VDI).
- 3. Targeted for read centric IO applications. Supports endurance of 1 DWPD (drive write per day). Target applications are boot, streaming media, and collaboration.



NOTE: When configuring front facing drives with NVMe drives, you must order an NVMe cable (PID = CBL-FNVME-220M6) along with the drives.

#### Caveats

- With the UCSC-C220-M6S, you can choose only SATA HDDs when using AHCI with a SATA Interposer. The drives must be installed in slots 1-4 and 6-9 only.
- SFF NVMe drives are connected directly to CPU2 and not managed by any drive controller.
- You can mix HDDs and SSDs as long as you keep all HDDs in their own RAID volume and all SSDs in their own RAID volume.
- You can mix SAS HDDs and SAS/SATA SSDs when using the Cisco 12G RAID controller or Cisco 12G SAS controller.
- If you order any NVMe SFF drives, you must also order two CPUs.
- SFF NVMe drives are bootable in UEFI mode only.
- SED drives can be mixed with the non-SED drives in Table 11 on page 33.

## **STEP 7** SELECT OPTION CARD(s)

The standard PCIe card offerings are:

- Modular LAN on Motherboard (mLOM)
- Virtual Interface Cards (VICs)
- Network Interface Cards (NICs)
- Host Bus Adapters (HBAs)

#### Select Option Cards

The available option cards are listed in Table 12.

#### Table 12 Available PCIe Option Cards

Product ID (PID)	PID Description	Location	Card Size <sup>1</sup>
Modular LAN on Mothe	rboard (mLOM)		
UCSC-M-V25-04	Cisco UCS VIC 1467 quad port 25G SFP28 mLOM	mLOM	HHHL, SS
UCSC-M-V100-04	Cisco UCS VIC 1477 dual port 100G QSFP28 mLOM	mLOM	HHHL, SS
Virtual Interface Card	(VICs)	•	
UCSC-PCIE-C100-04	Cisco UCS VIC 1495 Dual Port 100G QSFP28 CNA PCIe	Riser 1, 2, or 3	HHHL, SS
UCSC-PCIE-C25Q-04	Cisco UCS VIC 1455 quad port 25G SFP28 PCIe (Brentwood, 10/25G)	Riser 1, 2, or 3	HHHL, SS
Network Interface Car	ds (NICs)	•	
1 Gb NICs			
UCSC-PCIE-IRJ45	Intel i350 quad-port 1G copper PCIe	Riser 1, 2, or 3	HHHL, SS
10 Gb NICs		•	
UCSC-PCIE-ID10GF	Intel X710-DA2 Dual Port 10Gb SFP+ NIC	Riser 1, 2, or 3	HHHL, SS
UCSC-PCIE-IQ10GF	Intel X710 quad-port 10G SFP+ NIC	Riser 1, 2, or 3	HHHL, SS
UCSC-P-ID10GC	Cisco-Intel X710T2LG 2x10 GbE RJ45 PCIe NIC	Riser 1, 2, or 3	HHHL, SS
25 Gb NICs		l	
UCSC-P-I8D25GF	Cisco-Intel E810XXVDA2 2x25/10 GbE SFP28 PCIe NIC	Riser 1, 2, or 3	HHHL, SS
UCSC-P-M5D25GF	Mellanox MCX512A-ACAT dual port 10/25G SFP28 NIC	Riser 1, 2, or 3	HHHL, SS
UCSC-P-I8Q25GF	Cisco-Intel E810XXVDA4L 4x25/10 GbE SFP28 PCIe NIC	Riser 1, 2, or 3	HHHL, SS
100 Gb NICs		•	
UCSC-P-M5D100GF	Mellanox CX-5 MCX516A-CDAT 2x100GbE QSFP PCIe NIC	Riser 1, 2, or 3	HHHL, SS
UCSC-P-M6CD100GF	Cisco-MLNX MCX623106AC-CDAT 2x100GbE QSFP56 PCIe NIC (with Crypto)	Riser 1, 2, or 3	HHHL, SS
UCSC-P-M6DD100GF	Cisco-MLNX MCX623106AN-CDAT GbE 2x100G QSFP56 PCIe NIC	Riser 1, 2, or 3	HHHL, SS
UCSC-P-I8D100GF	Cisco-Intel E810CQDA2 2x100 GbE QSFP28 PCIe NIC	Riser 1, 2, or 3	HHHL, SS
SmartNICs <sup>2</sup>		•	

Product ID (PID)	PID Description	Location	Card Size <sup>1</sup>
NXN-K3P-2X	Nexus X25 2-port SFP28 SmartNIC, KU3P FPGA	Riser 1, 2, or 3	HHHL, SS
NXN-V5P-8X-9GB	Nexus 2-port QSFP28 SmartNIC+, VU5P FPGA, 9GB DDR	Riser 1, 2, or 3	HHHL, SS
NXN-V9P-16X-9GB	Nexus 2-port QSFP-DD SmartNIC+, VU9P FPGA, 9GB DDR	Riser 1, 2, or 3	HHHL, SS
NXN-K35-8X	Nexus X40 2-port QSFP+ SmartNIC, KU035 FPGA	Riser 1, 2, or 3	HHHL, SS
NXN-K35-2X	Nexus X10 2-port SFP+ SmartNIC, KU035 FPGA	Riser 1, 2, or 3	HHHL, SS
NXN-K3P-2X-4GB	Nexus X25 2-port SFP28 SmartNIC, KU3P FPGA, 4GB DDR	Riser 1, 2, or 3	HHHL, SS
NXN-GM	Nexus PTP Grand Master NIC	Riser 1, 2, or 3	HHHL, SS
NXN-HPT	Nexus High-Precision Timestamping NIC	Riser 1, 2, or 3	HHHL, SS
Host Bus Adapters (HB	As)		•
UCSC-P-Q6D32GF	Cisco-QLogic QLE2772 2x32GFC Gen 6 Enhanced PCIe HBA	Riser 1, 2, or 3	HHHL, SS
UCSC-P-B7D32GF	Cisco-Emulex LPe35002-M2-2x32GFC Gen 7 PCIe HBA	Riser 1, 2, or 3	HHHL, SS
UCSC-PCIE-QD16GF	Qlogic QLE2692 dual-port 16G FC HBA	Riser 1, 2, or 3	HHHL, SS
UCSC-PCIE-BD16GF	Emulex LPe31002 dual port 16G FC HBA	Riser 1, 2, or 3	HHHL, SS

#### Table 12 Available PCIe Option Cards (continued)

Notes:

1. HHHL = half-height, half-length; SS = single-slot; DS = double-slot

2. See Table 17 on page 42 for compatible SmartNIC power cables.

#### **Approved Configurations**

#### (1) 1-CPU Systems

■ You can select up to one of the PCIe option cards listed in *Table 12* to be installed in Riser 1. Riser 1 is controlled by CPU 1. Risers 2 and 3 are not installed in a 1-CPU system.

#### (2) 2-CPU Systems

■ You can select up to two of the PCIe option cards listed in *Table 12* for a two-riser system (Riser 1 and Riser 2 installed) and up to three of the PCIe option cards for a three-riser system (Riser 1, Riser 2, and Riser 3 installed). Risers 1 and 2 are controlled by CPU 1 and riser 3 is controlled by CPU 2.

#### Caveats

- For 1-CPU systems:
  - Only Riser 1 is supported
  - Only a single plug-in PCIe VIC card is supported and must be installed in Riser 1. However, in addition to the one PCIe VIC card, you can also choose to install an mLOM VIC card in the mLOM slot at the rear of the chassis.
- For 2-CPU systems:
  - All risers (Risers 1, 2, and 3) are supported

- Two plug-in PCIe VIC cards can be installed in 2-CPU systems, using risers 1 and 2. In addition, you can order an mLOM VIC card, which is installed in the mLOM slot at the rear of the chassis and thus have three VIC cards in operation at the same time. See Table 12 on page 36 for the selection of plug-in and mLOM VIC cards. See also Table 1 on page 11.
- To help ensure that your operating system is compatible with the card you have selected, or to see additional cards that have been qualified to work with the UCS C220 M6 server, but are not sold on the Cisco pricelist, check the Hardware Compatibility List at this URL: http://www.cisco.com/en/US/products/ps10477/prod\_technical\_reference\_list.html

### **STEP 8** ORDER OPTIONAL PCIe OPTION CARD ACCESSORIES

- For list of supported optics and cables for VIC 1385, VIC 1387, VIC 1440, VIC 1455, VIC 1457, VIC 1495 and VIC 1497, refer to the VIC 1300 and VIC 1400 series data sheets at the following links:
  - https://www.cisco.com/c/en/us/products/servers-unified-computing/ucs-b-series-bl ade-servers/datasheet-listing.html
  - https://www.cisco.com/c/en/us/products/interfaces-modules/ucs-virtual-interface-c ard-1385/index.html
  - https://www.cisco.com/c/en/us/products/interfaces-modules/ucs-virtual-interface-c ard-1387/index.html 1387
  - https://www.cisco.com/c/en/us/products/collateral/interfaces-modules/unified-co mputing-system-adapters/datasheet-c78-741130.html

Select

- NIC Interoperability with Cisco Cables/Optics (Table 13 on page 39 through Table 15 on page 41).
- NIC Interoperability with Intel Cables/Optics (Table 16 on page 42).
- SmartNIC Interoperability with Cisco Cables/Optics (Table 17 on page 42)

Table 13	10C NIC Interonorabilit	y with Cisco Cables/Optics
lable 13	TUG NIC IIItel Operabilit	y with cisco capies/optics

Cisco Product ID (PID)	UCSC- PCIE-ID10GF	UCSC- PCIE-IQ10GF	UCSC- P-ID10GC
Cisco Direct Attach Cables	(DAC)		
SFP-H10GB-CU1M	1	1	
SFP-H10GB-CU3M	1	1	
SFP-H10GB-CU5M	1	1	
SFP-H10GB-ACU7M	1	1	
SFP-H10GB-ACU10M	1	1	
SFP-10G-AOC1M	1	1	
SFP-10G-AOC2M	1	1	
SFP-10G-AOC3M	1	1	
SFP-10G-AOC5M	1	1	
SFP-10G-AOC7M	1	1	
SFP-10G-AOC10M	1	1	
UTP/RJ45			<i>✓</i>

Cisco Product ID (PID)	UCSC- PCIE-ID10GF	UCSC- PCIE-IQ10GF	UCSC- P-ID10GC
Cisco Optical Transceivers		•	
SFP-10G-SR	1	1	
SFP-10G-SR-S	$\checkmark$	1	
SFP-10G-LR	$\checkmark$	1	
SFP-10G-LR-S	1	1	

### Table 13 10G NIC Interoperability with Cisco Cables/Optics (continued)

### Table 14 25G NIC Interoperability with Cisco Cables/Optics

Cisco Product ID (PID)	UCSC-P-M5D25GF	UCSC-P-I8Q25GF	UCSC-P-I8D25GF
Cisco Direct Attach Cable	es (DAC)		
SFP-H10GB-CU1M	✓	✓	1
SFP-H10GB-CU3M	✓	✓	1
SFP-H10GB-CU4M	✓		
SFP-H10GB-CU5M	✓	1	1
SFP-H10GB-ACU7M	✓		
SFP-H10GB-ACU10M	✓		
SFP-10G-AOC7M		✓	✓
SFP-10G-AOC10M	✓		
SFP-H25G-AOC10M	✓	✓	✓
SFP-25G-AOC5M	✓		
SFP-25G-AOC7M	✓		
QSFP-4SFP25G-CU2M		1	✓
SFP-H25G-CU1M	✓	√	✓
SFP-H25G-CU2M	✓	√	✓
SFP-H25G-CU2.5M	✓		
SFP-H25G-CU3M	✓	1	1
SFP-H25G-CU4M	✓		
SFP-H25G-CU5M	✓	✓	✓
Cisco Optical Transceive	rs		
SFP-10G-SR	✓	√	✓
SFP-10G-SR-S		1	✓
SFP-10G-LR	✓	1	✓
SFP-25G-SR-S	✓ ✓	✓	✓
SFP-10/25G-LR-S	✓ ✓	<i>J</i>	1
SFP-10/25G-CSR-S		1	✓

Cisco Product ID (PID)	UCSC-P-M5D100GF	UCSC-P-I8D100GF	UCSC-P-M6CD100GF	UCSC-P-M6DD100GF
Cisco Direct Attach Cables (DAC)				
QSFP-100G-AOC5M	1		1	1
QSFP-100G-AOC7M	1	1	1	1
QSFP-100G-AOC10M	1	1	1	1
QSFP-4SFP25G-CU2M		1		
QSFP-100G-CU3M	1		1	1
QSFP-100G-CU5M	1	1	1	1
Cisco Optical Transcei	vers			
QSFP-100G-LR4-S	1		1	1
QSFP-100G-SR4-S	1	1	1	✓
QSFP-40/100-SRBD	1	1	1	1
QSFP-100G-DR-S			1	1

Table 1E	1000 NIC Intoro	norobility with	Cisco Cables/Optics
		perability with	CISCO CADIES/OPTICS

Intel Product ID (PID)	UCSC-PCIE-ID10GF	UCSC-PCIE-IQ10GF
Intel Direct Attach Cables (DA	Cs)	
XDACBL1M	✓	✓
XDACBL3M	✓	✓
XDACBL5M	<ul> <li>Image: A set of the set of the</li></ul>	✓
Intel Optical Transceivers		
E10GSFPSR	✓	<ul> <li>Image: A start of the start of</li></ul>
E10GSFPLR	✓	✓

#### Table 16 NIC Interoperability with Intel Cables/Optics

#### Table 17 SmartNIC Interoperability with Cisco Cables/Optics

Cisco SmartNIC Product ID (PID)	SmartNIC Cables		
	NXN-V5P-PWR-220	NXN-V9P-PWR-220	
NXN-V5P-8X-9GB	1		
NXN-V9P-16X-9GB		✓	

The information in the preceding tables was compiled from testing conducted by Cisco Transceiver Module Group (TMG) and vendors. The latest compatibility with optical modules and DACs can be found at <a href="https://tmgmatrix.cisco.com/">https://tmgmatrix.cisco.com/</a>.

Refer to the these links for additional connectivity options.

Intel:	Marvell/Qlogic:	Mellanox:
Product Guide	41000 series Interoperability Matrix	Firmware Release Notes
Speed White Paper	45000 series Interoperability Matrix	

# STEP 9 ORDER GPU CARDS (OPTIONAL)

Select GPU Options

The available GPU PCIe options are listed in *Table 18*.

Table 18 Available PCIe GPU Cards<sup>1</sup>

Product ID (PID)	PID Description	Card Size	Maximum cards Per node
UCSC-GPU-T4-16	NVIDIA T4 PCIE 75W 16GB	HHHL, single-wide	3

Notes:

1. Refer to

https://www.cisco.com/content/en/us/td/docs/unified\_computing/ucs/c/hw/c220m6/install/c220m6.h tml for more details.

### NOTE:

All GPU cards must be procured from Cisco as there is a unique SBIOS ID required by CIMC and UCSM

#### Caveats

- GPUs cannot be mixed.
- When one or more GPUs is selected, the server is configured with two CPUs and two full-height rear risers.
- A GPU can be installed in either full-height PCIe riser 1 or 2 (or both).

# STEP 10 ORDER POWER SUPPLY

Power supplies share a common electrical and physical design that allows for hot-plug and tool-less installation into M6 C-series servers. Each power supply is certified for high-efficiency operation and offers multiple power output options. This allows users to "right-size" based on server configuration, which improves power efficiency, lowers overall energy costs and avoids stranded capacity in the data center. Use the power calculator at the following link to determine the needed power based on the options chosen (CPUs, drives, memory, and so on):

http://ucspowercalc.cisco.com

#### Table 19 Power Supply

Product ID (PID)	PID Description
UCSC-PSU1-1050W	1050W AC power supply for C-Series servers
UCSC-PSUV2-1050DC	1050W DC power supply for C-Series servers
UCSC-PSU1-1600W	1600W AC power supply for C-Series servers
UCSC-PSU-2300W <sup>1</sup>	2300W Power supply for C-series servers

Notes:

1. The 2300 W power supply uses a different power connector that the rest of the power supplies, so you must use different power cables to connect it. See Table 20 on page 45 and Table 21 on page 48.



NOTE: In a server with two power supplies, both power supplies must be identical.

# **STEP 11 SELECT INPUT POWER CORD(s)**

Using *Table 20* and *Table 21*, select the appropriate AC power cords. You can select a minimum of no power cords and a maximum of two. If you select the option R2XX-DMYMPWRCORD, no power cord is shipped with the server.



NOTE: *Table 20* lists the power cords for servers that use power supplies less than 2300 W. *Table 21* lists the power cords for servers that use 2300 W power supplies. Note that the power cords for 2300 W power supplies use a C19 connector so they only fit the 2300 W power supply connector.

#### Table 20 Available Power Cords (for server PSUs less than 2300 W)

Product ID (PID)	PID Description	Images
R2XX-DMYMPWRCORD	No power cord (dummy PID to allow for a no power cord option)	Not applicable
CAB-48DC-40A-8AWG	C-Series -48VDC PSU Power Cord, 3.5M, 3 Wire, 8AWG, 40A	Papers 1-3 CH3-480C-45A-58990, OD Prevent facet (3.5 m)
CAB-N5K6A-NA	Power Cord, 200/240V 6A, North America	Plug: NEMA 6-15P Cordset rating: 10 A, 250 V Length: 8.2 ft Connector: IEC60032U/C13
CAB-AC-L620-C13	AC Power Cord, NEMA L6-20 - C13, 2M/6.5ft	70+2
CAB-C13-CBN	CABASY,WIRE,JUMPER CORD, 27" L, C13/C14, 10A/250V	
CAB-C13-C14-2M	CABASY,WIRE,JUMPER CORD, PWR, 2 Meter, C13/C14,10A/250V	

Product ID (PID)	PID Description	Images
CAB-C13-C14-AC	CORD,PWR,JMP,IEC60320/C14,IEC6 0320/C13, 3.0M	
CAB-250V-10A-AR	Power Cord, 250V, 10A, Argentina	Plug: EL 219 (IRAM 2073) 2500 mm Cordset rating: 10 A, 250/500 V MAX Length: 8.2 tt (IRAM 2073) Cordset rating: 10 A, 250/500 V MAX Length: 8.2 tt (IRAM 2073) (IRAM 2073) Cordset rating: 10 A, 250/500 V MAX
CAB-9K10A-AU	Power Cord, 250VAC 10A 3112 Plug, Australia	Cordset rating: 10 A, 250 V/500 V MAX Length: 2500mm ULD Connector: EL 210 (ES 1363A) 13 AMP fuse
CAB-250V-10A-CN	AC Power Cord - 250V, 10A - PRC	
CAB-9K10A-EU	Power Cord, 250VAC 10A CEE 7/7 Plug, EU	Plug: M2511 Cordset rating: 10/16 A. 2500 Length: 8 ft 2 in. (2.5 m) Corrector: VSCC15
CAB-250V-10A-ID	Power Cord, 250V, 10A, India	Pug: EL 208 Cordset rating 16A, 250V (2500mm) Cornector: EL 701
CAB-C13-C14-3M-IN	Power Cord Jumper, C13-C14 Connectors, 3 Meter Length, India	Image not available
CAB-C13-C14-IN	Power Cord Jumper,C13-C14 Connectors,1.4 Meter Length, India	Image not available
CAB-250V-10A-IS	Power Cord, SFS, 250V, 10A, Israel	Condect rating 10A, 250V/500V MAX (2500 mm) Plug: EL 212 (Si-32)

Product ID (PID)	PID Description	Images
CAB-9K10A-IT	Power Cord, 250VAC 10A CEI 23-16/VII Plug, Italy	Cordset rating: 10 A, 250 V Plug: U3G (CEI 23-16) Cordset rating: 10 A, 250 V Length: 8 h 2 in. (2.5 m) Connector C15M (EN60320/C15)
CAB-9K10A-SW	Power Cord, 250VAC 10A MP232 Plug, Switzerland	Plug: MP232-R Cordset rating: 10 A, 250 V Length: 8 ft. 2 in (2.5 m) IEC 60030 C15
САВ-9К10А-UК	Power Cord, 250VAC 10A BS1363 Plug (13 A fuse), UK	Cordset rating: 10 A, 250 V/500 V MAX Length: 2500mm U D U D U D U D U D U D U D U D U D U D
CAB-9K12A-NA <sup>1</sup>	Power Cord, 125VAC 13A NEMA 5-15 Plug, North America	Contact roles 13A, LBW (8.3 New) (3.5 new) (1.1) Page MEMA.5-15P
CAB-250V-10A-BR	Power Cord - 250V, 10A - Brazil	
CAB-C13-C14-2M-JP	Power Cord C13-C14, 2M/6.5ft Japan PSE mark	Image not available
CAB-9K10A-KOR <sup>1</sup>	Power Cord, 125VAC 13A KSC8305 Plug, Korea	Image not available
CAB-ACTW	AC Power Cord (Taiwan), C13, EL 302, 2.3M	Image not available
CAB-JPN-3PIN	Japan, 90-125VAC 12A NEMA 5-15 Plug, 2.4m	Image not available

Table 20 Available Power Cords (for server PSUs less than 2300 W)

Notes:

1. This power cord is rated to 125V and only supported for PSU rated at 1050W or less

Product ID (PID)	PID Description	Images
CAB-C19-CBN	Cabinet Jumper Power Cord, 250 VAC 16A, C20-C19 Connectors	Not applicable
CAB-S132-C19-ISRL	S132 to IEC-C19 14ft Israeli	Image not available
CAB-IR2073-C19-AR	IRSM 2073 to IEC-C19 14ft Argen	Image not available
CAB-BS1363-C19-UK	BS-1363 to IEC-C19 14ft UK	Image not available
CAB-SABS-C19-IND	SABS 164-1 to IEC-C19 India	Image not available
CAB-C2316-C19-IT	CEI 23-16 to IEC-C19 14ft Italy	Image not available
CAB-L520P-C19-US	NEMA L5-20 to IEC-C19 6ft US	Image not available
CAB-US515P-C19-US	NEMA 5-15 to IEC-C19 13ft US	Image not available
CAB-US520-C19-US	NEMA 5-20 to IEC-C19 14ft US	Image not available
CAB-US620P-C19-US	NEMA 6-20 to IEC-C19 13ft US	Image not available
CAB-C19-C20-IND	Power Cord C19-C20 India	Image not available
UCSB-CABL-C19-BRZ	NBR 14136 to C19 AC 14FT POWER CORD, BRAZIL	Image not available
CAB-9K16A-BRZ	Power Cord 250VAC 16A, Brazil, Src Plug EL224-C19	Image not available
CAB-ACS-16	AC Power Cord (Swiss) 16A	Image not available
CAB-AC-16A-AUS	Power Cord, 250VAC, 16A, Australia C19	Image not available
CAB-C19-C20-3M-JP	Power Cord C19-C20, 3M/10ft Japan PSE mark	Image not available
CAB-AC-C19-TW	Power Cord, 250 V, 16A, C19, Taiwan	Image not available
CAB-AC-C6K-TWLK	Power Cord, 250Vac 16A, twist lock NEMA L6-20 plug, US	Image not available
CAB-AC-2500W-EU	Power Cord, 250Vac 16A, Europe	Image not available
CAB-AC-2500W-INT	Power Cord, 250Vac 16A, INTL	Image not available
CAB-9K16A-KOR	Power Cord 250VAC 16A, Korea, Src Plug	Image not available
CAB-AC-2500W-ISRL	Power Cord,250VAC,16A,Israel	Image not available
CAB-AC16A-CH	16A AC Power Cord For China	Image not available
R2XX-DMYMPWRCORD	No power cord option	Image not available

Table 21 Available Power Cords (for servers with 2300 W PSUs)

# **STEP 12** ORDER TOOL-LESS RAIL KIT AND OPTIONAL REVERSIBLE CABLE MANAGEMENT ARM

Select a Tool-less Rail Kit

Select a tool-less rail kit from *Table 22*.

#### Table 22 Tool-less Rail Kit Options

Product ID (PID)	PID Description
UCSC-RAIL-M6	Ball Bearing Rail Kit for C220 and C240 M6 rack servers

Select an Optional Reversible Cable Management Arm

The reversible cable management arm mounts on either the right or left slide rails at the rear of the server and is used for cable management. Use *Table 23* to order a cable management arm.

#### Table 23 Cable Management Arm

Product ID (PID)	PID Description
UCSC-CMA-C220M6	Reversible CMA for C220 M6 ball bearing rail kit

For more information about the tool-less rail kit and cable management arm, see the *Cisco UCS C220 M6 Installation and Service Guide* at this URL:

https://www.cisco.com/content/en/us/td/docs/unified\_computing/ucs/c/hw/c220m6/install/ c220m6.html



NOTE: If you plan to rackmount your UCS C220 M6 server, you must order a tool-less rail kit. The same rail kits and CMAs are used for M5 and M6 servers.

### **STEP 13 SELECT MANAGEMENT CONFIGURATION (OPTIONAL)**

By default, the C220 M6 server NIC mode is configured to be Shared LOM Extended. This NIC mode allows any LOM port or adapter card port to be used to access the Cisco Integrated Management Controller (CIMC). The Cisco VIC card must be installed in a slot with NCSI support.

To change the default NIC mode to Dedicated, select the UCSC-DLOM-01 PID shown in *Table 24*. In Dedicated NIC mode, the CIMC can be accessed only through the dedicated management port. See Chassis Rear View (two full-height, 3/4-length PCIe risers), page 10 for the location of the management port.

To change the default NIC mode to Cisco Card Mode, select the UCSC-CCARD-01 PID shown in *Table 24*. In this mode, you can assign an IP address to the CIMC using DHCP and from there you can fully automate your deployment.

For more details on all the NIC mode settings, see

https://www.cisco.com/c/en/us/td/docs/unified\_computing/ucs/c/hw/C480M5/install/C480M 5/C480M5\_chapter\_010.html#concept\_srqj\_vsr\_fz

#### Table 24 Management Configuration Ordering Information

Product ID (PID)	PID Description
UCSC-DLOM-01	Dedicated Mode BIOS setting for C-Series Servers
UCSC-CCARD-01	Cisco Card Mode BIOS setting for C-Series Servers

## **STEP 14 SELECT SERVER BOOT MODE (OPTIONAL)**

By default, the C220 M6 SFF server ships with UEFI as the default boot mode. To have a server shipped with the Legacy BIOS mode (which was standard on M4 and previous generation servers), select the Legacy BIOS PID from *Table 25*.

#### Table 25 Server Boot Mode Ordering Information

Product ID (PID)	PID Description
UCSC-LBIOS-01	Legacy Boot Mode BIOS setting for C-Series Servers

# **STEP 15 ORDER SECURITY DEVICES (OPTIONAL)**

A Trusted Platform Module (TPM) is a computer chip (microcontroller) that can securely store artifacts used to authenticate the platform (server). These artifacts can include passwords, certificates, or encryption keys. A TPM can also be used to store platform measurements that help ensure that the platform remains trustworthy. Authentication (ensuring that the platform can prove that it is what it claims to be) and attestation (a process helping to prove that a platform is trustworthy and has not been breached) are necessary steps to ensure safer computing in all environments.

A chassis intrusion switch gives a notification of any unauthorized mechanical access into the server.

The security device ordering information is listed in *Table 26*.

#### Table 26 Security Devices

Product ID (PID)	PID Description
UCSX-TPM-002C	Trusted Platform Module 2.0 for UCS servers
UCSC-INT-SW02	C220 and C240 M6 Chassis Intrusion Switch
UCSX-TPM-OPT-OUT	OPT OUT, TPM 2.0, TCG, FIPS140-2, CC EAL4+ Certified <sup>1</sup>

Notes:

1. Please note that Microsoft certification requires a TPM 2.0 for bare-metal or guest VM deployments. Opt-out of the TPM 2.0 voids the Microsoft certification



#### NOTE:

- The TPM module used in this system conforms to TPM v1.2 and 2.0, as defined by the Trusted Computing Group (TCG). It is also SPI-based.
- TPM installation is supported after-factory. However, a TPM installs with a one-way screw and cannot be replaced, upgraded, or moved to another server. If a server with a TPM is returned, the replacement server must be ordered with a new TPM.

# **STEP 16** SELECT LOCKING SECURITY BEZEL (OPTIONAL)

An optional locking bezel can be mounted to the front of the chassis to prevent unauthorized access to the drives.

Select the locking bezel from Table 27.

Table 27 Locking Bezel Option

Product ID (PID)	Description
UCSC-BZL-C220M5	C220 M5 Security Bezel

# STEP 17 ORDER M.2 SATA SSDs (OPTIONAL)

Order two matching M.2 SATA SSDs along with a boot-optimized RAID controller. See Figure 8 on page 64 for the location of the module connector on the motherboard. This connector accepts the boot-optimized RAID controller (see *Table 29*). Each boot-optimized RAID controller can accommodate two SATA M.2 SSDs shown in *Table 28*.



NOTE: It is recommended that M.2 SATA SSDs be used as boot-only devices.

#### Table 28 M.2 SATA SSDs

Product ID (PID)	PID Description
UCS-M2-240GB	240 GB M.2 SATA SSD
UCS-M2-960GB	960 GB M.2 SATA SSD

Order the UCS-M2-HWRAID Boot-Optimized RAID controller from *Table 29* for hardware RAID across the two SATA M.2 drives. The Boot-Optimized RAID controller plugs into a connector on the motherboard and holds 2 M.2 SATA drives.



NOTE: The Boot-Optimized RAID controller supports VMWare, Windows and Linux Operating Systems

#### Table 29 Mini Storage Carrier/Boot-Optimized RAID Controller

Product ID (PID)	PID Description
UCS-M2-HWRAID	Cisco Boot optimized M.2 RAID controller (holds 2 M.2 SATA SSDs)



### NOTE:

- The UCS-M2-HWRAID boot-optimized RAID controller supports RAID 1 and JBOD mode
- The UCS-M2-HWRAID controller is available only with 240 GB and 960 GB M.2 SSDs.
- CIMC/UCSM is supported for configuring of volumes and monitoring of the controller and installed SATA M.2 drives
- The minimum version of Cisco IMC and Cisco UCS Manager that supports this controller is 4.2(1) and later. The name of the controller in the software is MSTOR-RAID
- The SATA M.2 drives can boot in UEFI mode only. Legacy boot mode is not supported
- Hot-plug replacement is not supported. The server must be powered off.
- The boot-optimized RAID controller is not supported when the server is used as a compute node in HyperFlex configurations

#### Caveats

 Order two identical M.2 SATA SSDs for the boot-optimized RAID controller. You cannot mix M.2 SATA SSD capacities.

## **STEP 18** SELECT OPERATING SYSTEM AND VALUE-ADDED SOFTWARE



NOTE: See this link for operating system guidance: https://ucshcltool.cloudapps.cisco.com/public/

Select

- OEM Software (*Table 30*)
- Operating System (*Table 31*)
- NVIDIA GPU Licenses (Table 32 on page 59)

Table	30	OEM	Software
-------	----	-----	----------

Product ID (PID)	PID Description	
VMware vCenter		
VMW-VCS-STD-1A	VMware vCenter 6 Server Standard, 1 yr support required	
VMW-VCS-STD-3A	VMware vCenter 6 Server Standard, 3 yr support required	
VMW-VCS-STD-5A	VMware vCenter 6 Server Standard, 5 yr support required	
VMW-VCS-FND-1A	VMware vCenter 6 Server Foundation (4 Host), 1 yr supp reqd	
VMW-VCS-FND-3A	VMware vCenter 6 Server Foundation (4 Host), 3 yr supp reqd	
VMW-VCS-FND-5A	VMware vCenter 6 Server Foundation (4 Host), 5 yr supp reqd	

#### Table 31 Operating System

Product ID (PID)	PID Description	
Microsoft Windows Server		
MSWS-19-DC16C	Windows Server 2019 Data Center (16 Cores/Unlimited VMs)	
MSWS-19-DC16C-NS	Windows Server 2019 DC (16 Cores/Unlim VMs) - No Cisco SVC	
MSWS-19-ST16C	Windows Server 2019 Standard (16 Cores/2 VMs)	
MSWS-19-ST16C-NS	Windows Server 2019 Standard (16 Cores/2 VMs) - No Cisco SVC	
Red Hat		
RHEL-2S2V-1A	Red Hat Enterprise Linux (1-2 CPU,1-2 VN); 1-Yr Support Req	

Product ID (PID)	PID Description	
RHEL-2S2V-3A	Red Hat Enterprise Linux (1-2 CPU,1-2 VN); 3-Yr Support Req	
RHEL-2S2V-5A	Red Hat Enterprise Linux (1-2 CPU,1-2 VN); 5-Yr Support Req	
RHEL-VDC-2SUV-1A	RHEL for Virt Datacenters (1-2 CPU, Unlim VN) 1 Yr Supp Req	
RHEL-VDC-2SUV-3A	RHEL for Virt Datacenters (1-2 CPU, Unlim VN) 3 Yr Supp Req	
RHEL-VDC-2SUV-5A	RHEL for Virt Datacenters (1-2 CPU, Unlim VN) 5 Yr Supp Req	
Red Hat Ent Linux/ High	Avail/ Res Strg/ Scal	
RHEL-2S2V-1S	Red Hat Enterprise Linux (1-2 CPU,1-2 VN); Prem 1-Yr SnS	
RHEL-2S2V-3S	Red Hat Enterprise Linux (1-2 CPU,1-2 VN); Prem 3-Yr SnS	
RHEL-2S-HA-1S	RHEL High Availability (1-2 CPU); Premium 1-yr SnS	
RHEL-2S-HA-3S	RHEL High Availability (1-2 CPU); Premium 3-yr SnS	
RHEL-2S-RS-1S	RHEL Resilient Storage (1-2 CPU); Premium 1-yr SnS	
RHEL-2S-RS-3S	RHEL Resilient Storage (1-2 CPU); Premium 3-yr SnS	
RHEL-2S-SFS-1S	RHEL Scalable File System (1-2 CPU); Premium 1-yr SnS	
RHEL-2S-SFS-3S	RHEL Scalable File System (1-2 CPU); Premium 3-yr SnS	
RHEL-VDC-2SUV-1S	RHEL for Virt Datacenters (1-2 CPU, Unlim VN) 1 Yr SnS Reqd	
RHEL-VDC-2SUV-3S	RHEL for Virt Datacenters (1-2 CPU, Unlim VN) 3 Yr SnS Reqd	
Red Hat SAP		
RHEL-SAP-2S2V-1S	RHEL for SAP Apps (1-2 CPU, 1-2 VN); Prem 1-Yr SnS	
RHEL-SAP-2S2V-3S	RHEL for SAP Apps (1-2 CPU, 1-2 VN); Prem 3-Yr SnS	
VMware		
VMW-VSP-STD-1A	VMware vSphere 6 Standard (1 CPU), 1-yr, Support Required	
VMW-VSP-STD-3A	VMware vSphere 6 Standard (1 CPU), 3-yr, Support Required	
VMW-VSP-STD-5A	VMware vSphere 6 Standard (1 CPU), 5-yr, Support Required	
VMW-VSP-EPL-3A	VMware vSphere 6 Ent Plus (1 CPU), 3-yr, Support Required	
VMW-VSP-EPL-1A	VMware vSphere 6 Ent Plus (1 CPU), 1-yr, Support Required	
VMW-VSP-EPL-5A	VMware vSphere 6 Ent Plus (1 CPU), 5-yr, Support Required	
SUSE	·	
SLES-2S2V-1A	SUSE Linux Enterprise Svr (1-2 CPU,1-2 VM); 1-Yr Support Req	
SLES-2SUV-1A	SUSE Linux Enterprise Svr (1-2 CPU,Unl VM); 1-Yr Support Req	

Table 31 Operating System (continued)

Table 31	Operating System	(continued)
----------	------------------	-------------

Product ID (PID)	PID Description
SLES-2S2V-3A	SUSE Linux Enterprise Svr (1-2 CPU,1-2 VM); 3-Yr Support Req
SLES-2SUV-3A	SUSE Linux Enterprise Svr (1-2 CPU, Unl VM); 3-Yr Support Req
SLES-2S2V-5A	SUSE Linux Enterprise Svr (1-2 CPU,1-2 VM); 5-Yr Support Req
SLES-2SUV-5A	SUSE Linux Enterprise Svr (1-2 CPU, Unl VM); 5-Yr Support Req
SLES-2S2V-1S	SUSE Linux Enterprise Svr (1-2 CPU,1-2 VM); Prio 1-Yr SnS
SLES-2SUV-1S	SUSE Linux Enterprise Svr (1-2 CPU, Unl VM); Prio 1-Yr SnS
SLES-2S2V-3S	SUSE Linux Enterprise Svr (1-2 CPU,1-2 VM); Prio 3-Yr SnS
SLES-2SUV-3S	SUSE Linux Enterprise Svr (1-2 CPU, Unl VM); Prio 3-Yr SnS
SLES-2S2V-5S	SUSE Linux Enterprise Svr (1-2 CPU,1-2 VM); Prio 5-Yr SnS
SLES-2SUV-5S	SUSE Linux Enterprise Svr (1-2 CPU, Unl VM); Prio 5-Yr SnS
SLES-2S-HA-1S	SUSE Linux High Availability Ext (1-2 CPU); 1yr SnS
SLES-2S-HA-3S	SUSE Linux High Availability Ext (1-2 CPU); 3yr SnS
SLES-2S-HA-5S	SUSE Linux High Availability Ext (1-2 CPU); 5yr SnS
SLES-2S-GC-1S	SUSE Linux GEO Clustering for HA (1-2 CPU); 1yr Sns
SLES-2S-GC-3S	SUSE Linux GEO Clustering for HA (1-2 CPU); 3yr SnS
SLES-2S-GC-5S	SUSE Linux GEO Clustering for HA (1-2 CPU); 5yr SnS
SLES-2S-LP-1S	SUSE Linux Live Patching Add-on (1-2 CPU); 1yr SnS Required
SLES-2S-LP-3S	SUSE Linux Live Patching Add-on (1-2 CPU); 3yr SnS Required
SLES-2S-LP-1A	SUSE Linux Live Patching Add-on (1-2 CPU); 1yr Support Req
SLES-2S-LP-3A	SUSE Linux Live Patching Add-on (1-2 CPU); 3yr Support Req
SLES and SAP	
SLES-SAP-2S2V-1A	SLES for SAP Apps (1-2 CPU, 1-2 VM); 1-Yr Support Reqd
SLES-SAP-2SUV-1A	SLES for SAP Apps (1-2 CPU, Unl VM); 1-Yr Support Reqd
SLES-SAP-2S2V-3A	SLES for SAP Apps (1-2 CPU, 1-2 VM); 3-Yr Support Reqd
SLES-SAP-2SUV-3A	SLES for SAP Apps (1-2 CPU, Unl VM); 3-Yr Support Reqd
SLES-SAP-2S2V-5A	SLES for SAP Apps (1-2 CPU, 1-2 VM); 5-Yr Support Reqd
SLES-SAP-2SUV-5A	SLES for SAP Apps (1-2 CPU, Unl VM); 5-Yr Support Reqd
SLES-SAP-2S2V-1S	SLES for SAP Apps (1-2 CPU, 1-2 VM); Priority 1-Yr SnS
SLES-SAP-2SUV-1S	SLES for SAP Apps (1-2 CPU, Unl VM); Priority 1-Yr SnS

Product ID (PID)	PID Description	
SLES-SAP-2S2V-3S	SLES for SAP Apps (1-2 CPU, 1-2 VM); Priority 3-Yr SnS	
SLES-SAP-2SUV-3S	SLES for SAP Apps (1-2 CPU, Unl VM); Priority 3-Yr SnS	
SLES-SAP-2S2V-5S	SLES for SAP Apps (1-2 CPU, 1-2 VM); Priority 5-Yr SnS	
SLES-SAP-2SUV-5S	SLES for SAP Apps (1-2 CPU, Unl VM); Priority 5-Yr SnS	

### Table 31 Operating System (continued)

### Table 32 NVIDIA GPU Licenses

Product ID (PID)	PID Description
NV-VCS-1YR	NVIDIA vCompute Server Subscription - 1 GPU - 1 Year
NV-VCS-3YR	NVIDIA vCompute Server Subscription - 1 GPU - 3 Year
NV-VCS-5YR	NVIDIA vCompute Server Subscription - 1 GPU - 5 Year
NV-GRDWK-1-5S	Quadro Perpetual Lic - NVIDIA vDWS 1CCU; 5Yr SUMS Req
NV-GRDVA-1-5S	GRID Perpetual Lic - NVIDIA VDI APPs 1CCU; 5Yr SUMS Reqd
NV-GRDPC-1-5S	GRID Perpetual Lic - NVIDIA VDI PC 1CCU; 5Yr SUMS Reqd
NV-GRD-EDP-5S	EDU - Quadro Perpetual Lic - NVIDIA vDWS 1CCU; 5Yr SUMS Reqd
NV-GRID-WKP-5YR	NVIDIA Quadro Production SUMS - vDWS 1CCU - 5 Year
NV-GRID-VAP-5YR	NVIDIA GRID Production SUMS - VDI Apps 1CCU - 5 Year
NV-GRID-PCP-5YR	NVIDIA GRID Production SUMS - VDI PC 1CCU - 5 Year
NV-GRID-EDP-5YR	EDU - NVIDIA Quadro vDWS Production SUMS - 1CCU - 5 Year
NV-GRID-WKS-1YR	NVIDIA Quadro SW Subscription - vDWS 1CCU - 1 Year
NV-GRID-WKS-3YR	NVIDIA Quadro SW Subscription - vDWS 1CCU - 3 Year
NV-GRID-WKS-4YR	NVIDIA Quadro SW Subscription - vDWS 1CCU - 4 Year
NV-GRID-WKS-5YR	NVIDIA Quadro SW Subscription - vDWS 1CCU - 5 Year
NV-GRID-PCS-1YR	NVIDIA GRID Software Subscription - VDI PC 1CCU - 1 Year
NV-GRID-PCS-3YR	NVIDIA GRID Software Subscription - VDI PC 1CCU - 3 Year
NV-GRID-PCS-4YR	NVIDIA GRID Software Subscription - VDI PC 1CCU - 4 Year
NV-GRID-PCS-5YR	NVIDIA GRID Software Subscription - VDI PC 1CCU - 5 Year
NV-GRID-VAS-1YR	NVIDIA GRID Software Subscription - VDI Apps 1CCU - 1 Year
NV-GRID-VAS-3YR	NVIDIA GRID Software Subscription - VDI Apps 1CCU - 3 Year

Product ID (PID)	PID Description	
NV-GRID-VAS-4YR	NVIDIA GRID Software Subscription - VDI Apps 1CCU - 4 Year	
NV-GRID-VAS-5YR	NVIDIA GRID Software Subscription - VDI Apps 1CCU - 5 Year	
NV-GRID-EDS-1YR	EDU - NVIDIA Quadro vDWS SW Subscription - 1CCU - 1 Year	
NV-GRID-EDS-3YR	EDU - NVIDIA Quadro vDWS SW Subscription - 1CCU - 3 Year	
NV-GRID-EDS-4YR	EDU - NVIDIA Quadro vDWS SW Subscription - 1CCU - 4 Year	
NV-GRID-EDS-5YR	EDU - NVIDIA Quadro vDWS SW Subscription - 1CCU - 5 Year	
NV-GRDVA-1-4S	GRID Perpetual Lic - NVIDIA VDI APPs 1CCU; 4Yr SUMS Reqd	
NV-GRDPC-1-4S	GRID Perpetual Lic - NVIDIA VDI PC 1CCU; 4Yr SUMS Reqd	
NV-GRDWK-1-4S	Quadro Perpetual Lic - NVIDIA vDWS 1CCU; 4Yr SUMS Req	
NV-GRD-EDP-4S	EDU - Quadro Perpetual Lic - NVIDIA vDWS 1CCU; 4Yr SUMS Reqd	
NV-GRID-VAP-4YR	NVIDIA GRID Production SUMS - VDI Apps 1CCU - 4 Year	
NV-GRID-PCP-4YR	NVIDIA GRID Production SUMS - VDI PC 1CCU - 4 Year	
NV-GRID-WKP-4YR	NVIDIA Quadro Production SUMS - vDWS 1CCU - 4 Year	
NV-GRID-EDP-4YR	EDU - NVIDIA Quadro vDWS Production SUMS - 1CCU - 4 Year	

### Table 32 NVIDIA GPU Licenses (continued)

# **STEP 19 SELECT OPERATING SYSTEM MEDIA KIT**

Select the optional operating system media listed in Table 33.

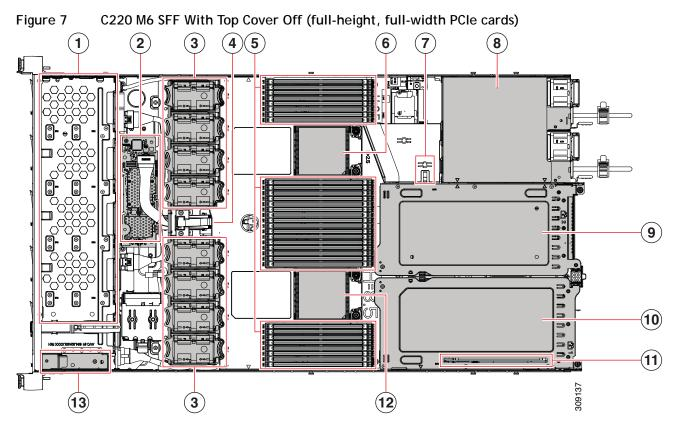
Table 33 OS Media

Product ID (PID)	PID Description	
MSWS-19-ST16C-RM	Windows Server 2019 Stan (16 Cores/2 VMs) Rec Media DVD Only	
MSWS-19-DC16C-RM	Windows Server 2019 DC (16Cores/Unlim VM) Rec Media DVD Only	

# SUPPLEMENTAL MATERIAL

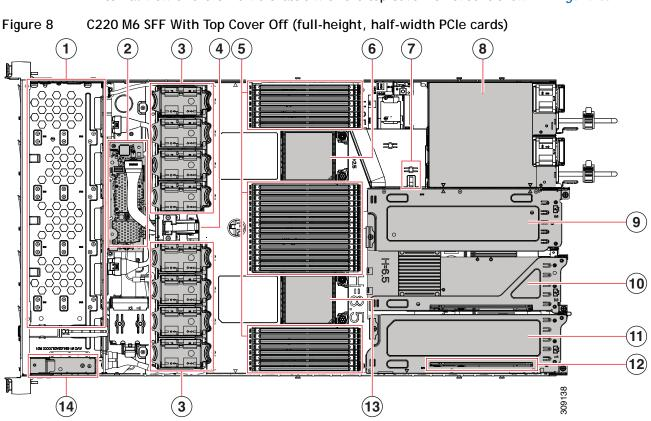
### Chassis

Internal views of the C220 M6 chassis with the top cover removed are shown in *Figure 7* and Figure 8 on page 64.



1	Front-loading drive bays	2	M6 modular RAID card (or SATA Interposer)
3	Cooling fan modules (eight)	4	Supercap module mounting bracket
	Each fan is hot-swappable		
5	DIMM sockets on motherboard, 32 total, 16 per CPU	6	Motherboard CPU2 socket
	CPUs are arranged in groups of eight sockets above the top CPU and below the bottom CPU, and 16 sockets between the CPUs.		
7	M.2 module connector, supporting a boot-optimized RAID controller with connectors for two SATA M.2 SSDs.	8	Two power supplies
9	PCle riser 3	10	PCIe riser 1
	Accepts 1 full height, full width PCIe riser card		Accepts 1 full height, full width PCIe riser card

11	Modular LOM (mLOM) card bay on chassis floor(x16 PCIe lane) Connector shown, but the card bay sits below PCIe riser 1.	12	Motherboard CPU1 socket
13	Front Panel Controller board	-	



An internal view of the C220 M6 chassis with the top cover removed is shown in *Figure 8*.

1	Front-loading drive bays	2	M6 modular RAID card (or SATA Interposer)
3	Cooling fan modules (eight)	4	Supercap module mounting bracket
	Each fan is hot-swappable		
5	DIMM sockets on motherboard, 32 total, 16 per CPU	6	Motherboard CPU2 socket
	CPUs are arranged in groups of eight sockets above the top CPU and below the bottom CPU, and 16 sockets between the CPUs.		
7	M.2 module connector, supporting a boot-optimized RAID controller with connectors for two SATA M.2 SSDs.	8	Two power supplies
9	PCle riser 3	10	PCIe riser 2
	Accepts 1 half height, half width PCIe riser card		Accepts 1 half height, half width PCIe riser card
11	PCle riser 1	12	Modular LOM (mLOM) card bay on chassis
	Accepts 1 half height, half width PCIe riser		floor(x16 PCIe lane)
	card		Connector shown, but the card bay sits below PCIe riser slot 1.
13	Motherboard CPU1 socket	14	Front Panel Controller board

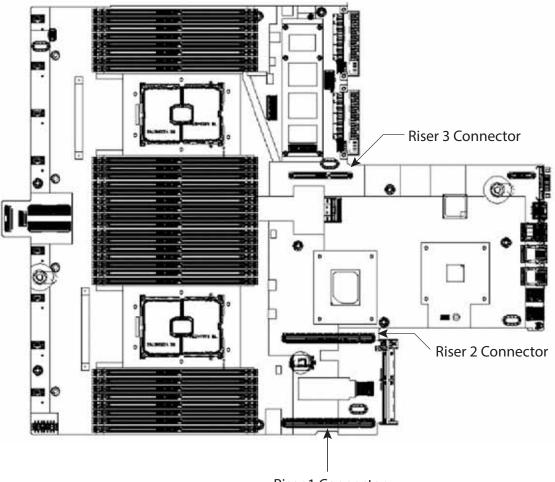
### **Risers**

*Figure 9* shows the locations of the PCIe riser connectors on the C220 M6 SFF motherboard. The allowed configurations are:

- Half-height risers in riser 1 connector, riser 2 connector, and riser 3 connector, or
- Full-height risers in riser 1 connector and riser 3 connector.

See *Figure 10* and *Figure 11* for more details.

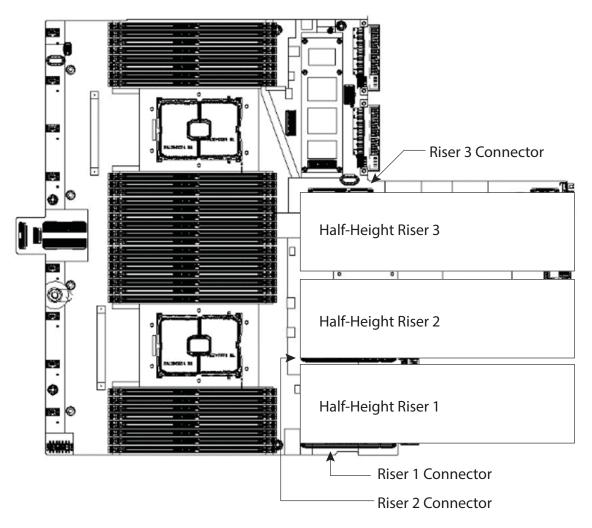




**Riser 1 Connector** 

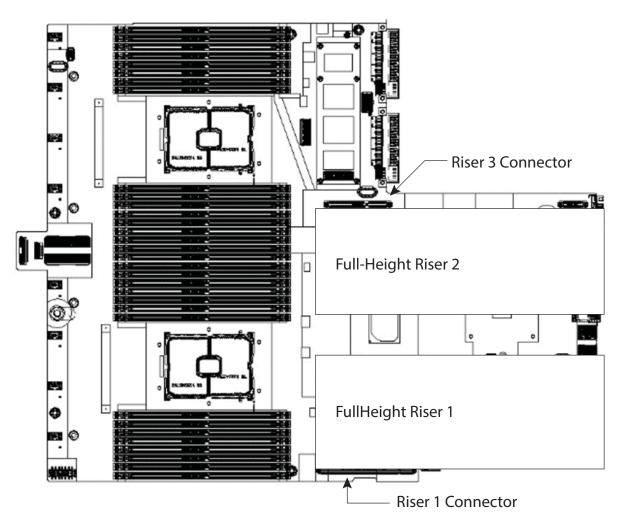
Figure 10 shows three half-height risers plugged into their respective connectors.

Figure 10 C220 M6 SFF With Three Half-Height Risers Plugged In C220 M6 SFF Motherboard



*Figure 11* shows two full-height risers plugged in. Note that riser 1 is plugged into the riser 1 connector and riser 2 is plugged into the riser 3 connector. Riser 2 connector is not used.

Figure 11 C220 M6 SFF With Two Full-Height Risers Plugged In C220 M6 SFF Motherboard

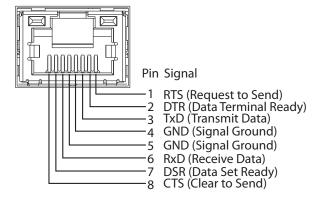


### **Serial Port Details**

The pinout details of the rear RJ-45 serial port connector are shown in *Figure 12*.

Figure 12 Serial Port (Female RJ-45 Connector) Pinout

Serial Port (RJ-45 Female Connector)



### **KVM Cable**

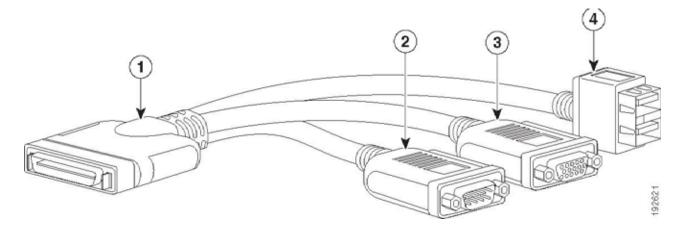
The KVM cable provides a connection into the server, providing a DB9 serial connector, a VGA connector for a monitor, and dual USB ports for a keyboard and mouse. With this cable, you can create a direct connection to the operating system and the BIOS running on the server.

The KVM cable ordering information is listed in Table 34.

#### Table 34 KVM Cable

Product ID (PID)	PID Description
N20-BKVM	KVM cable for UCS Server console port

#### Figure 13 KVM Cable



1	Connector (to server front panel)	3	VGA connector (for a monitor)
2	DB-9 serial connector	4	Two-port USB connector (for a mouse and keyboard)

# Memory Support for 3rd Generation Intel® Xeon® Scalable Processors (Ice Lake)

### **PMEM Support**

The Ice Lake CPUs support two memory modes:

- App Direct Mode
- Memory Mode

### App Direct Mode

PMEM operates as a solid-state disk storage device. Data is saved and is non-volatile. Both DCPMM and DIMM capacities count towards the CPU capacity limit.

For example, if App Direct mode is configured and the DIMM sockets for a CPU are populated with 8 x 256 GB DRAMs (2 TB total DRAM) and 8 x 512 GB PMEMs (4 TB total PMEM), then 6 TB total counts towards the CPU capacity limit. Follow the Intel recommended DRAM:PMEM ratio for App Direct Mode.

### **Memory Mode**

PMEM operates as a 100% memory module. Data is volatile and DRAM acts as a cache for PMEMs. Only the PMEM capacity counts towards the CPU capacity limit. This is the factory default mode.

For example, if Memory mode is configured and the DIMM sockets for a CPU are populated with 8 x 256 GB DRAMs (2 TB total DRAM) and 8 x 512 GB PMEMs (4 TB total PMEM), then only 4 TB total (the PMEM memory) counts towards the CPU capacity limit. All of the DRAM capacity (2 TB) is used as cache and does not factor into CPU capacity. The recommended Intel DRAM:PMEM ratio for Memory Mode is 1:2, 1:4, 1:8, or 1:16.

For 3<sup>rd</sup> Generation Intel<sup>®</sup> Xeon<sup>®</sup> Scalable Processors (Ice Lake):

- DRAMs and PMEMs are supported
- Each CPU has 16 DIMM sockets and supports the following maximum memory capacities:
  - 4 TB using 16 x 256 GB DRAMs, or
  - 6 TB using 8 x 256 GB DRAMs and 8 x 512 GB Intel® Optane™ Persistent Memory Modules (PMEMs)

Only the following mixed DRAM/PMEM memory configurations are supported per CPU socket:

■ 4 DRAMs and 4 PMEMs, or 8 DRAMs and 4 PMEMs, or 8 DRAMs and 1 PMEM, or 8 DRAMs and 8 PMEMs

The available DRAM capacities are 32 GB, 64 GB, 128 GB, or 256 GB.

The available PMEM capacities are 128 GB, 256 GB, or 512 GB

For further details see the following link:

https://www.cisco.com/c/dam/en/us/products/collateral/servers-unified-computing/ucs-c-series-rack-s ervers/memory-guide-c220-c240-b200-m6.pdf

# **SPARE PARTS**

This section lists the upgrade and service-related parts for the UCS C220 M6 server. Some of these parts are configured with every server.



NOTE: Some spare parts you order may also require accessories for full functionality. For example, drives or RAID controllers may need accompanying cables. CPUs may need heatsinks, thermal paste, and installation tools. The spares and their accessory parts are listed in Table 35.

#### Table 35 Spare Parts

Product ID (PID)	PID Description
KVM Cable	
N20-BKVM=	KVM local IO cable for UCS servers console port
Risers	
UCSC-R2R3-C220M6=	Kit containing two half-height risers (risers 2 and 3)
UCSC-GPURKIT-C220=	Kit containing a GPU mounting bracket and the following risers (risers 1 and 2)
UCSC-FBRS-C220M6=	Riser 2 and Riser 3 blank panels
CDUc	

CPUs



Note: If you are ordering a second CPU, see the CPU Accessories section in this table for additional parts you may need to order for the second CPU.

8000 Series Processors	
UCS-CPU-18380=	
UCS-CPU-18368=	
UCS-CPU-18360Y=	
UCS-CPU-18358P=	
UCS-CPU-18358=	
UCS-CPU-18352Y=	
UCS-CPU-18352V=	
UCS-CPU-18352S=	

### Table 35 Spare Parts (continued)

Product ID (PID)	PID Description	
UCS-CPU-I8351N= <sup>1</sup>		
6000 Series Processors		
UCS-CPU-16354=		
UCS-CPU-16348=		
UCS-CPU-16346=		
UCS-CPU-16338N=		
UCS-CPU-16338=		
UCS-CPU-16330N=		
UCS-CPU-16330=		
UCS-CPU-I6314U= <sup>2</sup>		
CPU Accessories		
UCSC-HSLP-M6=	Heatsink for 1U/2U LFF/SFF GPU SKU	
UCS-CPU-TIM=	Single CPU thermal interface material syringe for M5 server HS seal <sup>3</sup>	
UCS-M6-CPU-CAR=	Spare CPU Carrier for M6	
UCSX-HSCK=	UCS Processor Heat Sink Cleaning Kit (when replacing a CPU)	
UCS-CPUAT=	CPU Assembly Tool for M5 Servers	
3200-MHz DIMMs		
UCS-MR-X16G1RW=	16 GB RDIMM SRx4 3200 (8Gb)	
UCS-MR-X32G2RW=	32 GB RDIMM DRx4 3200 (8Gb)	
UCS-MR-X32G1RW=	32 GB RDIMM SRx4 3200 (16Gb	
UCS-MR-X64G2RW=	64 GB RDIMM DRx4 3200 (16Gb)	
UCS-ML-128G4RW=	128 GB LRDIMM QRx4 3200 (16Gb)	
UCS-ML-256G8RW=	256 GB LRDIMM 8Rx4 3200 (16Gb)	
Intel <sup>®</sup> Optane <sup>™</sup> Persistent Memory (PMEM)		
UCS-MP-128GS-B0=	Intel® Optane™ Persistent Memory, 128GB, 3200 MHz	
UCS-MP-256GS-B0=	Intel® Optane™ Persistent Memory, 256 GB, 3200 MHz	
UCS-MP-512GS-B0=	Intel® Optane™ Persistent Memory, 512 GB, 3200 MHz	
DIMM Blank		
UCS-DIMM-BLK=	UCS DIMM Blank	

Product ID (PID)	PID Description
HDDs	
Note: When ordering additional connect from the drive to the m	SAS/SATA or NVMe front or rear drives, you may need to order a cable to notherboard. See the Drive Cables section in this table.
HDDs (15K RPM)	
UCS-HD900G15K12N=	900 GB 12G SAS 15K RPM SFF HDD
UCS-HD300G15K12N=	300 GB 12G SAS 15K RPM SFF HDD
UCS-HD600G15K12N=	600 GB 12G SAS 15K RPM SFF HDD
HDDs (10K RPM)	
UCS-HD300G10K12N=	300 GB 12G SAS 10K RPM SFF HDD
UCS-HD600G10K12N=	600 GB 12G SAS 10K RPM SFF HDD
UCS-HD12TB10K12N=	1.2 TB 12G SAS 10K RPM SFF HDD
UCS-HD18TB10K4KN=	1.8 TB 12G SAS 10K RPM SFF HDD (4K)
UCS-HD24TB10K4KN	2.4 TB 12G SAS 10K RPM SFF HDD (4K)
Enterprise Performance SAS/SAT	A SSDs (High endurance, supports up to 10X or 3X DWPD (drive writes per
UCS-SD19T63X-EP=	1.9 TB 2.5in Enterprise performance 6GSATA SSD(3X endurance)
UCS-SD960G63X-EP=	960 GB 2.5in Enterprise performance 6GSATA SSD(3X endurance)
UCS-SD480G63X-EP=	480 GB 2.5in Enterprise Performance 6GSATA SSD(3X endurance)
UCS-SD19TM3X-EP=	1.9 B 2.5in Enterprise performance 6GSATA SSD(3X endurance)
UCS-SD480GM3X-EP=	480 GB 2.5in Enterprise Performance 6GSATA SSD(3X endurance)
UCS-SD960GM3X-EP=	960 GB 2.5in Enterprise performance 6GSATA SSD(3X endurance)
UCS-SD800GK3X-EP=	800 GB 2.5in Enterprise Performance 12G SAS SSD(3X endurance)
UCS-SD16TK3X-EP=	1.6 TB 2.5in Enterprise Performance 12G SAS SSD(3X endurance)
UCS-SD32TK3X-EP=	3.2 TB 2.5in Enterprise Performance 12G SAS SSD(3X endurance)
Enterprise Value SAS/SATA SSD	s (Low endurance, supports up to 1X DWPD (drive writes per day))
UCS-SD38T6I1X-EV=	3.8 TB 2.5 inch Enterprise Value 6G SATA SSD
UCS-SD960G6I1X-EV=	960 GB 2.5 inch Enterprise Value 6G SATA SSD
UCS-SD480G6I1X-EV=	480 GB 2.5 inch Enterprise Value 6G SATA SSD
UCS-SD960G61X-EV=	960 GB 2.5 inch Enterprise Value 6G SATA SSD

Table 35	Spare Parts	(continued)
----------	-------------	-------------

UCS-SD19T61X-EV=1.9 TB 2.5 inch Enterprise Value 6G SATA SSDUCS-SD38T61X-EV=3.8 TB 2.5 inch Enterprise Value 6G SATA SSDUCS-SD120GM1X-EV=120 GB 2.5 inch Enterprise Value 6G SATA SSDUCS-SD240GM1X-EV=240 GB 2.5 inch Enterprise Value 6G SATA SSDUCS-SD480GM1X-EV=480 GB 2.5 inch Enterprise Value 6G SATA SSDUCS-SD480GM1X-EV=960 GB 2.5 inch Enterprise Value 6G SATA SSDUCS-SD16TM1X-EV=1.6 TB 2.5 inch Enterprise Value 6G SATA SSDUCS-SD19TM1X-EV=1.9 TB 2.5 inch Enterprise Value 6G SATA SSDUCS-SD19TM1X-EV=3.8 TB 2.5 inch Enterprise Value 6G SATA SSDUCS-SD38TM1X-EV=3.8 TB 2.5 inch Enterprise Value 6G SATA SSDUCS-SD40GK1X-EV=960 GB 2.5 inch Enterprise Value 12G SAS SSDUCS-SD40GK1X-EV=7.6 TB 2.5 inch Enterprise Value 12G SAS SSDUCS-SD40GK1X-EV=7.6 TB 2.5 inch Enterprise Value 12G SAS SSDUCS-SD40GK1X-EV=7.6 TB 2.5 inch Enterprise Value 12G SAS SSDUCS-SD40GG15NK1X-EV=7.6 TB 2.5 inch Enterprise Value 12G SAS SSDUCS-SD40GG15NK9=1.8 TB 12G SAS 10K RPM SFF HDD (4K format, SED)UCS-HD12T10NK9=1.2 TB 12G SAS 10K RPM SFF HDD (4K format, SED)UCS-SD40GGBKNK9=960GB Enterprise Value SAS SSD (1X FWPD, SED)UCS-SD40GGBKNK9=960GB Enterprise Value SAS SSD (1X FWPD, SED)UCS-SD38TBKNK9=3.8 TB Enterprise Value SATA SSD (1X, SED)UCS-SD40GGBM2NK9=	Product ID (PID)	PID Description
UCS-SD120GM1X-EV=120 GB 2.5 inch Enterprise Value 6G SATA SSDUCS-SD480GM1X-EV=240 GB 2.5 inch Enterprise Value 6G SATA SSDUCS-SD480GM1X-EV=480 GB 2.5 inch Enterprise Value 6G SATA SSDUCS-SD960GM1X-EV=960 GB 2.5 inch Enterprise Value 6G SATA SSDUCS-SD16TM1X-EV=1.6 TB 2.5 inch Enterprise Value 6G SATA SSDUCS-SD19TM1X-EV=1.9 TB 2.5 inch Enterprise Value 6G SATA SSDUCS-SD38TM1X-EV=3.8 TB 2.5 inch Enterprise Value 6G SATA SSDUCS-SD40GK1X-EV=960 GB 2.5 inch Enterprise Value 6G SATA SSDUCS-SD76TM1X-EV=1.9 TB 2.5 inch Enterprise Value 6G SATA SSDUCS-SD40GK1X-EV=960 GB 2.5 inch Enterprise Value 2G SAS SSDUCS-SD40GK1X-EV=960 GB 2.5 inch Enterprise Value 12G SAS SSDUCS-SD40GK1X-EV=960 GB 2.5 inch Enterprise Value 12G SAS SSDUCS-SD40GK1X-EV=1.9 TB 2.5 inch Enterprise Value 12G SAS SSDUCS-SD40TK1X-EV=1.9 TB 2.5 inch Enterprise Value 12G SAS SSDUCS-SD76TK1X-EV=7.6 TB 2.5 inch Enterprise Value 12G SAS SSDUCS-SD76TK1X-EV=7.6 TB 2.5 inch Enterprise Value 12G SAS SSDUCS-SD76TG1X-EV=7.6 TB 2.5 inch Enterprise Value 6G SATA SSDUCS-SD76TG1X-EV=7.6 TB 2.5 inch Enterprise Value 6G SATA SSDUCS-HD12T10NK9=1.2 TB 12G SAS 10K RPM SFF HDD (4K format, SED)UCS-HD12T10NK9=1.2 TB 12G SAS 10K RPM SFF HDD (SED)UCS-SD800GBKNK9=800GB Enterprise Value SAS SSD (1X FWPD, SED)UCS-SD800GBKNK9=3.8 TB Enterprise Value SATA SSD (1X, SED)UCS-SD807GBMNK9=3.8 TB Enterprise Value SATA SSD (1X, SED)UCS-SD76TBEM2NK9=3.8 TB En	UCS-SD19T61X-EV=	1.9 TB 2.5 inch Enterprise Value 6G SATA SSD
UCS-SD240GM1X-EV=240 GB 2.5 inch Enterprise Value 6G SATA SSDUCS-SD480GM1X-EV=480 GB 2.5 inch Enterprise Value 6G SATA SSDUCS-SD960GM1X-EV=960 GB 2.5 inch Enterprise Value 6G SATA SSDUCS-SD16TM1X-EV=1.6 TB 2.5 inch Enterprise Value 6G SATA SSDUCS-SD19TM1X-EV=1.9 TB 2.5 inch Enterprise Value 6G SATA SSDUCS-SD38TM1X-EV=3.8 TB 2.5 inch Enterprise Value 6G SATA SSDUCS-SD76TM1X-EV=7.6 TB 2.5 inch Enterprise Value 6G SATA SSDUCS-SD960GK1X-EV=960 GB 2.5 inch Enterprise Value 12G SAS SSDUCS-SD976TM1X-EV=1.9 TB 2.5 inch Enterprise Value 12G SAS SSDUCS-SD976TM1X-EV=3.8 TB 2.5 inch Enterprise Value 12G SAS SSDUCS-SD19TK1X-EV=1.9 TB 2.5 inch Enterprise Value 12G SAS SSDUCS-SD19TK1X-EV=7.6 TB 2.5 inch Enterprise Value 12G SAS SSDUCS-SD76TK1X-EV=7.6 TB 2.5 inch Enterprise Value 12G SAS SSDUCS-SD76T61X-EV=7.6 TB 2.5 inch Enterprise Value 12G SAS SSDUCS-SD76T61X-EV=7.6 TB 2.5 inch Enterprise Value 12G SAS SSDUCS-HD18T10NK9=1.2 TB 12G SAS 10K RPM SFF HDD (4K format, SED)UCS-HD18T10NK9=1.2 TB 12G SAS 10K RPM SFF HDD (5ED)UCS-SD800GBKNK9=800GB Enterprise Value SAS SSD (1X FWPD, SED)UCS-SD800GBKNK9=960GB Enterprise Value SAS SSD (1X FWPD, SED)UCS-SD38TBKNK9=3.8TB Enterprise Value SATA SSD (1X, SED)UCS-SD38TBEM2NK9=3.8TB Enterprise Value SATA SSD (1X, SED)UCS-SD76TBEM2NK9=7.6TB Enterprise Value SATA SSD (1X, SED)UCS-SD76TBEM2NK9=3.8TB Enterprise Value SATA SSD (1X, SED)UCS-SD76TBEM2NK9=3.8TB Enter	UCS-SD38T61X-EV=	3.8 TB 2.5 inch Enterprise Value 6G SATA SSD
UCS-SD480GM1X-EV=480 GB 2.5 inch Enterprise Value 6G SATA SSDUCS-SD960GM1X-EV=960 GB 2.5 inch Enterprise Value 6G SATA SSDUCS-SD16TM1X-EV=1.6 TB 2.5 inch Enterprise Value 6G SATA SSDUCS-SD19TM1X-EV=1.9 TB 2.5 inch Enterprise Value 6G SATA SSDUCS-SD38TM1X-EV=3.8 TB 2.5 inch Enterprise Value 6G SATA SSDUCS-SD76TM1X-EV=7.6T B 2.5 inch Enterprise Value 6G SATA SSDUCS-SD960GK1X-EV=960 GB 2.5 inch Enterprise Value 12G SAS SSDUCS-SD960GK1X-EV=960 GB 2.5 inch Enterprise Value 12G SAS SSDUCS-SD19TK1X-EV=1.9 TB 2.5 inch Enterprise Value 12G SAS SSDUCS-SD76TK1X-EV=3.8 TB 2.5 inch Enterprise Value 12G SAS SSDUCS-SD76TK1X-EV=7.6 TB 2.5 inch Enterprise Value 12G SAS SSDUCS-SD76TK1X-EV=1.8 TB 12G SAS 10K RPM SFF HDD (4K format, SED)UCS-HD18T10NK9=1.8 TB 12G SAS 10K RPM SFF HDD (5ED)UCS-SD800GBKNK9=800GB Enterprise Value SAS SSD (1X FWPD, SED)UCS-SD960GBKNK9=960GB Enterprise Value SAS SSD (1X FWPD, SED)UCS-SD38TBKNK9=3.8 TB Enterprise Value SATA SSD (1X, SED)UCS-SD76TBEM2NK9=3.8 TB Enterprise value SATA SSD (1X, SED)UCS-SD76TBEM2NK9=7.6 TB Enterprise Value SATA SSD (1X, SED)UCS-SD76TBEM2NK9=3.8 TB Enterprise value SATA SSD (1X, SED)UCS-SD76TBEM2NK9=7.6 TB En	UCS-SD120GM1X-EV=	120 GB 2.5 inch Enterprise Value 6G SATA SSD
UCS-SD960GM1X-EV=960 GB 2.5 inch Enterprise Value 6G SATA SSDUCS-SD16TM1X-EV=1.6 TB 2.5 inch Enterprise Value 6G SATA SSDUCS-SD19TM1X-EV=1.9 TB 2.5 inch Enterprise Value 6G SATA SSDUCS-SD38TM1X-EV=3.8 TB 2.5 inch Enterprise Value 6G SATA SSDUCS-SD76TM1X-EV=7.6 T B 2.5 inch Enterprise Value 6G SATA SSDUCS-SD960GK1X-EV=960 GB 2.5 inch Enterprise Value 12G SAS SSDUCS-SD960GK1X-EV=960 GB 2.5 inch Enterprise Value 12G SAS SSDUCS-SD19TK1X-EV=1.9 TB 2.5 inch Enterprise Value 12G SAS SSDUCS-SD19TK1X-EV=3.8 TB 2.5 inch Enterprise Value 12G SAS SSDUCS-SD38TK1X-EV=3.8 TB 2.5 inch Enterprise Value 12G SAS SSDUCS-SD76TK1X-EV=7.6 TB 2.5 inch Enterprise Value 12G SAS SSDUCS-SD76TK1X-EV=7.6 TB 2.5 inch Enterprise Value 12G SAS SSDUCS-SD76T61X-EV=7.6 TB 2.5 inch Enterprise Value 6G SATA SSDUCS-SD76T61X-EV=7.6 TB 2.5 inch Enterprise Value 6G SATA SSDUCS-HD18T10NK9=1.2 TB 12G SAS 10K RPM SFF HDD (4K format, SED)UCS-HD12T10NK9=1.2 TB 12G SAS 10K RPM SFF HDD (5ED)UCS-SD800GBKNK9=800GB Enterprise Performance SAS SSD (1X FWPD, SED)UCS-SD960GBKNK9=960GB Enterprise Value SATA SSD (1X, SED)UCS-SD960GBN2NK9=960GB Enterprise value SATA SSD (1X, SED)UCS-SD76TEM2NK9=3.8TB Enterprise value SATA SSD (1X, SED)UCS-SD76TBEM2NK9=7.6TB Enterp	UCS-SD240GM1X-EV=	240 GB 2.5 inch Enterprise Value 6G SATA SSD
UCS-SD16TM1X-EV=1.6 TB 2.5 inch Enterprise Value 6G SATA SSDUCS-SD19TM1X-EV=1.9 TB 2.5 inch Enterprise Value 6G SATA SSDUCS-SD38TM1X-EV=3.8 TB 2.5 inch Enterprise Value 6G SATA SSDUCS-SD76TM1X-EV=7.6T B 2.5 inch Enterprise Value 6G SATA SSDUCS-SD76TM1X-EV=960 GB 2.5 inch Enterprise Value 12G SAS SSDUCS-SD19TK1X-EV=960 GB 2.5 inch Enterprise Value 12G SAS SSDUCS-SD19TK1X-EV=1.9 TB 2.5 inch Enterprise Value 12G SAS SSDUCS-SD38TK1X-EV=3.8 TB 2.5 inch Enterprise Value 12G SAS SSDUCS-SD76TK1X-EV=7.6 TB 2.5 inch Enterprise Value 12G SAS SSDUCS-SD76TK1X-EV=7.6 TB 2.5 inch Enterprise Value 12G SAS SSDUCS-SD76T61X-EV=7.6 TB 2.5 inch Enterprise Value 12G SAS SSDUCS-SD76T61X-EV=7.6 TB 2.5 inch Enterprise Value 12G SAS SSDUCS-SD76T61X-EV=7.6 TB 2.5 inch Enterprise Value 6G SATA SSDUCS-SD15TK1X-EV=1.8 TB 12G SAS 10K RPM SFF HDD (4K format, SED)UCS-HD18T10NK9=1.2 TB 12G SAS 10K RPM SFF HDD (5ED)UCS-HD12T10NK9=1.2 TB 12G SAS 15K RPM SFF HDD (SED)UCS-SD800GBKNK9=960GB Enterprise Value SAS SSD (1X FWPD, SED)UCS-SD38TBKNK9=3.8 TB Enterprise Value SATA SSD (1X, SED)UCS-SD38TBEM2NK9=3.8 TB Enterprise value SATA SSD (1X, SED)UCS-SD76TBEM2NK9=7.6 TB Enterprise value SATA SSD (1X, SED)UCS-NVMEXPB-I375=375GB 2.5 in Intel® Opta	UCS-SD480GM1X-EV=	480 GB 2.5 inch Enterprise Value 6G SATA SSD
UCS-SD19TM1X-EV=1.9 TB 2.5 inch Enterprise Value 6G SATA SSDUCS-SD38TM1X-EV=3.8 TB 2.5 inch Enterprise Value 6G SATA SSDUCS-SD76TM1X-EV=7.6 T B 2.5 inch Enterprise Value 6G SATA SSDUCS-SD960GK1X-EV=960 GB 2.5 inch Enterprise Value 12G SAS SSDUCS-SD19TK1X-EV=1.9 TB 2.5 inch Enterprise Value 12G SAS SSDUCS-SD38TK1X-EV=3.8 TB 2.5 inch Enterprise Value 12G SAS SSDUCS-SD38TK1X-EV=3.8 TB 2.5 inch Enterprise Value 12G SAS SSDUCS-SD38TK1X-EV=7.6 TB 2.5 inch Enterprise Value 12G SAS SSDUCS-SD15TK1X-EV=7.6 TB 2.5 inch Enterprise Value 12G SAS SSDUCS-SD15TK1X-EV=7.6 TB 2.5 inch Enterprise Value 12G SAS SSDUCS-SD15TK1X-EV=7.6 TB 2.5 inch Enterprise Value 6G SATA SSDSelf-Encrypted Drives (SED)1.8 TB 12G SAS 10K RPM SFF HDD (4K format, SED)UCS-HD18T10NK9=1.8 TB 12G SAS 10K RPM SFF HDD (SED)UCS-HD600G15NK9=600GB 12G SAS 15K RPM SFF HDD (SED)UCS-SD800GBKNK9=960GB Enterprise Performance SAS SSD (3X FWPD, SED)UCS-SD38TBKNK9=3.8 TB Enterprise Value SAT SSD (1X, FWPD, SED)UCS-SD38TBKNK9=3.8 TB Enterprise value SATA SSD (1X, SED)UCS-SD38TBEM2NK9=3.8 TB Enterprise value SATA SSD (1X, SED)UCS-SD76TBEM2NK9=7.6 TB Enterprise value SATA SSD (1X, SED)UCS-SD76TBEM2NK9=7.6 TB Enterprise value SATA SSD (1X, SED)UCS-SD76TBEM2NK9=7.6 TB Enterprise value SATA SSD (1X, SED)UCS-SD76TBEM2NK9=3.8 TB Enterprise value SATA SSD (1X, SED)UCS-SD76TBEM2NK9=7.6 TB Enterprise value SATA SSD (1X, SED)PCle/NVME SFF (2.5-inch) SFF- </td <td>UCS-SD960GM1X-EV=</td> <td>960 GB 2.5 inch Enterprise Value 6G SATA SSD</td>	UCS-SD960GM1X-EV=	960 GB 2.5 inch Enterprise Value 6G SATA SSD
UCS-SD38TM1X-EV=3.8 TB 2.5 inch Enterprise Value 6G SATA SSDUCS-SD76TM1X-EV=7.6T B 2.5 inch Enterprise Value 6G SATA SSDUCS-SD960GK1X-EV=960 GB 2.5 inch Enterprise Value 12G SAS SSDUCS-SD19TK1X-EV=1.9 TB 2.5 inch Enterprise Value 12G SAS SSDUCS-SD38TK1X-EV=3.8 TB 2.5 inch Enterprise Value 12G SAS SSDUCS-SD76TK1X-EV=7.6 TB 2.5 inch Enterprise Value 12G SAS SSDUCS-SD76TK1X-EV=7.6 TB 2.5 inch Enterprise Value 12G SAS SSDUCS-SD76T61X-EV=7.6 TB 2.5 inch Enterprise Value 12G SAS SSDUCS-SD76T61X-EV=7.6 TB 2.5 inch Enterprise Value 12G SAS SSDUCS-SD76T61X-EV=7.6 TB 2.5 inch Enterprise Value 6G SATA SSDSelf-Encrypted Drives (SED)1.2 TB 12G SAS 10K RPM SFF HDD (4K format, SED)UCS-HD18T10NK9=1.2 TB 12G SAS 10K RPM SFF HDD (SED)UCS-HD600G15NK9=600GB 12G SAS 15K RPM SFF HDD (SED)UCS-SD800GBKNK9=960GB Enterprise Value SAS SSD (1X FWPD, SED)UCS-SD38TBKNK9=3.8 TB Enterprise Value SAS SSD (1X, SED)UCS-SD38TBEM2NK9=3.8 TB Enterprise value SATA SSD (1X, SED)UCS-SD76TBEM2NK9=3.8 TB Enterprise value SATA SSD (1X, SED)UCS-SD76TBEM2NK9=7.6 TB Enterprise value SATA SSD (1X, SED)UCS-SD76TBEM2NK9=3.8 TB Enterprise value SATA SSD (1X, SED)UCS-SD76TBEM2NK9=7.6 TB Enterprise value SATA SSD (1X, SED)PCIe/NVME SFF (2.5-inch) SFF-Iter	UCS-SD16TM1X-EV=	1.6 TB 2.5 inch Enterprise Value 6G SATA SSD
UCS-SD76TM1X-EV=7.6T B 2.5 inch Enterprise Value 6G SATA SSDUCS-SD960GK1X-EV=960 GB 2.5 inch Enterprise Value 12G SAS SSDUCS-SD19TK1X-EV=1.9 TB 2.5 inch Enterprise Value 12G SAS SSDUCS-SD38TK1X-EV=3.8 TB 2.5 inch Enterprise Value 12G SAS SSDUCS-SD76TK1X-EV=7.6 TB 2.5 inch Enterprise Value 12G SAS SSDUCS-SD15TK1X-EV=7.6 TB 2.5 inch Enterprise Value 12G SAS SSDUCS-SD76T61X-EV=7.6 TB 2.5 inch Enterprise Value 12G SAS SSDUCS-SD76T61X-EV=7.6 TB 2.5 inch Enterprise Value 6G SATA SSDSelf-Encrypted Drives (SED)UCS-HD18T10NK9=1.8TB 12G SAS 10K RPM SFF HDD (4K format, SED)UCS-HD12T10NK9=1.2 TB 12G SAS 10K RPM SFF HDD (SED)UCS-SD800GBKNK9=800GB Enterprise Value SAS SSD (3X FWPD, SED)UCS-SD38TBKNK9=3.8TB Enterprise Value SAS SSD (1X FWPD, SED)UCS-SD38TBENNK9=3.8TB Enterprise value SATA SSD (1X, SED)UCS-SD38TBEM2NK9=3.8TB Enterprise value SATA SSD (1X, SED)UCS-SD38TBEM2NK9=3.8TB Enterprise value SATA SSD (1X, SED)UCS-SD76TBEM2NK9=7.6TB Enterprise value SATA SSD (1X, SED)UCS-SD76TBEM2NK9=7.6TB Enterprise value SATA SSD (1X, SED)UCS-SD76TBEM2NK9=7.6TB Enterprise value SATA SSD (1X, SED)UCS-SD76TBEM2NK9=3.8TG Enterprise value SATA SSD (1X, SED)UCS-SD76TBEM2NK9=7.6TB Enterprise value SATA SSD (1X, SED)UCS-SD76TBEM2NK9=7.6TB Enterprise value SATA SSD (1X, SED)UCS-NVMEXPB-1375=375GB 2.5in Intel® Optane <sup>™</sup> NVME Extreme Performance SSD	UCS-SD19TM1X-EV=	1.9 TB 2.5 inch Enterprise Value 6G SATA SSD
UCS-SD960GK1X-EV=960 GB 2.5 inch Enterprise Value 12G SAS SSDUCS-SD19TK1X-EV=1.9 TB 2.5 inch Enterprise Value 12G SAS SSDUCS-SD38TK1X-EV=3.8 TB 2.5 inch Enterprise Value 12G SAS SSDUCS-SD76TK1X-EV=7.6 TB 2.5 inch Enterprise Value 12G SAS SSDUCS-SD15TK1X-EV=15.3 TB 2.5 inch Enterprise Value 12G SAS SSDUCS-SD15TK1X-EV=7.6 TB 2.5 inch Enterprise Value 12G SAS SSDUCS-SD76T61X-EV=7.6 TB 2.5 inch Enterprise Value 6G SATA SSDSelf-Encrypted Drives (SED)1.8 TB 12G SAS 10K RPM SFF HDD (4K format, SED)UCS-HD12T10NK9=1.2 TB 12G SAS 10K RPM SFF HDD (SED)UCS-HD600G15NK9=600GB 12G SAS 15K RPM SFF HDD (SED)UCS-SD800GBKNK9=800GB Enterprise Performance SAS SSD (3X FWPD, SED)UCS-SD960GBKNK9=960GB Enterprise Value SAS SSD (1X FWPD, SED)UCS-SD38TBKNK9=3.8 TB Enterprise value SATA SSD (1X, SED)UCS-SD38TBEM2NK9=3.8 TB Enterprise value SATA SSD (1X, SED)UCS-SD76TBEM2NK9=7.6 TB Enterprise value SATA SSD (1X, SED)UCS-SD76TBEM2NK9=3.8 TB Enterprise value SATA SSD (1X, SED)UCS-SD76TBEM2NK9=7.6 TB Enterprise value SATA SSD (1X, SED)UCS-SD76TBEM2NK9=7.6 TB Enterprise value SATA SSD (1X, SED)UCS-NVME SFF (2.5-Inch) SFF HV375GB 2.5 in Intel® Optane <sup>™</sup> NVMe Extreme Performance SSD	UCS-SD38TM1X-EV=	3.8 TB 2.5 inch Enterprise Value 6G SATA SSD
UCS-SD19TK1X-EV=1.9 TB 2.5 inch Enterprise Value 12G SAS SSDUCS-SD38TK1X-EV=3.8 TB 2.5 inch Enterprise Value 12G SAS SSDUCS-SD76TK1X-EV=7.6 TB 2.5 inch Enterprise Value 12G SAS SSDUCS-SD15TK1X-EV=15.3 TB 2.5 inch Enterprise Value 12G SAS SSDUCS-SD76T61X-EV=7.6 TB 2.5 inch Enterprise Value 6G SATA SSDSelf-Encrypted Drives (SED)UCS-HD18T10NK9=UCS-HD18T10NK9=1.8TB 12G SAS 10K RPM SFF HDD (4K format, SED)UCS-HD18T10NK9=1.2 TB 12G SAS 10K RPM SFF HDD (SED)UCS-HD600G15NK9=600GB 12G SAS 15K RPM SFF HDD (SED)UCS-SD800GBKNK9=800GB Enterprise Performance SAS SSD (3X FWPD, SED)UCS-SD800GBKNK9=960GB Enterprise Value SATA SSD (1X FWPD, SED)UCS-SD960GBKNK9=3.8TB Enterprise value SATA SSD (1X, SED)UCS-SD960GBM2NK9=960GB Enterprise value SATA SSD (1X, SED)UCS-SD76TBEM2NK9=3.8TB Enterprise value SATA SSD (1X, SED)UCS-SD76TBEM2NK9=7.6TB Enterprise value SATA SSD (1X, SED)UCS-SD76TBEM2NK9=3.8TB Enterprise value SATA SSD (1X, SED)UCS-SD76TBEM2NK9=7.6TB Enterprise value SATA SSD (1X, SED)UCS-NVME SFF (2.5-inch) SFF trivesUCSC-NVME SFF (2.5-inch) SFF trives	UCS-SD76TM1X-EV=	7.6T B 2.5 inch Enterprise Value 6G SATA SSD
UCS-SD38TK1X-EV=3.8 TB 2.5 inch Enterprise Value 12G SAS SSDUCS-SD76TK1X-EV=7.6 TB 2.5 inch Enterprise Value 12G SAS SSDUCS-SD15TK1X-EV=15.3 TB 2.5 inch Enterprise Value 12G SAS SSDUCS-SD76T61X-EV=7.6 TB 2.5 inch Enterprise Value 6G SATA SSDSelf-Encrypted Drives (SED)UCS-HD18T10NK9=1.8TB 12G SAS 10K RPM SFF HDD (4K format, SED)UCS-HD12T10NK9=1.2 TB 12G SAS 10K RPM SFF HDD (SED)UCS-HD600G15NK9=600GB 12G SAS 15K RPM SFF HDD (SED)UCS-SD800GBKNK9=800GB Enterprise Performance SAS SSD (3X FWPD, SED)UCS-SD800GBKNK9=960GB Enterprise Value SAS SSD (1X FWPD, SED)UCS-SD960GBM2NK9=960GB Enterprise Value SAS SSD (1X FWPD, SED)UCS-SD38TBEM2NK9=3.8TB Enterprise value SATA SSD (1X, SED)UCS-SD76TBEM2NK9=7.6TB Enterprise value SATA SSD (1X, SED)UCS-SD76TBEM2NK9=7.6TB Enterprise value SATA SSD (1X, SED)UCS-SD76TBEM2NK9=3.8TB Enterprise value SATA SSD (1X, SED)UCS-NVMEXPB-I375=375GB 2.5in Intel® Optane™ NVMe Extreme Performance SSD	UCS-SD960GK1X-EV=	960 GB 2.5 inch Enterprise Value 12G SAS SSD
UCS-SD76TK1X-EV=7.6 TB 2.5 inch Enterprise Value 12G SAS SSDUCS-SD15TK1X-EV=15.3 TB 2.5 inch Enterprise Value 12G SAS SSDUCS-SD76T61X-EV=7.6 TB 2.5 inch Enterprise Value 6G SATA SSDSelf-Encrypted Drives (SED)UCS-HD18T10NK9=1.8TB 12G SAS 10K RPM SFF HDD (4K format, SED)UCS-HD12T10NK9=1.2 TB 12G SAS 10K RPM SFF HDD (SED)UCS-HD600G15NK9=600GB 12G SAS 15K RPM SFF HDD (SED)UCS-SD800GBKNK9=800GB Enterprise Performance SAS SSD (3X FWPD, SED)UCS-SD960GBKNK9=960GB Enterprise Value SAS SSD (1X FWPD, SED)UCS-SD960GBM2NK9=960GB Enterprise value SATA SSD (1X, SED)UCS-SD76TBEM2NK9=3.8TB Enterprise value SATA SSD (1X, SED)UCS-SD76TBEM2NK9=7.6TB Enterprise value SATA SSD (1X, SED)UCS-SD76TBEM2NK9=3.8TB Enterprise value SATA SSD (1X, SED)UCS-SD76TBEM2NK9=3.8TB Enterprise value SATA SSD (1X, SED)UCS-SD76TBEM2NK9=3.8TB Enterprise value SATA SSD (1X, SED)PCle/NVMe SFF (2.5-inch) SFF-ives375GB 2.5in Intel® Optane™ NVMe Extreme Performance SSD	UCS-SD19TK1X-EV=	1.9 TB 2.5 inch Enterprise Value 12G SAS SSD
UCS-SD15TK1X-EV=15.3 TB 2.5 inch Enterprise Value 12G SAS SSDUCS-SD76T61X-EV=7.6 TB 2.5 inch Enterprise Value 6G SATA SSDSelf-Encrypted Drives (SED)UCS-HD18T10NK9=1.8TB 12G SAS 10K RPM SFF HDD (4K format, SED)UCS-HD12T10NK9=1.2 TB 12G SAS 10K RPM SFF HDD (SED)UCS-HD600G15NK9=600GB 12G SAS 15K RPM SFF HDD (SED)UCS-SD800GBKNK9=800GB Enterprise Performance SAS SSD (3X FWPD, SED)UCS-SD960GBKNK9=960GB Enterprise Value SAS SSD (1X FWPD, SED)UCS-SD960GBM2NK9=3.8TB Enterprise Value SATA SSD (1X, SED)UCS-SD960GBM2NK9=3.8TB Enterprise value SATA SSD (1X, SED)UCS-SD960GBM2NK9=7.6TB Enterprise value SATA SSD (1X, SED)UCS-SD76TBEM2NK9=7.6TB Enterprise value SATA SSD (1X, SED)UCS-SD76TBEM2NK9=7.6TB Enterprise value SATA SSD (1X, SED)PCle/NVMe SFF (2.5-inch) SFF trvesUCSC-NVMEXPB-I375=UCSC-NVMEXPB-I375=375GB 2.5in Intel® Optane™ NVMe Extreme Performance SSD	UCS-SD38TK1X-EV=	3.8 TB 2.5 inch Enterprise Value 12G SAS SSD
UCS-SD76T61X-EV=7.6 TB 2.5 inch Enterprise Value 6G SATA SSDSelf-Encrypted Drives (SED)1.8TB 12G SAS 10K RPM SFF HDD (4K format, SED)UCS-HD18T10NK9=1.2 TB 12G SAS 10K RPM SFF HDD (SED)UCS-HD12T10NK9=600GB 12G SAS 15K RPM SFF HDD (SED)UCS-HD600G15NK9=600GB Enterprise Performance SAS SSD (3X FWPD, SED)UCS-SD800GBKNK9=960GB Enterprise Value SAS SSD (1X FWPD, SED)UCS-SD960GBKNK9=3.8TB Enterprise Value SAS SSD (1X FWPD, SED)UCS-SD960GBM2NK9=960GB Enterprise value SATA SSD (1X, SED)UCS-SD960GBM2NK9=960GB Enterprise value SATA SSD (1X, SED)UCS-SD76TBEM2NK9=3.8TB Enterprise value SATA SSD (1X, SED)UCS-SD76TBEM2NK9=7.6TB Enterprise value SATA SSD (1X, SED)PCle/NVMe SFF (2.5-inch) SFF drivesUCSC-NVMEXPB-I375=UCSC-NVMEXPB-I375=375GB 2.5in Intel® Optane <sup>™</sup> NVMe Extreme Performance SSD	UCS-SD76TK1X-EV=	7.6 TB 2.5 inch Enterprise Value 12G SAS SSD
Self-Encrypted Drives (SED)UCS-HD18T10NK9=1.8TB 12G SAS 10K RPM SFF HDD (4K format, SED)UCS-HD12T10NK9=1.2 TB 12G SAS 10K RPM SFF HDD (SED)UCS-HD600G15NK9=600GB 12G SAS 15K RPM SFF HDD (SED)UCS-SD800GBKNK9=800GB Enterprise Performance SAS SSD (3X FWPD, SED)UCS-SD960GBKNK9=960GB Enterprise Value SAS SSD (1X FWPD, SED)UCS-SD960GBM2NK9=960GB Enterprise Value SAS SSD (1X FWPD, SED)UCS-SD960GBM2NK9=960GB Enterprise value SATA SSD (1X, SED)UCS-SD960GBM2NK9=960GB Enterprise value SATA SSD (1X, SED)UCS-SD76TBEM2NK9=3.8TB Enterprise value SATA SSD (1X, SED)PCle/NVMe SFF (2.5-inch) SFF drivesUCSC-NVMEXPB-I375=UCSC-NVMEXPB-I375=375GB 2.5in Intel® Optane™ NVMe Extreme Performance SSD	UCS-SD15TK1X-EV=	15.3 TB 2.5 inch Enterprise Value 12G SAS SSD
UCS-HD18T10NK9=1.8TB 12G SAS 10K RPM SFF HDD (4K format, SED)UCS-HD12T10NK9=1.2 TB 12G SAS 10K RPM SFF HDD (SED)UCS-HD600G15NK9=600GB 12G SAS 15K RPM SFF HDD (SED)UCS-SD800GBKNK9=800GB Enterprise Performance SAS SSD (3X FWPD, SED)UCS-SD960GBKNK9=960GB Enterprise Value SAS SSD (1X FWPD, SED)UCS-SD38TBKNK9=3.8TB Enterprise Value SAS SSD (1X FWPD, SED)UCS-SD38TBKNK9=960GB Enterprise Value SAS SSD (1X, SED)UCS-SD38TBEM2NK9=3.8TB Enterprise value SATA SSD (1X, SED)UCS-SD76TBEM2NK9=7.6TB Enterprise value SATA SSD (1X, SED)UCS-SD76TBEM2NK9=375GB 2.5in Intel® Optane™ NVMe Extreme Performance SSD	UCS-SD76T61X-EV=	7.6 TB 2.5 inch Enterprise Value 6G SATA SSD
UCS-HD12T10NK9=1.2 TB 12G SAS 10K RPM SFF HDD (SED)UCS-HD600G15NK9=600GB 12G SAS 15K RPM SFF HDD (SED)UCS-SD800GBKNK9=800GB Enterprise Performance SAS SSD (3X FWPD, SED)UCS-SD960GBKNK9=960GB Enterprise Value SAS SSD (1X FWPD, SED)UCS-SD38TBKNK9=3.8TB Enterprise Value SAS SSD (1X FWPD, SED)UCS-SD960GBM2NK9=960GB Enterprise value SATA SSD (1X, SED)UCS-SD960GBM2NK9=960GB Enterprise value SATA SSD (1X, SED)UCS-SD960GBM2NK9=960GB Enterprise value SATA SSD (1X, SED)UCS-SD76TBEM2NK9=3.8TB Enterprise value SATA SSD (1X, SED)UCS-SD76TBEM2NK9=7.6TB Enterprise value SATA SSD (1X, SED)PCle/NVMe SFF (2.5-inch) SFF drivesUCSC-NVMEXPB-I375=375GB 2.5in Intel® Optane™ NVMe Extreme Performance SSD	Self-Encrypted Drives (SED)	
UCS-HD600G15NK9=600GB 12G SAS 15K RPM SFF HDD (SED)UCS-SD800GBKNK9=800GB Enterprise Performance SAS SSD (3X FWPD, SED)UCS-SD960GBKNK9=960GB Enterprise Value SAS SSD (1X FWPD, SED)UCS-SD38TBKNK9=3.8TB Enterprise Value SAS SSD (1X FWPD, SED)UCS-SD960GBM2NK9=960GB Enterprise value SATA SSD (1X, SED)UCS-SD960GBM2NK9=960GB Enterprise value SATA SSD (1X, SED)UCS-SD960GBM2NK9=960GB Enterprise value SATA SSD (1X, SED)UCS-SD76TBEM2NK9=3.8TB Enterprise value SATA SSD (1X, SED)UCS-SD76TBEM2NK9=7.6TB Enterprise value SATA SSD (1X, SED)PCIe/NVMe SFF (2.5-inch) SFF drivesUCSC-NVMEXPB-I375=UCSC-NVMEXPB-I375=375GB 2.5in Intel® Optane™ NVMe Extreme Performance SSD	UCS-HD18T10NK9=	1.8TB 12G SAS 10K RPM SFF HDD (4K format, SED)
UCS-SD800GBKNK9=800GB Enterprise Performance SAS SSD (3X FWPD, SED)UCS-SD960GBKNK9=960GB Enterprise Value SAS SSD (1X FWPD, SED)UCS-SD38TBKNK9=3.8TB Enterprise Value SAS SSD (1X FWPD, SED)UCS-SD960GBM2NK9=960GB Enterprise value SATA SSD (1X, SED)UCS-SD38TBEM2NK9=3.8TB Enterprise value SATA SSD (1X, SED)UCS-SD38TBEM2NK9=7.6TB Enterprise value SATA SSD (1X, SED)UCS-SD76TBEM2NK9=7.6TB Enterprise value SATA SSD (1X, SED)UCSC-NVME SFF (2.5-inch) SFF drivesUCSC-NVME SFF (2.5-inch) SFF drives	UCS-HD12T10NK9=	1.2 TB 12G SAS 10K RPM SFF HDD (SED)
UCS-SD960GBKNK9=960GB Enterprise Value SAS SSD (1X FWPD, SED)UCS-SD38TBKNK9=3.8TB Enterprise Value SAS SSD (1X FWPD, SED)UCS-SD960GBM2NK9=960GB Enterprise value SATA SSD (1X, SED)UCS-SD38TBEM2NK9=3.8TB Enterprise value SATA SSD (1X, SED)UCS-SD76TBEM2NK9=7.6TB Enterprise value SATA SSD (1X, SED)PCIe/NVMe SFF (2.5-inch) SFF drivesUCSC-NVMEXPB-I375=375GB 2.5in Intel® Optane™ NVMe Extreme Performance SSD	UCS-HD600G15NK9=	600GB 12G SAS 15K RPM SFF HDD (SED)
UCS-SD38TBKNK9=3.8TB Enterprise Value SAS SSD (1X FWPD, SED)UCS-SD960GBM2NK9=960GB Enterprise value SATA SSD (1X, SED)UCS-SD38TBEM2NK9=3.8TB Enterprise value SATA SSD (1X, SED)UCS-SD76TBEM2NK9=7.6TB Enterprise value SATA SSD (1X, SED)PCIe/NVMe SFF (2.5-inch) SFF drives375GB 2.5in Intel® Optane™ NVMe Extreme Performance SSD	UCS-SD800GBKNK9=	800GB Enterprise Performance SAS SSD (3X FWPD, SED)
UCS-SD960GBM2NK9=960GB Enterprise value SATA SSD (1X, SED)UCS-SD38TBEM2NK9=3.8TB Enterprise value SATA SSD (1X, SED)UCS-SD76TBEM2NK9=7.6TB Enterprise value SATA SSD (1X, SED)PCIe/NVMe SFF (2.5-inch) SFF drivesUCSC-NVMEXPB-I375=375GB 2.5in Intel® Optane™ NVMe Extreme Performance SSD	UCS-SD960GBKNK9=	960GB Enterprise Value SAS SSD (1X FWPD, SED)
UCS-SD38TBEM2NK9=3.8TB Enterprise value SATA SSD (1X, SED)UCS-SD76TBEM2NK9=7.6TB Enterprise value SATA SSD (1X, SED)PCIe/NVMe SFF (2.5-inch) SFF drivesUCSC-NVMEXPB-I375=375GB 2.5in Intel® Optane™ NVMe Extreme Performance SSD	UCS-SD38TBKNK9=	3.8TB Enterprise Value SAS SSD (1X FWPD, SED)
UCS-SD76TBEM2NK9=       7.6TB Enterprise value SATA SSD (1X, SED)         PCIe/NVMe SFF (2.5-inch) SFF drives         UCSC-NVMEXPB-I375=       375GB 2.5in Intel® Optane™ NVMe Extreme Performance SSD	UCS-SD960GBM2NK9=	960GB Enterprise value SATA SSD (1X, SED)
PCIe/NVMe SFF (2.5-inch) SFF drives         UCSC-NVMEXPB-I375=         375GB 2.5in Intel® Optane™ NVMe Extreme Performance SSD	UCS-SD38TBEM2NK9=	3.8TB Enterprise value SATA SSD (1X, SED)
UCSC-NVMEXPB-I375= 375GB 2.5in Intel® Optane™ NVMe Extreme Performance SSD	UCS-SD76TBEM2NK9=	7.6TB Enterprise value SATA SSD (1X, SED)
· · · · · · · · · · · · · · · · · · ·	PCIe/NVMe SFF (2.5-inch) SFF (	drives
UCSC-NVMEXP-I750= 750GB 2.5in Intel® Optane™ NVMe Extreme Perf.	UCSC-NVMEXPB-I375=	375GB 2.5in Intel® Optane™ NVMe Extreme Performance SSD
	UCSC-NVMEXP-I750=	750GB 2.5in Intel® Optane™ NVMe Extreme Perf.

Product ID (PID)	PID Description
UCS-NVMEI4-I1920=	1.9TB 2.5in U.2 Intel P5500 NVMe High Perf Medium Endurance
UCS-NVMEI4-I3840=	3.8TB 2.5in U.2 Intel P5500 NVMe High Perf Medium Endurance
UCS-NVMEI4-17680=	7.6TB 2.5in U.2 Intel P5500 NVMe High Perf Medium Endurance
UCS-NVMEI4-I1600=	1.6TB 2.5in U.2 Intel P5600 NVMe High Perf Medium Endurance
UCS-NVMEI4-I3200=	3.2TB 2.5in U.2 Intel P5600 NVMe High Perf Medium Endurance
UCS-NVMEI4-I6400=	6.4TB 2.5in U.2 Intel P5600 NVMe High Perf Medium Endurance
UCS-NVMEM6-W1600=	1.6TB 2.5in U.2 WD SN840 NVMe Extreme Perf. High Endurance
UCS-NVMEM6-W3200=	3.2TB 2.5in U.2 WD SN840 NVMe Extreme Perf. High Endurance
UCS-NVMEM6-W6400=	6.4TB 2.5in U.2 WD SN840 NVMe Extreme Perf. High Endurance
UCS-NVMEM6-W7680 =	7.6TB 2.5in U.2 WD SN840 NVMe Extreme Perf. Value Endurance
UCS-NVMEM6-W15300=	15.3TB 2.5in U.2 WD SN840 NVMe Extreme Perf. High Endurance
M.2 SATA SSDs	
UCS-M2-240GB=	240 GB M.2 SATA SSD
UCS-M2-960GB=	960 GB M.2 SATA SSD
Drive Cables	
CBL-SATA-C220M6	SATA cable C220M6 (1U)
Note: Order this cable if you are adding a front SAS/SATA drive.	
CBL-FNVME-220M6	C220M6 1U x4 Front NVMe cable
Note: Order this cable set if you are adding a front NVMe drive	
Drive Blanking Panel	1
UCSC-BBLKD-S2	C-Series M5 SFF drive blanking panel
RAID Controllers/SAS HBAs	1
	C-SAS-220M6 or UCSC-RAID-220M6 you might need to order SAS and/or Controller Cables section of this table.

Product ID (PID)	PID Description
UCSC-SAS-220M6=	Cisco 12G SAS HBA
UCSC-RAID-220M6=	Cisco 12G SAS RAID controller
UCS-M2-HWRAID=	Cisco Boot optimized M.2 RAID controller (holds 2 M.2 SATA SSDs)
RAID Controller Cables	I
CBL-SAS-C220M6	C220M6 SAS cable (1U)
Note: Order this cable of you are adding a UCSC-SAS-220M6 SAS controller or a UCSC-RAID-220M6 RAID controller	
SATA Interposer	·
UCSC-SATAIN-220M6=	SATA Interposer (for control of up to 8 SATA-only drives using AHCI)
Supercap	
Note: If you order a Supercap sp	pare, you might need to order a CBL-SCAP-C240M6 Supercap cable
UCS-SCAP-M6=	M6 Supercap for write cache backup
Modular LAN on Motherboard (	mLOM)
UCSC-M-V25-04=	Cisco UCS VIC 1467
UCSC-M-V100-04=	Cisco UCS VIC 1477
Virtual Interface Card (VICs)	·
UCSC-PCIE-C100-04=	Cisco UCS VIC 1495 Dual Port 100G QSFP28 CNA PCIe
UCSC-PCIE-C25Q-04=	Cisco UCS VIC 1455 quad port 25G SFP28 PCIe (Brentwood, 10/25G)
Network Interface Cards (NICs)	· ·
1 Gb NICs	
UCSC-PCIE-IRJ45=	Intel i350 quad-port 1G copper PCIe
10 Gb NICs	·
UCSC-PCIE-ID10GF=	Intel X710-DA2 Dual Port 10Gb SFP+ NIC
UCSC-PCIE-IQ10GF=	Intel X710 quad-port 10G SFP+ NIC
UCSC-P-ID10GC=	Cisco-Intel X710T2LG 2x10 GbE RJ45 PCIe NIC

Product ID (PID)	PID Description
25 Gb NICs	
UCSC-P-I8D25GF=	Cisco-Intel E810XXVDA2 2x25/10 GbE SFP28 PCIe NIC
UCSC-P-M5D25GF=	Mellanox MCX512A-ACAT dual port 10/25G SFP28 NIC
UCSC-P-I8Q25GF=	Cisco-Intel E810XXVDA4L 4x25/10 GbE SFP28 PCIe NIC
40 Gb NICs	
UCSC-PCIE-ID40GF=	Intel XL710 dual-port 40G QSFP+ NIC
100 Gb NICs	
UCSC-P-M5D100GF=	Mellanox CX-5 MCX516A-CDAT 2x100GbE QSFP PCIe NIC
UCSC-P-M6DD100GF=	Cisco-MLNX MCX623106AN-CDAT GbE 2x100G QSFP56 PCIe NIC
UCSC-P-M6CD100GF=	Cisco-MLNX MCX623106AC-CDAT 2x100GbE QSFP56 PCIe NIC
UCSC-P-I8D100GF=	Cisco-Intel E810CQDA2 2x100 GbE QSFP28 PCIe NIC
UCSC-P-I8S100GF=	Cisco-Intel E810CQDA1 1x100 GbE QSFP28 PCIe NIC
Host Bus Adapters (HBAs)	
UCSC-P-IQAT8970=	Cisco-Intel 8970 QAT Offload PCIe Adapter
UCSC-P-Q6D32GF=	Cisco-QLogic QLE2772 2x32GFC Gen 6 Enhanced PCIe HBA
UCSC-P-B7D32GF=	Cisco-Emulex LPe35002-M2-2x32GFC Gen 7 PCIe HBA
UCSC-PCIE-QD16GF=	Qlogic QLE2692 dual-port 16G FC HBA
UCSC-PCIE-BD16GF=	Emulex LPe31002 dual port 16G FC HBA

Product ID (PID)	PID Description
GPU PCIe Cards	
UCSC-GPU-T4-16=	NVIDIA T4 PCIE 75W 16GB
Power Supplies	
UCSC-PSU1-1050W=	1050W AC power supply for C-Series servers
UCSC-PSUV2-1050DC=	1050W DC power supply for C-Series servers
UCSC-PSU1-1600W=	1600W AC power supply for C-Series servers
UCSC-PSU1-2300W	Cisco UCS 2300W AC Power Supply for Rack Servers
UCSC-PSU-M5BLK=	Power Supply Blanking Panel for M5 servers
Power Cables	
CAB-48DC-40A-8AWG=	C-Series -48VDC PSU Power Cord, 3.5M, 3 Wire, 8AWG, 40A
CAB-N5K6A-NA=	Power Cord, 200/240V 6A, North America
CAB-AC-L620-C13=	AC Power Cord, NEMA L6-20 - C13, 2M/6.5ft
CAB-C13-CBN=	CABASY, WIRE, JUMPER CORD, 27" L, C13/C14, 10A/250V
CAB-C13-C14-2M=	CABASY, WIRE, JUMPER CORD, PWR, 2 Meter, C13/C14, 10A/250V
CAB-C13-C14-AC=	CORD, PWR, JMP, IEC60320/C14, IEC6 0320/C13, 3.0M
CAB-250V-10A-AR=	Power Cord, 250V, 10A, Argentina
CAB-9K10A-AU=	Power Cord, 250VAC 10A 3112 Plug, Australia
CAB-250V-10A-CN=	AC Power Cord - 250V, 10A - PRC
CAB-9K10A-EU=	Power Cord, 250VAC 10A CEE 7/7 Plug, EU
CAB-250V-10A-ID=	Power Cord, SFS, 250V, 10A, India
CAB-250V-10A-IS=	Power Cord, SFS, 250V, 10A, Israel
CAB-9K10A-IT=	Power Cord, 250VAC 10A CEI 23-16/VII Plug, Italy
CAB-9K10A-SW=	Power Cord, 250VAC 10A MP232 Plug, Switzerland
CAB-9K10A-UK=	Power Cord, 250VAC 10A BS1363 Plug (13 A fuse), UK
CAB-9K12A-NA=	Power Cord, 125VAC 13A NEMA 5-15 Plug, North America
CAB-250V-10A-BR=	Power Cord - 250V, 10A - Brazil
CAB-C13-C14-2M-JP=	Power Cord C13-C14, 2M/6.5ft Japan PSE mark
CAB-9K10A-KOR=	Power Cord, 125VAC 13A KSC8305 Plug, Korea
CAB-ACTW=	AC Power Cord (Taiwan), C13, EL 302, 2.3M

Product ID (PID)	PID Description
CAB-JPN-3PIN=	Japan, 90-125VAC 12A NEMA 5-15 Plug, 2.4m
Rail Kit	
UCSC-RAIL-M6=	Ball Bearing Rail Kit for C220 and C240 M6 rack servers
СМА	
UCSC-CMA-C220M6=	Reversible CMA for C220 M6 ball bearing rail kit
Security	
UCSX-TPM-002C=	Trusted Platform Module 2.0 for UCS servers
UCSC-INT-SW02=	C220 and C240 M6 Chassis Intrusion Switch
Bezel	· ·
UCSC-BZL-C220M5	C220 M5 Security Bezel
Software/Firmware	· · ·
Windows Server Recovery	Media
MSWS-19-ST16C-RM=	Windows Server 2019 Stan (16 Cores/2 VMs) Rec Media DVD Only
MSWS-19-DC16C-RM=	Windows Server 2019 DC (16Cores/Unlim VM) Rec Media DVD Only
RHEL SAP	· · ·
RHEL-SAPSP-3S=	RHEL SAP Solutions Premium - 3 Years
RHEL-SAPSS-3S=	RHEL SAP Solutions Standard - 3 Years
RHEL-SAPSP-R-1S=	Renew RHEL SAP Solutions Premium - 1 Year
RHEL-SAPSS-R-1S=	Renew RHEL SAP Solutions Standard - 1 Year
RHEL-SAPSP-R-3S=	Renew RHEL SAP Solutions Premium - 3 Years
RHEL-SAPSS-R-3S=	Renew RHEL SAP Solutions Standard -3 Years
VMware vSphere	<b>/</b>
VMW-VSP-STD-1A=	VMware vSphere 7 Std (1 CPU, 32 Core) 1-yr, Support Required
VMW-VSP-STD-3A=	VMware vSphere 7 Std (1 CPU, 32 Core) 3-yr, Support Required
VMW-VSP-STD-5A=	VMware vSphere 7 Std (1 CPU, 32 Core) 5-yr, Support Required
VMW-VSP-EPL-1A=	VMware vSphere 7 Ent Plus (1 CPU, 32 Core) 1Yr, Support Reqd
VMW-VSP-EPL-3A=	VMware vSphere 7 Ent Plus (1 CPU, 32 Core) 3Yr, Support Reqd
VMW-VSP-EPL-5A=	VMware vSphere 7 Ent Plus (1 CPU, 32 Core) 5Yr, Support Reqd
VMW-VSP-STD-1S=	VMware vSphere 7 Std (1 CPU, 32 Core), 1-yr Vmware SnS Reqd

Table 35	Spare Parts	(continued)
----------	-------------	-------------

Product ID (PID)	PID Description
VMW-VSP-STD-3S=	VMware vSphere 7 Std (1 CPU, 32 Core), 3-yr Vmware SnS Reqd
VMW-VSP-STD-1YR	VMware vSphere 7 Std SnS - 1 Year (reports to PID VMW-VSP-STD-1S=)
VMW-VSP-STD-3YR	VMware vSphere 7 Std SnS - 3 Year (reports to PID VMW-VSP-STD-3S=)
VMW-VSP-EPL-1S=	VMware vSphere 7 EntPlus (1 CPU 32 Core) 1Yr VMware SnS Reqd
VMW-VSP-EPL-3S=	VMware vSphere 7 EntPlus (1 CPU 32 Core) 3Yr VMware SnS Reqd
VMW-VSP-EPL-1YR	VMware vSphere 7 Enterprise Plus SnS - 1 Year (reports to PID VMW-VSP-EPL-1S=)
VMW-VSP-EPI-3YR	VMware vSphere 7 Enterprise Plus SnS - 3 Year (reports to PID VMW-VSP-EPL-3S=)
VMware vCenter	·
VMW-VCS-STD-1A=	VMware vCenter 7 Server Standard, 1 yr support required
VMW-VCS-STD-3A=	VMware vCenter 7 Server Standard, 3 yr support required
VMW-VCS-STD-5A=	VMware vCenter 7 Server Standard, 5 yr support required
VMW-VCS-STD-1S=	VMware vCenter 7 Server Standard, 1-yr Vmware SnS Reqd
VMW-VCS-STD-3S=	VMware vCenter 7 Server Standard, 3-yr Vmware SnS Reqd
VMW-VCS-STD-1YR	VMware vCenter 6 Server Standard SnS - 1 Year (reports to PID VMW-VCS-STD-1S=)
VMW-VCS-STD-3YR	VMware vCenter 6 Server Standard SnS - 3 Year (reports to PID VMW-VCS-STD-3S=)
VMW-VCS-FND-1A=	VMware vCenter Server 7 Foundation (4 Host), 1 yr supp reqd
VMW-VCS-FND-3A=	VMware vCenter Server 7 Foundation (4 Host), 3 yr supp reqd
VMW-VCS-FND-5A=	VMware vCenter Server 7 Foundation (4 Host), 5 yr supp reqd
VMW-VCS-FND-1S=	VMware vCenter Server 7 Foundation (4 Host), 1yr VM SnS Reqd
VMW-VCS-FND-3S=	VMware vCenter Server 7 Foundation (4 Host), 3yr VM SnS Reqd
VMW-VCS-FND-1YR	VMware vCenter Server 6 Foundation (4 Host) SnS - 1 Year (reports to PID VMW-VCS-FND-1S=)
VMW-VCS-FND-3YR	VMware vCenter Server 6 Foundation (4 Host) SnS - 3 Year (reports to PID VMW-VCS-FND-3S=)
VMware vSphere Upgrades	
VMW-VSS2VSP-1A=	Upgrade: vSphere 7 Std to vSphere 7 Ent Plus (1 yr Supp Req)
VMW-VSS2VSP-3A=	Upgrade: vSphere 7 Std to vSphere 7 Ent Plus (1 yr Supp Req)

NVIDIA GPU LicensesNV-VCS-1YRNVIDIA vCompute Server Subscription - 1 GPU - 1 YearNV-VCS-3YRNVIDIA vCompute Server Subscription - 1 GPU - 3 YearNV-VCS-5YRNVIDIA vCompute Server Subscription - 1 GPU - 5 YearNV-VCS-R-1Y=Renew NVIDIA vCompute Server Subscription - 1 GPU - 3 YearNV-VCS-R-3Y=Renew NVIDIA vCompute Server Subscription - 1 GPU - 3 YearNV-VCS-R-5Y=Renew NVIDIA vCompute Server Subscription - 1 GPU - 5 YearNV-VCS-R-5Y=Renew NVIDIA vCompute Server Subscription - 1 GPU - 5 YearNV-GRDWK-1-5S=Quadro Perpetual Lic - NVIDIA VDWS 1CCU; 5Yr SUMS ReqdNV-GRDVA-1-5S=GRID Perpetual Lic - NVIDIA VDI PC 1CCU; 5Yr SUMS ReqdNV-GRDC-1-5S=GRID Perpetual Lic - NVIDIA VDWS 1CCU; 5Yr SUMS ReqdNV-GRDPC-1-5S=EDU - Quadro Perpetual Lic - NVIDIA vDWS 1CCU - 5 YearNV-GRID-WKP-5YR=NVIDIA Quadro Production SUMS - VDI Apps 1CCU - 5 YearNV-GRID-VAP-5YR=NVIDIA GRID Production SUMS - VDI Apps 1CCU - 5 YearNV-GRID-PCP-5YR=EDU - NVIDIA Quadro vDWS Production SUMS - 1CCU - 5 YearNV-GRID-WKS-1YR=NVIDIA Quadro SW Subscription - vDWS 1CCU - 1 YearNV-GRID-WKS-3YR=NVIDIA Quadro SW Subscription - vDWS 1CCU - 1 YearNV-GRID-PCS-1YR=NVIDIA Quadro SW Subscription - VDI PC 1CCU - 1 YearNV-GRID-PCS-3YR=NVIDIA GRID Software Subscription - VDI PC 1CCU - 1 YearNV-GRID-PCS-3YR=NVIDIA GRID Software Subscription - VDI Apps 1CCU - 1 YearNV-GRID-VAS-1YR=NVIDIA GRID Software Subscription - VDI Apps 1CCU - 1 YearNV-GRID-VAS-1YR=NVIDIA GRID Software Subscription - VDI Apps 1CCU - 1 Year	Product ID (PID)	PID Description
NV-VCS-3YRNVIDIA vCompute Server Subscription - 1 GPU - 3 YearNV-VCS-5YRNVIDIA vCompute Server Subscription - 1 GPU - 1 YearNV-VCS-R-1Y=Renew NVIDIA vCompute Server Subscription - 1 GPU - 1 YearNV-VCS-R-3Y=Renew NVIDIA vCompute Server Subscription - 1 GPU - 3 YearNV-VCS-R-5Y=Renew NVIDIA vCompute Server Subscription - 1 GPU - 5 YearNV-VCS-R-5Y=Renew NVIDIA vCompute Server Subscription - 1 GPU - 5 YearNV-GRDWK-1-5S=Quadro Perpetual Lic - NVIDIA VDWS 1CCU; 5Yr SUMS ReqdNV-GRDVA-1-5S=GRID Perpetual Lic - NVIDIA VDI APPs 1CCU; 5Yr SUMS ReqdNV-GRDPC-1-5S=GRID Perpetual Lic - NVIDIA VDI PC 1CCU; 5Yr SUMS ReqdNV-GRD-EDP-5S=EDU - Quadro Perpetual Lic - NVIDIA vDWS 1CCU; 5Yr SUMS ReqdNV-GRD-WKP-5YR=NVIDIA Quadro Production SUMS - vDWS 1CCU - 5 YearNV-GRID-WKP-5YR=NVIDIA Quadro Production SUMS - VDI Apps 1CCU - 5 YearNV-GRID-PCP-5YR=NVIDIA Quadro vDWS Production SUMS - 1CCU - 5 YearNV-GRID-WKS-1YR=NVIDIA Quadro SW Subscription - vDWS 1CCU - 1 YearNV-GRID-WKS-3YR=NVIDIA Quadro SW Subscription - vDWS 1CCU - 3 YearNV-GRID-WKS-4YR=NVIDIA Quadro SW Subscription - VDI SCI CCU - 1 YearNV-GRID-PCS-1YR=NVIDIA Quadro SW Subscription - VDI SCI CCU - 1 YearNV-GRID-PCS-3YR=NVIDIA GRID Software Subscription - VDI PC 1CCU - 1 YearNV-GRID-PCS-3YR=NVIDIA GRID Software Subscription - VDI PC 1CCU - 1 YearNV-GRID-PCS-3YR=NVIDIA GRID Software Subscription - VDI PC 1CCU - 1 YearNV-GRID-VAS-1YR=NVIDIA GRID Software Subscription - VDI PC 1CCU - 1 YearNV-GRID-VAS-3YR=<	NVIDIA GPU Licenses	
NV-VCS-5YRNVIDIA vCompute Server Subscription - 1 GPU - 5 YearNV-VCS-R-1Y=Renew NVIDIA vCompute Server Subscription - 1 GPU - 3 YearNV-VCS-R-3Y=Renew NVIDIA vCompute Server Subscription - 1 GPU - 3 YearNV-VCS-R-5Y=Renew NVIDIA vCompute Server Subscription - 1 GPU - 5 YearNV-GRDWK-1-5S=Quadro Perpetual Lic - NVIDIA vDWS 1CCU; 5Yr SUMS ReqNV-GRDVA-1-5S=GRID Perpetual Lic - NVIDIA VDI APPs 1CCU; 5Yr SUMS ReqdNV-GRDVA-1-5S=GRID Perpetual Lic - NVIDIA VDI PC 1CCU; 5Yr SUMS ReqdNV-GRDPC-1-5S=GRID Perpetual Lic - NVIDIA VDI PC 1CCU; 5Yr SUMS ReqdNV-GRD-EDP-5S=EDU - Quadro Perpetual Lic - NVIDIA vDWS 1CCU - 5 YearNV-GRID-WKP-5YR=NVIDIA Quadro Production SUMS - vDWS 1CCU - 5 YearNV-GRID-VAP-5YR=NVIDIA GRID Production SUMS - VDI Apps 1CCU - 5 YearNV-GRID-PCP-5YR=NVIDIA Quadro VDWS Production SUMS - 1CCU - 5 YearNV-GRID-WKS-1YR=NVIDIA Quadro SW Subscription - vDWS 1CCU - 1 YearNV-GRID-WKS-3YR=NVIDIA Quadro SW Subscription - vDWS 1CCU - 3 YearNV-GRID-WKS-4YR=NVIDIA Quadro SW Subscription - vDWS 1CCU - 1 YearNV-GRID-PCS-1YR=NVIDIA Quadro SW Subscription - VDI PC 1CCU - 1 YearNV-GRID-PCS-3YR=NVIDIA GRID Software Subscription - VDI PC 1CCU - 1 YearNV-GRID-PCS-5YR=NVIDIA GRID Software Subscription - VDI PC 1CCU - 1 YearNV-GRID-PCS-1YR=NVIDIA GRID Software Subscription - VDI PC 1CCU - 1 YearNV-GRID-PCS-3YR=NVIDIA GRID Software Subscription - VDI PC 1CCU - 1 YearNV-GRID-PCS-1YR=NVIDIA GRID Software Subscription - VDI Apps 1CCU - 1 YearNV-GRID-VAS-1YR=<	NV-VCS-1YR	NVIDIA vCompute Server Subscription - 1 GPU - 1 Year
NV-VCS-R-1Y=Renew NVIDIA vCompute Server Subscription - 1 GPU - 1 YearNV-VCS-R-3Y=Renew NVIDIA vCompute Server Subscription - 1 GPU - 3 YearNV-VCS-R-5Y=Renew NVIDIA vCompute Server Subscription - 1 GPU - 5 YearNV-VGRDWK-1-5S=Quadro Perpetual Lic - NVIDIA vDWS 1CCU; 5Yr SUMS ReqNV-GRDVA-1-5S=GRID Perpetual Lic - NVIDIA VDI APPS 1CCU; 5Yr SUMS ReqdNV-GRDC-1-5S=GRID Perpetual Lic - NVIDIA VDI PC 1CCU; 5Yr SUMS ReqdNV-GRD-EDP-5S=EDU - Quadro Perpetual Lic - NVIDIA vDWS 1CCU; 5Yr SUMS ReqdNV-GRID-WKP-5YR=NVIDIA Quadro Perpetual Lic - NVIDIA vDWS 1CCU - 5 YearNV-GRID-WKP-5YR=NVIDIA GRID Production SUMS - vDWS 1CCU - 5 YearNV-GRID-PCP-5YR=NVIDIA GRID Production SUMS - VDI PC 1CCU - 5 YearNV-GRID-PCP-5YR=NVIDIA Quadro SW Subscription - vDWS 1CCU - 1 YearNV-GRID-WKS-3YR=NVIDIA Quadro SW Subscription - vDWS 1CCU - 1 YearNV-GRID-WKS-3YR=NVIDIA Quadro SW Subscription - vDWS 1CCU - 1 YearNV-GRID-WKS-5YR=NVIDIA GRID Software Subscription - VDI PC 1CCU - 1 YearNV-GRID-PCS-3YR=NVIDIA GRID Software Subscription - VDI PC 1CCU - 1 YearNV-GRID-PCS-3YR=NVIDIA GRID Software Subscription - VDI PC 1CCU - 1 YearNV-GRID-VAS-3YR=NVIDIA GRID Software Subscription - VDI PC 1CCU - 5 YearNV-GRID-VAS-3YR=NVIDIA GRID Software Subscription - VDI PC 1CCU - 1 YearNV-GRID-VAS-3YR=NVIDIA GRID Software Subscription - VDI PC 1CCU - 1 YearNV-GRID-VAS-3YR=NVIDIA GRID Software Subscription - VDI Apps 1CCU - 1 YearNV-GRID-VAS-3YR=NVIDIA GRID Software Subscription - VDI Apps 1CCU - 5 Year <tr< td=""><td>NV-VCS-3YR</td><td>NVIDIA vCompute Server Subscription - 1 GPU - 3 Year</td></tr<>	NV-VCS-3YR	NVIDIA vCompute Server Subscription - 1 GPU - 3 Year
NV-VCS-R-3Y=Renew NVIDIA vCompute Server Subscription - 1 GPU - 3 YearNV-VCS-R-5Y=Renew NVIDIA vCompute Server Subscription - 1 GPU - 5 YearNV-GRDWK-1-5S=Quadro Perpetual Lic - NVIDIA vDWS 1CCU; 5Yr SUMS ReqdNV-GRDVA-1-5S=GRID Perpetual Lic - NVIDIA VDI APPs 1CCU; 5Yr SUMS ReqdNV-GRDPC-1-5S=GRID Perpetual Lic - NVIDIA VDI PC 1CCU; 5Yr SUMS ReqdNV-GRD-EDP-5S=EDU - Quadro Perpetual Lic - NVIDIA vDWS 1CCU; 5Yr SUMS ReqdNV-GRID-WKP-5YR=NVIDIA Quadro Production SUMS - vDWS 1CCU - 5 YearNV-GRID-WKP-5YR=NVIDIA GRID Production SUMS - VDI Apps 1CCU - 5 YearNV-GRID-PCP-5YR=NVIDIA Quadro Production SUMS - VDI PC 1CCU - 5 YearNV-GRID-EDP-5YR=NVIDIA Quadro SW Subscription - vDWS 1CCU - 1 YearNV-GRID-WKS-3YR=NVIDIA Quadro SW Subscription - vDWS 1CCU - 3 YearNV-GRID-WKS-3YR=NVIDIA Quadro SW Subscription - vDWS 1CCU - 1 YearNV-GRID-WKS-5YR=NVIDIA Quadro SW Subscription - vDWS 1CCU - 1 YearNV-GRID-WKS-5YR=NVIDIA Quadro SW Subscription - vDWS 1CCU - 3 YearNV-GRID-WKS-5YR=NVIDIA GRID Software Subscription - VDI PC 1CCU - 1 YearNV-GRID-PCS-3YR=NVIDIA GRID Software Subscription - VDI PC 1CCU - 3 YearNV-GRID-PCS-3YR=NVIDIA GRID Software Subscription - VDI PC 1CCU - 5 YearNV-GRID-VAS-3YR=NVIDIA GRID Software Subscription - VDI Apps 1CCU - 1 YearNV-GRID-VAS-3YR=NVIDIA GRID Software Subscription - VDI Apps 1CCU - 1 YearNV-GRID-VAS-3YR=NVIDIA GRID Software Subscription - VDI Apps 1CCU - 3 YearNV-GRID-VAS-3YR=NVIDIA GRID Software Subscription - VDI Apps 1CCU - 5 Year <td< td=""><td>NV-VCS-5YR</td><td>NVIDIA vCompute Server Subscription - 1 GPU - 5 Year</td></td<>	NV-VCS-5YR	NVIDIA vCompute Server Subscription - 1 GPU - 5 Year
NV-VCS-R-5Y=Renew NVIDIA vCompute Server Subscription - 1 GPU - 5 YearNV-GRDWK-1-5S=Quadro Perpetual Lic - NVIDIA vDWS 1CCU; 5Yr SUMS ReqNV-GRDVA-1-5S=GRID Perpetual Lic - NVIDIA VDI APPs 1CCU; 5Yr SUMS ReqdNV-GRDPC-1-5S=GRID Perpetual Lic - NVIDIA VDI PC 1CCU; 5Yr SUMS ReqdNV-GRD-EDP-5S=EDU - Quadro Perpetual Lic - NVIDIA vDWS 1CCU; 5Yr SUMS ReqdNV-GRID-WKP-5YR=NVIDIA Quadro Production SUMS - vDWS 1CCU - 5 YearNV-GRID-WAP-5YR=NVIDIA GRID Production SUMS - VDI Apps 1CCU - 5 YearNV-GRID-PCP-5YR=NVIDIA GRID Production SUMS - VDI PC 1CCU - 5 YearNV-GRID-PCP-5YR=EDU - NVIDIA Quadro vDWS Production SUMS - 1CCU - 5 YearNV-GRID-WKS-1YR=NVIDIA Quadro SW Subscription - vDWS 1CCU - 1 YearNV-GRID-WKS-3YR=NVIDIA Quadro SW Subscription - vDWS 1CCU - 3 YearNV-GRID-WKS-5YR=NVIDIA Quadro SW Subscription - vDWS 1CCU - 4 YearNV-GRID-WKS-5YR=NVIDIA Quadro SW Subscription - vDWS 1CCU - 1 YearNV-GRID-PCS-1YR=NVIDIA GRID Software Subscription - VDI PC 1CCU - 1 YearNV-GRID-PCS-3YR=NVIDIA GRID Software Subscription - VDI PC 1CCU - 1 YearNV-GRID-PCS-3YR=NVIDIA GRID Software Subscription - VDI PC 1CCU - 3 YearNV-GRID-PCS-3YR=NVIDIA GRID Software Subscription - VDI PC 1CCU - 5 YearNV-GRID-PCS-3YR=NVIDIA GRID Software Subscription - VDI Apps 1CCU - 5 YearNV-GRID-VAS-3YR=NVIDIA GRID Software Subscription - VDI Apps 1CCU - 1 YearNV-GRID-VAS-3YR=NVIDIA GRID Software Subscription - VDI Apps 1CCU - 5 YearNV-GRID-VAS-4YR=NVIDIA GRID Software Subscription - VDI Apps 1CCU - 5 Year <t< td=""><td>NV-VCS-R-1Y=</td><td>Renew NVIDIA vCompute Server Subscription - 1 GPU - 1 Year</td></t<>	NV-VCS-R-1Y=	Renew NVIDIA vCompute Server Subscription - 1 GPU - 1 Year
NV-GRDWK-1-5S=Quadro Perpetual Lic - NVIDIA vDWS 1CCU; 5Yr SUMS ReqNV-GRDVA-1-5S=GRID Perpetual Lic - NVIDIA VDI APPs 1CCU; 5Yr SUMS ReqdNV-GRDPC-1-5S=GRID Perpetual Lic - NVIDIA VDI PC 1CCU; 5Yr SUMS ReqdNV-GRD-EDP-5S=EDU - Quadro Perpetual Lic - NVIDIA vDWS 1CCU; 5Yr SUMS ReqdNV-GRID-WKP-5YR=NVIDIA Quadro Production SUMS - vDWS 1CCU - 5 YearNV-GRID-VAP-5YR=NVIDIA GRID Production SUMS - VDI Apps 1CCU - 5 YearNV-GRID-PCP-5YR=NVIDIA GRID Production SUMS - VDI PC 1CCU - 5 YearNV-GRID-PCP-5YR=NVIDIA Quadro VDWS Production SUMS - 1CCU - 5 YearNV-GRID-WKS-1YR=NVIDIA Quadro SW Subscription - vDWS 1CCU - 1 YearNV-GRID-WKS-3YR=NVIDIA Quadro SW Subscription - vDWS 1CCU - 3 YearNV-GRID-WKS-5YR=NVIDIA Quadro SW Subscription - vDWS 1CCU - 1 YearNV-GRID-PCS-1YR=NVIDIA Quadro SW Subscription - vDWS 1CCU - 1 YearNV-GRID-PCS-1YR=NVIDIA Quadro SW Subscription - VDI PC 1CCU - 1 YearNV-GRID-PCS-1YR=NVIDIA GRID Software Subscription - VDI PC 1CCU - 3 YearNV-GRID-PCS-3YR=NVIDIA GRID Software Subscription - VDI PC 1CCU - 4 YearNV-GRID-PCS-3YR=NVIDIA GRID Software Subscription - VDI PC 1CCU - 4 YearNV-GRID-PCS-5YR=NVIDIA GRID Software Subscription - VDI Apps 1CCU - 1 YearNV-GRID-VAS-1YR=NVIDIA GRID Software Subscription - VDI Apps 1CCU - 3 YearNV-GRID-VAS-1YR=NVIDIA GRID Software Subscription - VDI Apps 1CCU - 3 YearNV-GRID-VAS-1YR=NVIDIA GRID Software Subscription - VDI Apps 1CCU - 1 YearNV-GRID-VAS-1YR=NVIDIA GRID Software Subscription - VDI Apps 1CCU - 1 Year	NV-VCS-R-3Y=	Renew NVIDIA vCompute Server Subscription - 1 GPU - 3 Year
NV-GRDVA-1-5S=GRID Perpetual Lic - NVIDIA VDI APPs 1CCU; 5Yr SUMS ReqdNV-GRDPC-1-5S=GRID Perpetual Lic - NVIDIA VDI PC 1CCU; 5Yr SUMS ReqdNV-GRD-EDP-5S=EDU - Quadro Perpetual Lic - NVIDIA VDWS 1CCU; 5Yr SUMS ReqdNV-GRID-WKP-5YR=NVIDIA Quadro Production SUMS - vDWS 1CCU - 5 YearNV-GRID-VAP-5YR=NVIDIA GRID Production SUMS - VDI Apps 1CCU - 5 YearNV-GRID-PCP-5YR=NVIDIA GRID Production SUMS - VDI PC 1CCU - 5 YearNV-GRID-PCP-5YR=NVIDIA Quadro vDWS Production SUMS - 1CCU - 5 YearNV-GRID-WKS-1YR=NVIDIA Quadro SW Subscription - vDWS 1CCU - 1 YearNV-GRID-WKS-3YR=NVIDIA Quadro SW Subscription - vDWS 1CCU - 3 YearNV-GRID-WKS-3YR=NVIDIA Quadro SW Subscription - vDWS 1CCU - 3 YearNV-GRID-WKS-5YR=NVIDIA Quadro SW Subscription - vDWS 1CCU - 5 YearNV-GRID-PCS-1YR=NVIDIA Quadro SW Subscription - vDWS 1CCU - 5 YearNV-GRID-PCS-1YR=NVIDIA GRID Software Subscription - VDI PC 1CCU - 1 YearNV-GRID-PCS-3YR=NVIDIA GRID Software Subscription - VDI PC 1CCU - 3 YearNV-GRID-PCS-3YR=NVIDIA GRID Software Subscription - VDI PC 1CCU - 3 YearNV-GRID-PCS-3YR=NVIDIA GRID Software Subscription - VDI PC 1CCU - 3 YearNV-GRID-PCS-3YR=NVIDIA GRID Software Subscription - VDI Apps 1CCU - 1 YearNV-GRID-VAS-1YR=NVIDIA GRID Software Subscription - VDI Apps 1CCU - 3 YearNV-GRID-VAS-1YR=NVIDIA GRID Software Subscription - VDI Apps 1CCU - 3 YearNV-GRID-VAS-1YR=NVIDIA GRID Software Subscription - VDI Apps 1CCU - 3 YearNV-GRID-VAS-4YR=NVIDIA GRID Software Subscription - VDI Apps 1CCU - 3 Year<	NV-VCS-R-5Y=	Renew NVIDIA vCompute Server Subscription - 1 GPU - 5 Year
NV-GRDPC-1-5S=GRID Perpetual Lic - NVIDIA VDI PC 1CCU; 5Yr SUMS ReqdNV-GRD-EDP-5S=EDU - Quadro Perpetual Lic - NVIDIA vDWS 1CCU; 5Yr SUMS ReqdNV-GRID-WKP-5YR=NVIDIA Quadro Production SUMS - vDWS 1CCU - 5 YearNV-GRID-VAP-5YR=NVIDIA GRID Production SUMS - VDI Apps 1CCU - 5 YearNV-GRID-PCP-5YR=NVIDIA GRID Production SUMS - VDI PC 1CCU - 5 YearNV-GRID-PCP-5YR=EDU - NVIDIA Quadro vDWS Production SUMS - 1CCU - 5 YearNV-GRID-WKS-1YR=NVIDIA Quadro SW Subscription - vDWS 1CCU - 1 YearNV-GRID-WKS-3YR=NVIDIA Quadro SW Subscription - vDWS 1CCU - 3 YearNV-GRID-WKS-4YR=NVIDIA Quadro SW Subscription - vDWS 1CCU - 5 YearNV-GRID-WKS-5YR=NVIDIA Quadro SW Subscription - vDWS 1CCU - 5 YearNV-GRID-WKS-5YR=NVIDIA Quadro SW Subscription - vDWS 1CCU - 1 YearNV-GRID-PCS-1YR=NVIDIA Quadro SW Subscription - vDWS 1CCU - 1 YearNV-GRID-PCS-1YR=NVIDIA GRID Software Subscription - VDI PC 1CCU - 1 YearNV-GRID-PCS-3YR=NVIDIA GRID Software Subscription - VDI PC 1CCU - 3 YearNV-GRID-PCS-5YR=NVIDIA GRID Software Subscription - VDI PC 1CCU - 4 YearNV-GRID-PCS-5YR=NVIDIA GRID Software Subscription - VDI PC 1CCU - 5 YearNV-GRID-VAS-1YR=NVIDIA GRID Software Subscription - VDI Apps 1CCU - 1 YearNV-GRID-VAS-3YR=NVIDIA GRID Software Subscription - VDI Apps 1CCU - 1 YearNV-GRID-VAS-3YR=NVIDIA GRID Software Subscription - VDI Apps 1CCU - 1 YearNV-GRID-VAS-4YR=NVIDIA GRID Software Subscription - VDI Apps 1CCU - 1 YearNV-GRID-VAS-5YR=NVIDIA GRID Software Subscription - VDI Apps 1CCU - 5 Year <tr< td=""><td>NV-GRDWK-1-5S=</td><td>Quadro Perpetual Lic - NVIDIA vDWS 1CCU; 5Yr SUMS Req</td></tr<>	NV-GRDWK-1-5S=	Quadro Perpetual Lic - NVIDIA vDWS 1CCU; 5Yr SUMS Req
NV-GRD-EDP-5S=EDU - Quadro Perpetual Lic - NVIDIA vDWS 1CCU; 5Yr SUMS ReqdNV-GRID-WKP-5YR=NVIDIA Quadro Production SUMS - vDWS 1CCU - 5 YearNV-GRID-VAP-5YR=NVIDIA GRID Production SUMS - VDI Apps 1CCU - 5 YearNV-GRID-PCP-5YR=NVIDIA GRID Production SUMS - VDI PC 1CCU - 5 YearNV-GRID-EDP-5YR=EDU - NVIDIA Quadro vDWS Production SUMS - 1CCU - 5 YearNV-GRID-WKS-1YR=NVIDIA Quadro SW Subscription - vDWS 1CCU - 1 YearNV-GRID-WKS-3YR=NVIDIA Quadro SW Subscription - vDWS 1CCU - 3 YearNV-GRID-WKS-3YR=NVIDIA Quadro SW Subscription - vDWS 1CCU - 5 YearNV-GRID-WKS-4YR=NVIDIA Quadro SW Subscription - vDWS 1CCU - 5 YearNV-GRID-WKS-5YR=NVIDIA Quadro SW Subscription - vDWS 1CCU - 5 YearNV-GRID-WKS-5YR=NVIDIA Quadro SW Subscription - vDWS 1CCU - 1 YearNV-GRID-PCS-1YR=NVIDIA GRID Software Subscription - VDI PC 1CCU - 1 YearNV-GRID-PCS-3YR=NVIDIA GRID Software Subscription - VDI PC 1CCU - 3 YearNV-GRID-PCS-5YR=NVIDIA GRID Software Subscription - VDI PC 1CCU - 4 YearNV-GRID-PCS-5YR=NVIDIA GRID Software Subscription - VDI PC 1CCU - 5 YearNV-GRID-VAS-1YR=NVIDIA GRID Software Subscription - VDI Apps 1CCU - 1 YearNV-GRID-VAS-1YR=NVIDIA GRID Software Subscription - VDI Apps 1CCU - 3 YearNV-GRID-VAS-4YR=NVIDIA GRID Software Subscription - VDI Apps 1CCU - 3 YearNV-GRID-VAS-4YR=NVIDIA GRID Software Subscription - VDI Apps 1CCU - 3 YearNV-GRID-VAS-5YR=NVIDIA GRID Software Subscription - VDI Apps 1CCU - 4 YearNV-GRID-VAS-4YR=NVIDIA GRID Software Subscription - VDI Apps 1CCU - 5 Year </td <td>NV-GRDVA-1-5S=</td> <td>GRID Perpetual Lic - NVIDIA VDI APPs 1CCU; 5Yr SUMS Reqd</td>	NV-GRDVA-1-5S=	GRID Perpetual Lic - NVIDIA VDI APPs 1CCU; 5Yr SUMS Reqd
NV-GRID-WKP-5YR=NVIDIA Quadro Production SUMS - vDWS 1CCU - 5 YearNV-GRID-VAP-5YR=NVIDIA GRID Production SUMS - VDI Apps 1CCU - 5 YearNV-GRID-PCP-5YR=NVIDIA GRID Production SUMS - VDI PC 1CCU - 5 YearNV-GRID-EDP-5YR=EDU - NVIDIA Quadro vDWS Production SUMS - 1CCU - 5 YearNV-GRID-WKS-1YR=NVIDIA Quadro SW Subscription - vDWS 1CCU - 1 YearNV-GRID-WKS-3YR=NVIDIA Quadro SW Subscription - vDWS 1CCU - 3 YearNV-GRID-WKS-4YR=NVIDIA Quadro SW Subscription - vDWS 1CCU - 4 YearNV-GRID-WKS-5YR=NVIDIA Quadro SW Subscription - vDWS 1CCU - 5 YearNV-GRID-WKS-5YR=NVIDIA Quadro SW Subscription - vDWS 1CCU - 1 YearNV-GRID-PCS-1YR=NVIDIA GRID Software Subscription - VDI PC 1CCU - 1 YearNV-GRID-PCS-3YR=NVIDIA GRID Software Subscription - VDI PC 1CCU - 3 YearNV-GRID-PCS-5YR=NVIDIA GRID Software Subscription - VDI PC 1CCU - 3 YearNV-GRID-PCS-5YR=NVIDIA GRID Software Subscription - VDI PC 1CCU - 4 YearNV-GRID-PCS-5YR=NVIDIA GRID Software Subscription - VDI PC 1CCU - 5 YearNV-GRID-VAS-1YR=NVIDIA GRID Software Subscription - VDI PC 1CCU - 5 YearNV-GRID-VAS-3YR=NVIDIA GRID Software Subscription - VDI PC 1CCU - 1 YearNV-GRID-VAS-3YR=NVIDIA GRID Software Subscription - VDI Apps 1CCU - 1 YearNV-GRID-VAS-3YR=NVIDIA GRID Software Subscription - VDI Apps 1CCU - 3 YearNV-GRID-VAS-5YR=NVIDIA GRID Software Subscription - VDI Apps 1CCU - 4 YearNV-GRID-VAS-5YR=NVIDIA GRID Software Subscription - VDI Apps 1CCU - 5 YearNV-GRID-VAS-5YR=NVIDIA GRID Software Subscription - VDI Apps 1CCU - 5 Year	NV-GRDPC-1-5S=	GRID Perpetual Lic - NVIDIA VDI PC 1CCU; 5Yr SUMS Reqd
NV-GRID-VAP-5YR=NVIDIA GRID Production SUMS - VDI Apps 1CCU - 5 YearNV-GRID-PCP-5YR=NVIDIA GRID Production SUMS - VDI PC 1CCU - 5 YearNV-GRID-EDP-5YR=EDU - NVIDIA Quadro vDWS Production SUMS - 1CCU - 5 YearNV-GRID-WKS-1YR=NVIDIA Quadro SW Subscription - vDWS 1CCU - 1 YearNV-GRID-WKS-3YR=NVIDIA Quadro SW Subscription - vDWS 1CCU - 3 YearNV-GRID-WKS-4YR=NVIDIA Quadro SW Subscription - vDWS 1CCU - 4 YearNV-GRID-WKS-5YR=NVIDIA Quadro SW Subscription - vDWS 1CCU - 5 YearNV-GRID-WKS-5YR=NVIDIA Quadro SW Subscription - vDWS 1CCU - 1 YearNV-GRID-PCS-1YR=NVIDIA GRID Software Subscription - VDI PC 1CCU - 1 YearNV-GRID-PCS-3YR=NVIDIA GRID Software Subscription - VDI PC 1CCU - 3 YearNV-GRID-PCS-4YR=NVIDIA GRID Software Subscription - VDI PC 1CCU - 4 YearNV-GRID-PCS-5YR=NVIDIA GRID Software Subscription - VDI PC 1CCU - 5 YearNV-GRID-VAS-1YR=NVIDIA GRID Software Subscription - VDI PC 1CCU - 1 YearNV-GRID-VAS-3YR=NVIDIA GRID Software Subscription - VDI PC 1CCU - 1 YearNV-GRID-VAS-3YR=NVIDIA GRID Software Subscription - VDI Apps 1CCU - 1 YearNV-GRID-VAS-3YR=NVIDIA GRID Software Subscription - VDI Apps 1CCU - 3 YearNV-GRID-VAS-4YR=NVIDIA GRID Software Subscription - VDI Apps 1CCU - 4 YearNV-GRID-VAS-5YR=NVIDIA GRID Software Subscription - VDI Apps 1CCU - 5 YearNV-GRID-VAS-5YR=NVIDIA GRID Software Subscription - VDI Apps 1CCU - 5 YearNV-GRID-VAS-5YR=NVIDIA GRID Software Subscription - VDI Apps 1CCU - 5 YearNV-GRID-VAS-5YR=NVIDIA GRID Software Subscription - VDI Apps 1CCU - 5	NV-GRD-EDP-5S=	EDU - Quadro Perpetual Lic - NVIDIA vDWS 1CCU; 5Yr SUMS Reqd
NV-GRID-PCP-5YR=NVIDIA GRID Production SUMS - VDI PC 1CCU - 5 YearNV-GRID-EDP-5YR=EDU - NVIDIA Quadro vDWS Production SUMS - 1CCU - 5 YearNV-GRID-WKS-1YR=NVIDIA Quadro SW Subscription - vDWS 1CCU - 1 YearNV-GRID-WKS-3YR=NVIDIA Quadro SW Subscription - vDWS 1CCU - 3 YearNV-GRID-WKS-4YR=NVIDIA Quadro SW Subscription - vDWS 1CCU - 4 YearNV-GRID-WKS-5YR=NVIDIA Quadro SW Subscription - vDWS 1CCU - 5 YearNV-GRID-WKS-5YR=NVIDIA Quadro SW Subscription - vDWS 1CCU - 1 YearNV-GRID-PCS-1YR=NVIDIA GRID Software Subscription - VDI PC 1CCU - 1 YearNV-GRID-PCS-3YR=NVIDIA GRID Software Subscription - VDI PC 1CCU - 3 YearNV-GRID-PCS-4YR=NVIDIA GRID Software Subscription - VDI PC 1CCU - 4 YearNV-GRID-PCS-5YR=NVIDIA GRID Software Subscription - VDI PC 1CCU - 5 YearNV-GRID-VAS-1YR=NVIDIA GRID Software Subscription - VDI Apps 1CCU - 1 YearNV-GRID-VAS-3YR=NVIDIA GRID Software Subscription - VDI Apps 1CCU - 3 YearNV-GRID-VAS-3YR=NVIDIA GRID Software Subscription - VDI Apps 1CCU - 4 YearNV-GRID-VAS-3YR=NVIDIA GRID Software Subscription - VDI Apps 1CCU - 4 YearNV-GRID-VAS-4YR=NVIDIA GRID Software Subscription - VDI Apps 1CCU - 4 YearNV-GRID-VAS-5YR=NVIDIA GRID Software Subscription - VDI Apps 1CCU - 5 YearNV-GRID-VAS-5YR=NVIDIA GRID Software Subscription - VDI Apps 1CCU - 5 YearNV-GRID-VAS-5YR=NVIDIA GRID Software Subscription - VDI Apps 1CCU - 5 YearNV-GRID-VAS-5YR=NVIDIA GRID Software Subscription - VDI Apps 1CCU - 5 YearNV-GRID-VAS-5YR=NVIDIA GRID Software Subscription - VDI App	NV-GRID-WKP-5YR=	NVIDIA Quadro Production SUMS - vDWS 1CCU - 5 Year
NV-GRID-EDP-5YR=EDU - NVIDIA Quadro vDWS Production SUMS - 1CCU - 5 YearNV-GRID-WKS-1YR=NVIDIA Quadro SW Subscription - vDWS 1CCU - 1 YearNV-GRID-WKS-3YR=NVIDIA Quadro SW Subscription - vDWS 1CCU - 3 YearNV-GRID-WKS-4YR=NVIDIA Quadro SW Subscription - vDWS 1CCU - 4 YearNV-GRID-WKS-5YR=NVIDIA Quadro SW Subscription - vDWS 1CCU - 5 YearNV-GRID-PCS-1YR=NVIDIA GRID Software Subscription - VDI PC 1CCU - 1 YearNV-GRID-PCS-3YR=NVIDIA GRID Software Subscription - VDI PC 1CCU - 3 YearNV-GRID-PCS-3YR=NVIDIA GRID Software Subscription - VDI PC 1CCU - 4 YearNV-GRID-PCS-3YR=NVIDIA GRID Software Subscription - VDI PC 1CCU - 4 YearNV-GRID-PCS-5YR=NVIDIA GRID Software Subscription - VDI PC 1CCU - 5 YearNV-GRID-PCS-3YR=NVIDIA GRID Software Subscription - VDI PC 1CCU - 5 YearNV-GRID-VAS-1YR=NVIDIA GRID Software Subscription - VDI Apps 1CCU - 1 YearNV-GRID-VAS-1YR=NVIDIA GRID Software Subscription - VDI Apps 1CCU - 3 YearNV-GRID-VAS-3YR=NVIDIA GRID Software Subscription - VDI Apps 1CCU - 3 YearNV-GRID-VAS-4YR=NVIDIA GRID Software Subscription - VDI Apps 1CCU - 3 YearNV-GRID-VAS-4YR=NVIDIA GRID Software Subscription - VDI Apps 1CCU - 4 YearNV-GRID-VAS-5YR=NVIDIA GRID Software Subscription - VDI Apps 1CCU - 5 YearNV-GRID-VAS-5YR=NVIDIA GRID Software Subscription - VDI Apps 1CCU - 5 YearNV-GRID-VAS-5YR=NVIDIA GRID Software Subscription - VDI Apps 1CCU - 5 YearNV-GRID-EDS-1YR=EDU - NVIDIA Quadro vDWS SW Subscription - 1CCU - 1 Year	NV-GRID-VAP-5YR=	NVIDIA GRID Production SUMS - VDI Apps 1CCU - 5 Year
NV-GRID-WKS-1YR=NVIDIA Quadro SW Subscription - vDWS 1CCU - 1 YearNV-GRID-WKS-3YR=NVIDIA Quadro SW Subscription - vDWS 1CCU - 3 YearNV-GRID-WKS-4YR=NVIDIA Quadro SW Subscription - vDWS 1CCU - 4 YearNV-GRID-WKS-5YR=NVIDIA Quadro SW Subscription - vDWS 1CCU - 5 YearNV-GRID-PCS-1YR=NVIDIA GRID Software Subscription - VDI PC 1CCU - 1 YearNV-GRID-PCS-3YR=NVIDIA GRID Software Subscription - VDI PC 1CCU - 3 YearNV-GRID-PCS-4YR=NVIDIA GRID Software Subscription - VDI PC 1CCU - 3 YearNV-GRID-PCS-4YR=NVIDIA GRID Software Subscription - VDI PC 1CCU - 5 YearNV-GRID-PCS-5YR=NVIDIA GRID Software Subscription - VDI PC 1CCU - 5 YearNV-GRID-VAS-1YR=NVIDIA GRID Software Subscription - VDI PC 1CCU - 1 YearNV-GRID-VAS-1YR=NVIDIA GRID Software Subscription - VDI Apps 1CCU - 1 YearNV-GRID-VAS-1YR=NVIDIA GRID Software Subscription - VDI Apps 1CCU - 3 YearNV-GRID-VAS-3YR=NVIDIA GRID Software Subscription - VDI Apps 1CCU - 3 YearNV-GRID-VAS-4YR=NVIDIA GRID Software Subscription - VDI Apps 1CCU - 3 YearNV-GRID-VAS-4YR=NVIDIA GRID Software Subscription - VDI Apps 1CCU - 4 YearNV-GRID-VAS-4YR=NVIDIA GRID Software Subscription - VDI Apps 1CCU - 5 YearNV-GRID-VAS-5YR=NVIDIA GRID Software Subscription - VDI Apps 1CCU - 5 YearNV-GRID-EDS-1YR=EDU - NVIDIA Quadro vDWS SW Subscription - 1CCU - 1 Year	NV-GRID-PCP-5YR=	NVIDIA GRID Production SUMS - VDI PC 1CCU - 5 Year
NV-GRID-WKS-3YR=NVIDIA Quadro SW Subscription - vDWS 1CCU - 3 YearNV-GRID-WKS-4YR=NVIDIA Quadro SW Subscription - vDWS 1CCU - 4 YearNV-GRID-WKS-5YR=NVIDIA Quadro SW Subscription - vDWS 1CCU - 5 YearNV-GRID-PCS-1YR=NVIDIA GRID Software Subscription - VDI PC 1CCU - 1 YearNV-GRID-PCS-3YR=NVIDIA GRID Software Subscription - VDI PC 1CCU - 3 YearNV-GRID-PCS-4YR=NVIDIA GRID Software Subscription - VDI PC 1CCU - 4 YearNV-GRID-PCS-4YR=NVIDIA GRID Software Subscription - VDI PC 1CCU - 5 YearNV-GRID-PCS-5YR=NVIDIA GRID Software Subscription - VDI PC 1CCU - 5 YearNV-GRID-VAS-1YR=NVIDIA GRID Software Subscription - VDI Apps 1CCU - 1 YearNV-GRID-VAS-1YR=NVIDIA GRID Software Subscription - VDI Apps 1CCU - 1 YearNV-GRID-VAS-1YR=NVIDIA GRID Software Subscription - VDI Apps 1CCU - 3 YearNV-GRID-VAS-3YR=NVIDIA GRID Software Subscription - VDI Apps 1CCU - 4 YearNV-GRID-VAS-4YR=NVIDIA GRID Software Subscription - VDI Apps 1CCU - 4 YearNV-GRID-VAS-4YR=NVIDIA GRID Software Subscription - VDI Apps 1CCU - 4 YearNV-GRID-VAS-4YR=NVIDIA GRID Software Subscription - VDI Apps 1CCU - 5 YearNV-GRID-VAS-5YR=NVIDIA GRID Software Subscription - VDI Apps 1CCU - 5 YearNV-GRID-EDS-1YR=EDU - NVIDIA Quadro vDWS SW Subscription - 1CCU - 1 Year	NV-GRID-EDP-5YR=	EDU - NVIDIA Quadro vDWS Production SUMS - 1CCU - 5 Year
NV-GRID-WKS-4YR=NVIDIA Quadro SW Subscription - vDWS 1CCU - 4 YearNV-GRID-WKS-5YR=NVIDIA Quadro SW Subscription - vDWS 1CCU - 5 YearNV-GRID-PCS-1YR=NVIDIA GRID Software Subscription - VDI PC 1CCU - 1 YearNV-GRID-PCS-3YR=NVIDIA GRID Software Subscription - VDI PC 1CCU - 3 YearNV-GRID-PCS-4YR=NVIDIA GRID Software Subscription - VDI PC 1CCU - 4 YearNV-GRID-PCS-5YR=NVIDIA GRID Software Subscription - VDI PC 1CCU - 5 YearNV-GRID-PCS-5YR=NVIDIA GRID Software Subscription - VDI PC 1CCU - 5 YearNV-GRID-VAS-1YR=NVIDIA GRID Software Subscription - VDI Apps 1CCU - 1 YearNV-GRID-VAS-3YR=NVIDIA GRID Software Subscription - VDI Apps 1CCU - 3 YearNV-GRID-VAS-3YR=NVIDIA GRID Software Subscription - VDI Apps 1CCU - 1 YearNV-GRID-VAS-3YR=NVIDIA GRID Software Subscription - VDI Apps 1CCU - 3 YearNV-GRID-VAS-4YR=NVIDIA GRID Software Subscription - VDI Apps 1CCU - 3 YearNV-GRID-VAS-5YR=NVIDIA GRID Software Subscription - VDI Apps 1CCU - 5 YearNV-GRID-VAS-5YR=NVIDIA GRID Software Subscription - VDI Apps 1CCU - 5 YearNV-GRID-VAS-5YR=NVIDIA GRID Software Subscription - VDI Apps 1CCU - 5 YearNV-GRID-EDS-1YR=EDU - NVIDIA Quadro vDWS SW Subscription - 1CCU - 1 Year	NV-GRID-WKS-1YR=	NVIDIA Quadro SW Subscription - vDWS 1CCU - 1 Year
NV-GRID-WKS-5YR=NVIDIA Quadro SW Subscription - vDWS 1CCU - 5 YearNV-GRID-PCS-1YR=NVIDIA GRID Software Subscription - VDI PC 1CCU - 1 YearNV-GRID-PCS-3YR=NVIDIA GRID Software Subscription - VDI PC 1CCU - 3 YearNV-GRID-PCS-4YR=NVIDIA GRID Software Subscription - VDI PC 1CCU - 4 YearNV-GRID-PCS-5YR=NVIDIA GRID Software Subscription - VDI PC 1CCU - 5 YearNV-GRID-VAS-1YR=NVIDIA GRID Software Subscription - VDI PC 1CCU - 5 YearNV-GRID-VAS-1YR=NVIDIA GRID Software Subscription - VDI Apps 1CCU - 1 YearNV-GRID-VAS-3YR=NVIDIA GRID Software Subscription - VDI Apps 1CCU - 3 YearNV-GRID-VAS-3YR=NVIDIA GRID Software Subscription - VDI Apps 1CCU - 4 YearNV-GRID-VAS-3YR=NVIDIA GRID Software Subscription - VDI Apps 1CCU - 3 YearNV-GRID-VAS-3YR=NVIDIA GRID Software Subscription - VDI Apps 1CCU - 4 YearNV-GRID-VAS-5YR=NVIDIA GRID Software Subscription - VDI Apps 1CCU - 5 YearNV-GRID-VAS-5YR=NVIDIA GRID Software Subscription - VDI Apps 1CCU - 5 YearNV-GRID-VAS-5YR=NVIDIA GRID Software Subscription - VDI Apps 1CCU - 5 YearNV-GRID-VAS-5YR=NVIDIA GRID Software Subscription - VDI Apps 1CCU - 5 YearNV-GRID-EDS-1YR=EDU - NVIDIA Quadro vDWS SW Subscription - 1CCU - 1 Year	NV-GRID-WKS-3YR=	NVIDIA Quadro SW Subscription - vDWS 1CCU - 3 Year
NV-GRID-PCS-1YR=NVIDIA GRID Software Subscription - VDI PC 1CCU - 1 YearNV-GRID-PCS-3YR=NVIDIA GRID Software Subscription - VDI PC 1CCU - 3 YearNV-GRID-PCS-4YR=NVIDIA GRID Software Subscription - VDI PC 1CCU - 4 YearNV-GRID-PCS-5YR=NVIDIA GRID Software Subscription - VDI PC 1CCU - 5 YearNV-GRID-VAS-1YR=NVIDIA GRID Software Subscription - VDI Apps 1CCU - 1 YearNV-GRID-VAS-3YR=NVIDIA GRID Software Subscription - VDI Apps 1CCU - 3 YearNV-GRID-VAS-3YR=NVIDIA GRID Software Subscription - VDI Apps 1CCU - 3 YearNV-GRID-VAS-4YR=NVIDIA GRID Software Subscription - VDI Apps 1CCU - 4 YearNV-GRID-VAS-5YR=NVIDIA GRID Software Subscription - VDI Apps 1CCU - 5 YearNV-GRID-VAS-1YR=EDU - NVIDIA Quadro vDWS SW Subscription - 1CCU - 1 Year	NV-GRID-WKS-4YR=	NVIDIA Quadro SW Subscription - vDWS 1CCU - 4 Year
NV-GRID-PCS-3YR=NVIDIA GRID Software Subscription - VDI PC 1CCU - 3 YearNV-GRID-PCS-4YR=NVIDIA GRID Software Subscription - VDI PC 1CCU - 4 YearNV-GRID-PCS-5YR=NVIDIA GRID Software Subscription - VDI PC 1CCU - 5 YearNV-GRID-VAS-1YR=NVIDIA GRID Software Subscription - VDI Apps 1CCU - 1 YearNV-GRID-VAS-3YR=NVIDIA GRID Software Subscription - VDI Apps 1CCU - 3 YearNV-GRID-VAS-4YR=NVIDIA GRID Software Subscription - VDI Apps 1CCU - 4 YearNV-GRID-VAS-4YR=NVIDIA GRID Software Subscription - VDI Apps 1CCU - 4 YearNV-GRID-VAS-5YR=NVIDIA GRID Software Subscription - VDI Apps 1CCU - 5 YearNV-GRID-EDS-1YR=EDU - NVIDIA Quadro vDWS SW Subscription - 1CCU - 1 Year	NV-GRID-WKS-5YR=	NVIDIA Quadro SW Subscription - vDWS 1CCU - 5 Year
NV-GRID-PCS-4YR=NVIDIA GRID Software Subscription - VDI PC 1CCU - 4 YearNV-GRID-PCS-5YR=NVIDIA GRID Software Subscription - VDI PC 1CCU - 5 YearNV-GRID-VAS-1YR=NVIDIA GRID Software Subscription - VDI Apps 1CCU - 1 YearNV-GRID-VAS-3YR=NVIDIA GRID Software Subscription - VDI Apps 1CCU - 3 YearNV-GRID-VAS-4YR=NVIDIA GRID Software Subscription - VDI Apps 1CCU - 4 YearNV-GRID-VAS-5YR=NVIDIA GRID Software Subscription - VDI Apps 1CCU - 4 YearNV-GRID-VAS-5YR=NVIDIA GRID Software Subscription - VDI Apps 1CCU - 5 YearNV-GRID-VAS-5YR=NVIDIA GRID Software Subscription - VDI Apps 1CCU - 5 YearNV-GRID-EDS-1YR=EDU - NVIDIA Quadro vDWS SW Subscription - 1CCU - 1 Year	NV-GRID-PCS-1YR=	NVIDIA GRID Software Subscription - VDI PC 1CCU - 1 Year
NV-GRID-PCS-5YR=NVIDIA GRID Software Subscription - VDI PC 1CCU - 5 YearNV-GRID-VAS-1YR=NVIDIA GRID Software Subscription - VDI Apps 1CCU - 1 YearNV-GRID-VAS-3YR=NVIDIA GRID Software Subscription - VDI Apps 1CCU - 3 YearNV-GRID-VAS-4YR=NVIDIA GRID Software Subscription - VDI Apps 1CCU - 4 YearNV-GRID-VAS-5YR=NVIDIA GRID Software Subscription - VDI Apps 1CCU - 5 YearNV-GRID-VAS-5YR=NVIDIA GRID Software Subscription - VDI Apps 1CCU - 5 YearNV-GRID-EDS-1YR=EDU - NVIDIA Quadro vDWS SW Subscription - 1CCU - 1 Year	NV-GRID-PCS-3YR=	NVIDIA GRID Software Subscription - VDI PC 1CCU - 3 Year
NV-GRID-VAS-1YR=NVIDIA GRID Software Subscription - VDI Apps 1CCU - 1 YearNV-GRID-VAS-3YR=NVIDIA GRID Software Subscription - VDI Apps 1CCU - 3 YearNV-GRID-VAS-4YR=NVIDIA GRID Software Subscription - VDI Apps 1CCU - 4 YearNV-GRID-VAS-5YR=NVIDIA GRID Software Subscription - VDI Apps 1CCU - 5 YearNV-GRID-EDS-1YR=EDU - NVIDIA Quadro vDWS SW Subscription - 1CCU - 1 Year	NV-GRID-PCS-4YR=	NVIDIA GRID Software Subscription - VDI PC 1CCU - 4 Year
NV-GRID-VAS-3YR=NVIDIA GRID Software Subscription - VDI Apps 1CCU - 3 YearNV-GRID-VAS-4YR=NVIDIA GRID Software Subscription - VDI Apps 1CCU - 4 YearNV-GRID-VAS-5YR=NVIDIA GRID Software Subscription - VDI Apps 1CCU - 5 YearNV-GRID-EDS-1YR=EDU - NVIDIA Quadro vDWS SW Subscription - 1CCU - 1 Year	NV-GRID-PCS-5YR=	NVIDIA GRID Software Subscription - VDI PC 1CCU - 5 Year
NV-GRID-VAS-4YR=       NVIDIA GRID Software Subscription - VDI Apps 1CCU - 4 Year         NV-GRID-VAS-5YR=       NVIDIA GRID Software Subscription - VDI Apps 1CCU - 5 Year         NV-GRID-EDS-1YR=       EDU - NVIDIA Quadro vDWS SW Subscription - 1CCU - 1 Year	NV-GRID-VAS-1YR=	NVIDIA GRID Software Subscription - VDI Apps 1CCU - 1 Year
NV-GRID-VAS-5YR=       NVIDIA GRID Software Subscription - VDI Apps 1CCU - 5 Year         NV-GRID-EDS-1YR=       EDU - NVIDIA Quadro vDWS SW Subscription - 1CCU - 1 Year	NV-GRID-VAS-3YR=	NVIDIA GRID Software Subscription - VDI Apps 1CCU - 3 Year
NV-GRID-EDS-1YR= EDU - NVIDIA Quadro vDWS SW Subscription - 1CCU - 1 Year	NV-GRID-VAS-4YR=	NVIDIA GRID Software Subscription - VDI Apps 1CCU - 4 Year
'	NV-GRID-VAS-5YR=	NVIDIA GRID Software Subscription - VDI Apps 1CCU - 5 Year
NV-GRID-EDS-3YR= EDU - NVIDIA Quadro vDWS SW Subscription - 1CCU - 3 Year	NV-GRID-EDS-1YR=	EDU - NVIDIA Quadro vDWS SW Subscription - 1CCU - 1 Year
	NV-GRID-EDS-3YR=	EDU - NVIDIA Quadro vDWS SW Subscription - 1CCU - 3 Year

Product ID (PID)	PID Description
NV-GRID-EDS-4YR=	EDU - NVIDIA Quadro vDWS SW Subscription - 1CCU - 4 Year
NV-GRID-EDS-5YR=	EDU - NVIDIA Quadro vDWS SW Subscription - 1CCU - 5 Year
NV-GRDVA-1-4S=	GRID Perpetual Lic - NVIDIA VDI APPs 1CCU; 4Yr SUMS Reqd
NV-GRDPC-1-4S=	GRID Perpetual Lic - NVIDIA VDI PC 1CCU; 4Yr SUMS Reqd
NV-GRDWK-1-4S=	Quadro Perpetual Lic - NVIDIA vDWS 1CCU; 4Yr SUMS Req
NV-GRD-EDP-4S=	EDU - Quadro Perpetual Lic - NVIDIA vDWS 1CCU; 4Yr SUMS Reqd
NV-GRID-VAP-4YR=	NVIDIA GRID Production SUMS - VDI Apps 1CCU - 4 Year
NV-GRID-PCP-4YR=	NVIDIA GRID Production SUMS - VDI PC 1CCU - 4 Year
NV-GRID-WKP-4YR=	NVIDIA Quadro Production SUMS - vDWS 1CCU - 4 Year
NV-GRID-EDP-4YR=	EDU - NVIDIA Quadro vDWS Production SUMS - 1CCU - 4 Year
NV-GRID-VAP-R-4Y=	Renew NVIDIA GRID vApps SUMS 1CCU 4 Year
NV-GRID-PCP-R-4Y=	Renew NVIDIA GRID vPC SUMS 1CCU 4 Year
NV-QUAD-WKP-R-4Y=	Renew NVIDIA Quadro vDWS SUMS 1CCU 4 Year
NV-QUAD-WKPE-R-4Y=	Renew NVIDIA Quadro vDWS SUMS 1CCU EDU 4 Year
NV-QUAD-WKS-R-1Y=	Renew NVIDIA Quadro vDWS Subscr 1CCU 1 Year
NV-QUAD-WKS-R-3Y=	Renew NVIDIA Quadro vDWS Subscr 1CCU 3 Year
NV-QUAD-WKS-R-4Y=	Renew NVIDIA Quadro vDWS Subscr 1CCU 4 Year
NV-QUAD-WKS-R-5Y=	Renew NVIDIA Quadro vDWS Subscr 1CCU 5 Year
NV-QUAD-WKSE-R-1Y=	Renew NVIDIA Quadro vDWS Subscr 1CCU EDU 1 Year
NV-QUAD-WKSE-R-3Y=	Renew NVIDIA Quadro vDWS Subscr 1CCU EDU 3 Year
NV-QUAD-WKSE-R-4Y=	Renew NVIDIA Quadro vDWS Subscr 1CCU EDU 4 Year
NV-GRID-VAS-R-1Y=	Renew NVIDIA GRID vApps Subscr 1CCU 1 Year
NV-GRID-VAS-R-3Y=	Renew NVIDIA GRID vApps Subscr 1CCU 3 Year
NV-GRID-VAS-R-4Y=	Renew NVIDIA GRID vApps Subscr 1CCU 4 Year
NV-GRID-VAS-R-5Y=	Renew NVIDIA GRID vApps Subscr 1CCU 5 Year
NV-GRID-PCS-R-1Y=	Renew NVIDIA GRID vPC Subscr 1CCU 1 Year
NV-GRID-PCS-R-3Y=	Renew NVIDIA GRID vPC Subscr 1CCU 3 Year
NV-GRID-PCS-R-4Y=	Renew NVIDIA GRID vPC Subscr 1CCU 4 Year
NV-GRID-PCS-R-5Y=	Renew NVIDIA GRID vPC Subscr 1CCU 5 Year

Table 35	Spare Parts	(continued)
----------	-------------	-------------

Product ID (PID)	PID Description
NV-QUAD-WKP-R-1Y=	Renew NVIDIA Quadro vDWS SUMS 1CCU 1 Year
NV-QUAD-WKP-R-3Y=	Renew NVIDIA Quadro vDWS SUMS 1CCU 3 Year
NV-QUAD-WKP-R-5Y=	Renew NVIDIA Quadro vDWS SUMS 1CCU 5 Year
NV-QUAD-WKPE-R-1Y=	Renew NVIDIA Quadro vDWS SUMS 1CCU EDU 1 Year
NV-QUAD-WKPE-R-3Y=	Renew NVIDIA Quadro vDWS SUMS 1CCU EDU 3 Year
NV-QUAD-WKPE-R-5Y=	Renew NVIDIA Quadro vDWS SUMS 1CCU EDU 5 Year
NV-GRID-VAP-R-1Y=	Renew NVIDIA GRID vApps SUMS 1CCU 1 Year
NV-GRID-VAP-R-3Y=	Renew NVIDIA GRID vApps SUMS 1CCU 3 Year
NV-GRID-VAP-R-5Y=	Renew NVIDIA GRID vApps SUMS 1CCU 5 Year
NV-GRID-PCP-R-1Y=	Renew NVIDIA GRID vPC SUMS 1CCU 1 Year
NV-GRID-PCP-R-3Y=	Renew NVIDIA GRID vPC SUMS 1CCU 3 Year
NV-GRID-PCP-R-5Y=	Renew NVIDIA GRID vPC SUMS 1CCU 5 Year
NV-GRD-VA2WKP-5S=	Upgrade NVIDIA VDI APPs to Quadro vDWS 1CCU; 5Yr SUMS Reqd
NV-GRD-VA2PCP-5S=	Upgrade NVIDIA VDI APPs to vPC 1CCU; 5Yr SUMS Reqd
NV-GRD-VA2WKPE-5S=	Upgrade NVIDIA VDI to Quadro vDWS 1CCU; 5Yr SUMS Reqd
NV-GRD-PC2WKP-5S=	Upgrade NVIDIA vPC to Quadro vDWS 1CCU; 5Yr SUMS Reqd
NV-GRD-PC2WKPE-5S=	Upgrade NVIDIA vPC to Quadro vDWS 1CCU; 5Yr SUMS Reqd

Notes:

1. The maximum number of UCS-CPU-I8351N CPUs is one

2. The maximum number of UCS-CPU-I6314U CPUs is one

3. This part is included with the purchase of option or spare CPU or CPU processor kits.

Please refer to "Cisco UCS C220 M6 Server Installation and Service Guide" for installation procedures. See this link:

https://www.cisco.com/content/en/us/td/docs/unified\_computing/ucs/c/hw/c220m6/install/ c220m6.html

# **UPGRADING or REPLACING CPUs**

NOTE: Before servicing any CPU, do the following:

- Decommission and power off the server.
- Slide the C220 M6 SFF server out from the rack.
- Remove the top cover.

To replace an existing CPU, follow these steps:

- (1) Have the following tools and materials available for the procedure:
  - T-30 Torx driver—Supplied with replacement CPU.
  - #1 flat-head screwdriver—Supplied with replacement CPU.
  - CPU assembly tool—Supplied with replacement CPU. Can be ordered separately as Cisco PID UCS-CPUAT=.
  - Heatsink cleaning kit—Supplied with replacement CPU. Can be ordered separately as Cisco PID UCSX-HSCK=.
  - Thermal interface material (TIM)—Syringe supplied with replacement CPU. Can be ordered separately as Cisco PID UCS-CPU-TIM=.
- (2) Order the appropriate replacement CPU from Table 4 on page 18

Carefully remove and replace the CPU and heatsink in accordance with the instructions found in "Cisco UCS C220 M6 Server Installation and Service Guide," found at: https://www.cisco.com/content/en/us/td/docs/unified\_computing/ucs/c/hw/c220m6/install/ c220m6.html

To add a new CPU, follow these steps:

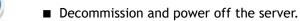
- (1) Have the following tools and materials available for the procedure:
  - T-30 Torx driver—Supplied with new CPU.
  - #1 flat-head screwdriver—Supplied with new CPU
  - CPU assembly tool—Supplied with new CPU.Can be ordered separately as Cisco PID UCS-CPUAT=
  - Thermal interface material (TIM)—Syringe supplied with replacement CPU.Can be ordered separately as Cisco PID UCS-CPU-TIM=
- (2) Order the appropriate new CPU from Table 4 on page 18
- (3) Order one heat sink for each new CPU. Order PID UCSC-HSLP-M6=.

Carefully install the CPU and heatsink in accordance with the instructions found in "Cisco UCS C220 M6 Server Installation and Service Guide," found at:

https://www.cisco.com/content/en/us/td/docs/unified\_computing/ucs/c/hw/c220m6/install/ c220m6.html

## **UPGRADING or REPLACING MEMORY**

NOTE: Before servicing any DIMM or PMEM, do the following:



- Remove the top cover from the server
- Slide the server out the front of the chassis.

To add or replace DIMMs or PMEMs, follow these steps:

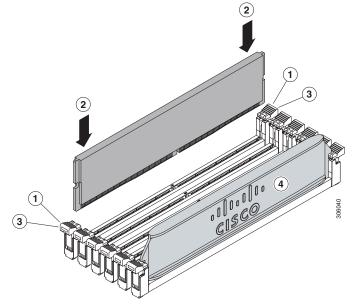
Step 1 Open both DIMM connector latches.

- Step 2 Press evenly on both ends of the DIMM until it clicks into place in its slot
- Note: Ensure that the notch in the DIMM aligns with the slot. If the notch is misaligned, it is possible to damage the DIMM, the slot, or both.

Step 3 Press the DIMM connector latches inward slightly to seat them fully.

Step 4 Populate all slots with a DIMM or DIMM blank. A slot cannot be empty.





For additional details on replacing or upgrading DIMMs and PMEMs, see "Cisco UCS C220 M6 Server Installation and Service Guide," found at this link:

https://www.cisco.com/content/en/us/td/docs/unified\_computing/ucs/c/hw/c220m6/install/ c220m6.html

# **TECHNICAL SPECIFICATIONS**

## **Dimensions and Weight**

#### Table 36 UCS C220 M6 Dimensions and Weight

Parameter	Value
Height	1.70 in. (4.3 cm)
Width (including slam latches)	16.9 in.(42.9 cm)
Depth	30 in. (76.2 cm)
Front Clearance	3 in. (76 mm)
Side Clearance	1 in. (25 mm)
Rear Clearance	6 in. (152 mm)
Weight	·
Weight with following options and no rail kit: 1 HDD, 1 CPU, 1 DIMM, and 1 1600 W power supply	22.32 lbs (10.1 kg)
Weight with following options and including rail kit: 1 HDD, 1 CPU, 1 DIMM, and 1 1600 W power supply	32.38 lbs (14.7 kg)
Weight with following options and no rail kit: 10 HDDs, 2 CPUs, 32 DIMMs, and 2 1600 W power supplies	32.38 lbs (14.7 kg)
Weight with following options and including rail kit: 10 HDDs, 2 CPUs, 32 DIMMs, and 2 1600 W power supplies	42.43 lbs (19.3 kg)

### **Power Specifications**

The server is available with the following types of power supplies:

- 1050 W (AC) power supply (see Table 37).
- 1050 W V2 (DC) power supply (see Table 38)
- 1600 W (AC) power supply (see Table 39)
- 2300 W (AC) power supply (see Table 40)

#### Table 37 UCS C220 M6 SFF Power Specifications (1050 W AC power supply)

Parameter		Specification		
Input Connector		IEC320 C14		
Input Voltage Range (V rms)		100	) to 240	
Maximum Allowable Input Voltage Range (V rms)		90	to 264	
Frequency Range (Hz)		50	) to 60	
Maximum Allowable Frequency Range (Hz)		47	' to 63	
Maximum Rated Output (W) <sup>1</sup>		800 1050		1050
Maximum Rated Standby Output (W)		36		
Nominal Input Voltage (V rms)	100	120	208	230
Nominal Input Current (A rms)	9.2	7.6	5.8	5.2
Maximum Input at Nominal Input Voltage (W)	889	889	1167	1154
Maximum Input at Nominal Input Voltage (VA)	916	916	1203	1190
Minimum Rated Efficiency (%) <sup>2</sup>	90	90	90	91
Minimum Rated Power Factor <sup>2</sup>	0.97	0.97	0.97	0.97
Maximum Inrush Current (A peak)			15	
Maximum Inrush Current (ms)		0.2		
Minimum Ride-Through Time (ms) <sup>3</sup>			12	

Notes:

1. Maximum rated output is limited to 800W when operating at low-line input voltage (100-127V)

2. This is the minimum rating required to achieve 80 PLUS Platinum certification, see test reports published at http://www.80plus.org/ for certified values

3. Time output voltage remains within regulation limits at 100% load, during input voltage dropout

Parameter	Specification
Input Connector	Molex 42820
Input Voltage Range (V rms)	-48
Maximum Allowable Input Voltage Range (V rms)	-40 to -72
Frequency Range (Hz)	NA
Maximum Allowable Frequency Range (Hz)	NA
Maximum Rated Output (W)	1050
Maximum Rated Standby Output (W)	36
Nominal Input Voltage (V rms)	-48
Nominal Input Current (A rms)	24
Maximum Input at Nominal Input Voltage (W)	1154
Maximum Input at Nominal Input Voltage (VA)	1154
Minimum Rated Efficiency (%) <sup>1</sup>	91
Minimum Rated Power Factor <sup>1</sup>	NA
Maximum Inrush Current (A peak)	15
Maximum Inrush Current (ms)	0.2
Minimum Ride-Through Time (ms) <sup>2</sup>	5

Table 38 UCS C220 M6 SFF Power Specifications (1050 W V2 DC power supply)

Notes:

1. This is the minimum rating required to achieve 80 PLUS Platinum certification, see test reports published at http://www.80plus.org/ for certified values

2. Time output voltage remains within regulation limits at 100% load, during input voltage dropout

Parameter Specification				
Input Connector		IEC320 C14		
Input Voltage Range (V rms)		200	) to 240	
Maximum Allowable Input Voltage Range (V rms)		180	) to 264	
Frequency Range (Hz)		50	) to 60	
Maximum Allowable Frequency Range (Hz)		47	7 to 63	
Maximum Rated Output (W) <sup>1</sup>	1600			
Maximum Rated Standby Output (W)	36			
Nominal Input Voltage (V rms)	100	120	208	230
Nominal Input Current (A rms)	NA	NA	8.8	7.9
Maximum Input at Nominal Input Voltage (W)	NA	NA	1778	1758
Maximum Input at Nominal Input Voltage (VA)	NA	NA	1833	1813
Minimum Rated Efficiency (%) <sup>2</sup>	NA	NA	90	91
Minimum Rated Power Factor <sup>2</sup>	NA	NA	0.97	0.97
Maximum Inrush Current (A peak)	30			
Maximum Inrush Current (ms)	0.2			
Minimum Ride-Through Time (ms) <sup>3</sup>		12		

Table 39 UCS C220 M6 1600 W (AC) Power Supply Specifications

Notes:

1. Maximum rated output is limited to 800W when operating at low-line input voltage (100-127V)

2. This is the minimum rating required to achieve 80 PLUS Platinum certification, see test reports published at <a href="http://www.80plus.org/">http://www.80plus.org/</a> for certified values

3. Time output voltage remains within regulation limits at 100% load, during input voltage dropout

Parameter	Specification			
Input Connector		IEC320 C20		
Input Voltage Range (Vrms)		100	) to 240	
Maximum Allowable Input Voltage Range (Vrms)		90	to 264	
Frequency Range (Hz)		50	) to 60	
Maximum Allowable Frequency Range (Hz)		47	' to 63	
Maximum Rated Output (W) <sup>1</sup>	2300			
Maximum Rated Standby Output (W)	36			
Nominal Input Voltage (Vrms)	100	120	208	230
Nominal Input Current (Arms)	13	11	12	10.8
Maximum Input at Nominal Input Voltage (W)	1338	1330	2490	2480
Maximum Input at Nominal Input Voltage (VA)	1351	1343	2515	2505
Minimum Rated Efficiency (%) <sup>2</sup>	92	92	93	93
Minimum Rated Power Factor <sup>2</sup>	0.99	0.99	0.97	0.97
Maximum Inrush Current (A peak)			30	
Maximum Inrush Current (ms)	0.2			
Minimum Ride-Through Time (ms) <sup>3</sup>			12	

Table 40 UCS C220 M6 2300 W (AC) Power Supply Specifications

Notes:

1. Maximum rated output is limited to 1200W when operating at low-line input voltage (100-127V)

2. This is the minimum rating required to achieve 80 PLUS Titanium certification, see test reports published at <a href="http://www.80plus.org/">http://www.80plus.org/</a> for certified values

3. Time output voltage remains within regulation limits at 100% load, during input voltage dropout

For configuration-specific power specifications, use the Cisco UCS Power Calculator at this URL:

#### http://ucspowercalc.cisco.com

## **Environmental Specifications**

The environmental specifications for the C220 M6 server are listed in Table 41.

Table 41 UCS C220 M6 SFF Environmental Specifications

Parameter	Minimum
Operating Temperature	10°C to 35°C (50°F to 95°F) with no direct sunlight
	Maximum allowable operating temperature derated
	1°C/300 m (1°F/547 ft) above 950 m (3117 ft)
Extended Operating Temperature	5°C to 40°C (41°F to 104°F) with no direct sunlight
	Maximum allowable operating temperature derated
	1°C/175 m (1°F/319 ft) above 950 m (3117 ft)
	5°C to 45°C (41°F to 113°F) with no direct sunlight
	Maximum allowable operating temperature derated
	1°C/125 m (1°F/228 ft) above 950 m (3117 ft)
	System performance may be impacted when operating in the
	extended operating temperature range.
	Operation above 40C is limited to less than 1% of annual
	operating hours.
	Hardware configuration limits apply to extended
	operating temperature range.
Non-Operating Temperature	-40°C to 65°C (-40°F to 149°F)
	Maximum rate of change (operating and non-operating)
	20°C/hr (36°F/hr)
Operating Relative Humidity	8% to 90% and 24°C (75°F) maximum dew-point temperature,
	non-condensing environment
Non-Operating Relative Humidity	5% to 95% and 33°C (91°F) maximum dew-point temperature,
	non-condensing environment
Operating Altitude	0 m to 3050 m {10,000 ft}
Non-Operating Relative Humidity	5% to 95% and 33oC (91oF) maximum dew-point temperature, non-condensing environment
Sound Power level, Measure A-weighted per ISO7779 LWAd (Bels) Operation at 73°F (23°C)	5.8
Sound Pressure level, Measure A-weighted per ISO7779 LpAm (dBA) Operation at 73°F (23°C)	43

### **Extended Operating Temperature Hardware Configuration Limits**

Platform <sup>1</sup>	ASHRAE A3 (5°C to 40°C) <sup>2</sup>	ASHRAE A4 (5°C to 45°C) <sup>3</sup>
Processors:	155W+	155W+ and 105W+ (4 or 6 Cores)
Memory:	LRDIMMs	LRDIMMs
Storage:	M.2 SATA SSDs	M.2 SATA SSDs
	NVMe SSDs	NVMe SSDs
Peripherals:	PCIe NVMe SSDs	MRAID
	GPUs	PCIe NVMe SSDs
		GPUs
		mLOMs
		VICs
		NICs
		HBAs

Table 42 Cisco UCS C220 M6 Extended Operating Temperature Hardware Configuration Limits

Notes:

- 1. Two PSUs are required and PSU failure is not supported
- 2. Non-Cisco UCS qualified peripherals and/or peripherals that consume more than 25W are not supported
- 3. High power or maximum power fan control policy must be applied

## **Compliance Requirements**

The regulatory compliance requirements for C-Series servers are listed in Table 43.

Table 43	UCS C-Series Regulatory Compliance Requirements

Parameter	Description
Regulatory Compliance	Products should comply with CE Markings per directives 2014/30/EU and 2014/35/EU
Safety	UL 60950-1 Second Edition CAN/CSA-C22.2 No. 60950-1 Second Edition EN 60950-1 Second Edition IEC 60950-1 Second Edition AS/NZS 60950-1 GB4943 2001
EMC - Emissions	47CFR Part 15 (CFR 47) Class A AS/NZS CISPR32 Class A CISPR32 Class A EN55032 Class A ICES003 Class A VCCI Class A EN61000-3-2 EN61000-3-3 KN32 Class A CNS13438 Class A
EMC - Immunity	EN55024 CISPR24 EN300386 KN35



Americas Headquarters Cisco Systems, Inc. San Jose, CA Asia Pacific Headquarters Cisco Systems (USA) Pte. Ltd. Singapore Europe Headquarters Cisco Systems International BV Amsterdam. The Netherlands

Cisco has more than 200 offices worldwide. Addresses, phone numbers, and fax numbers are listed on the Cisco Website at www.cisco.com/go/offices.

Cisco and the Cisco Logo are trademarks of Cisco Systems. Inc. and/or its affiliates in the U.S. and other countries. A listing of Cisco's trademarks can be found at www.cisco.com/go/trademarks. Third party trademarks mentioned are the property of their respective owners. The use of the word partner does not imply a partnership relationship between Cisco and any other company. (1005R)